





SFpark overview





Coin and card meters



SFMTA Municipal Transportation Agency



Making garages work better



Performing Arts Garage

Hourly

Midnight – 9am \$1.00/hr

9am – Noon \$2.00/hr

Noon-3pm \$4.00/hr

3pm-6pm \$1.00/hr

6pm – Midnight \$1.00/hr

Off-Peak Discounts Mon-Fri

Enter before 8:30am \$2 off

Exit after 6:30pm \$2 off

Must enter and exit on same calendar day

Must park for at least 3 hours



User interface and customer experience









Parking sensors





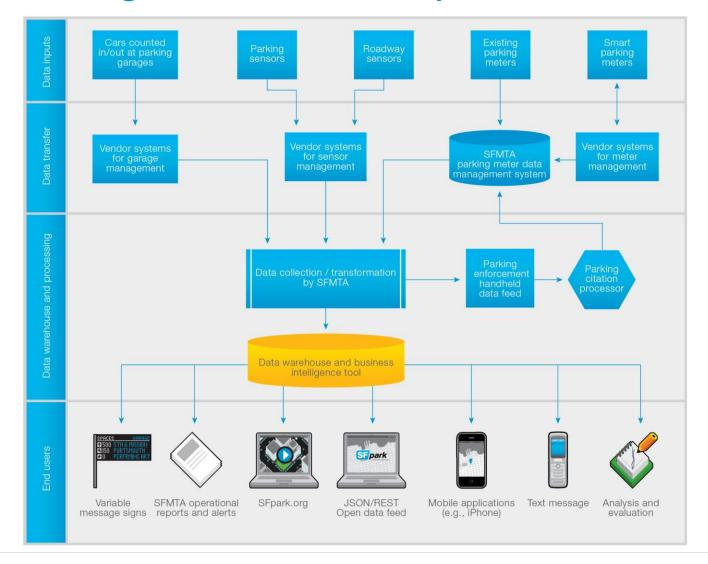
Better information







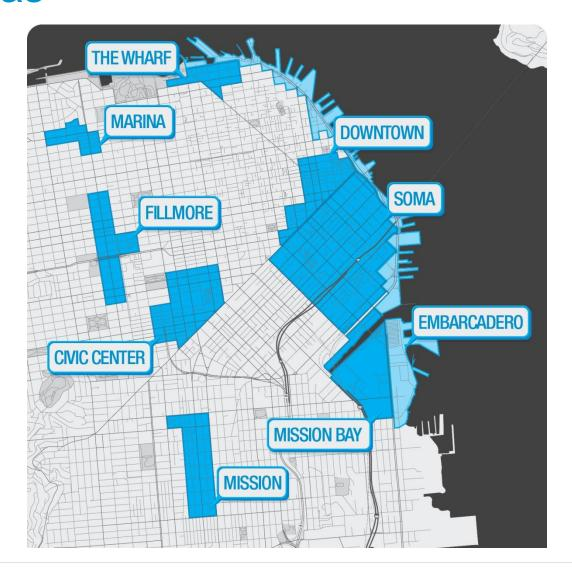
Data management and analytical tools



SFMTA Municipal Transportation Agency



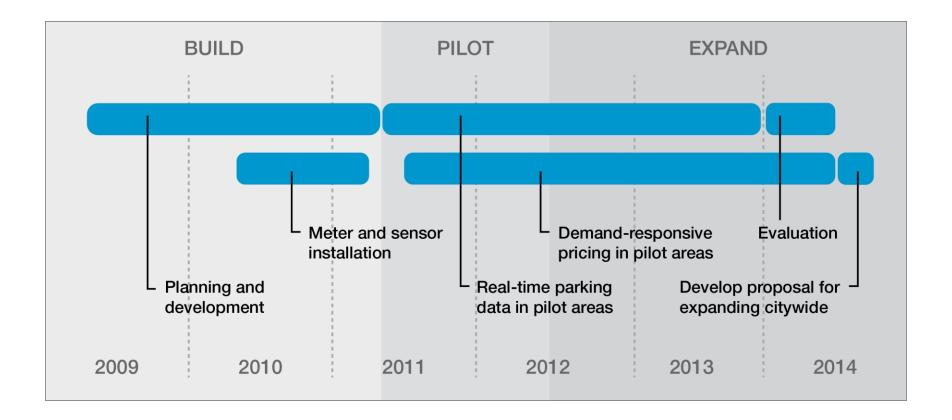
Pilot areas



SFMTA Municipal Transportation Agency



Schedule higlights





SFMTA Municipal Transportation Agency

OVERVIEW PRESENTATION / 10



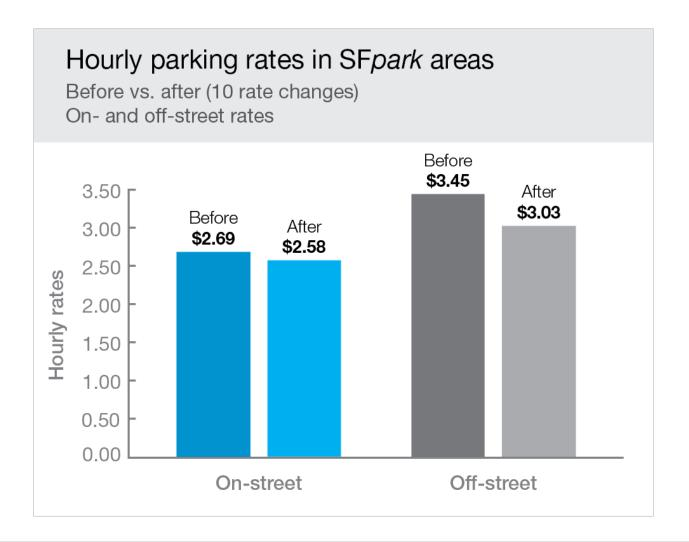
Sharing our experience







How did rates change?

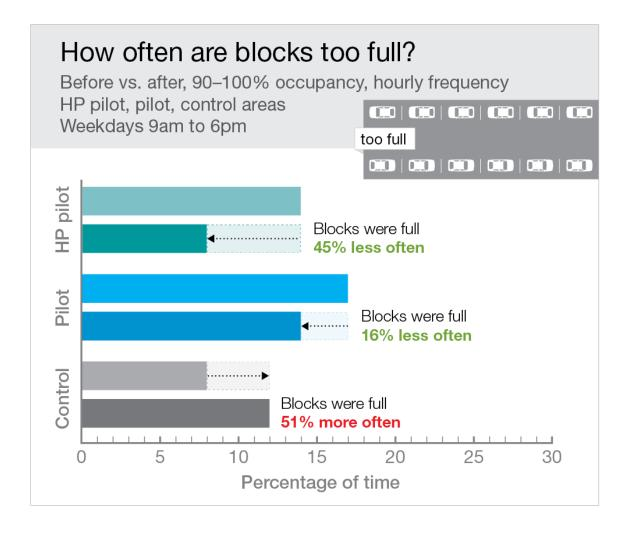


SFMTA Municipal Transportation Agency

OVERVIEW PRESENTATION / 12



Was it easier to park?

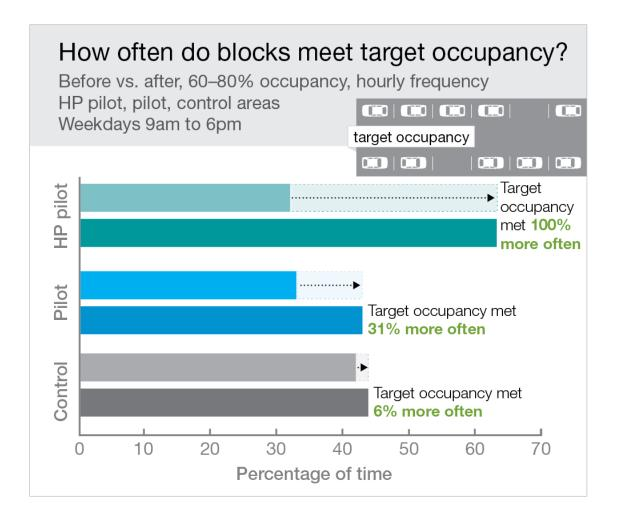


SFMTA Municipal Transportation Agency

OVERVIEW PRESENTATION / 13



Was it easier to park?



SFMTA Municipal Tra

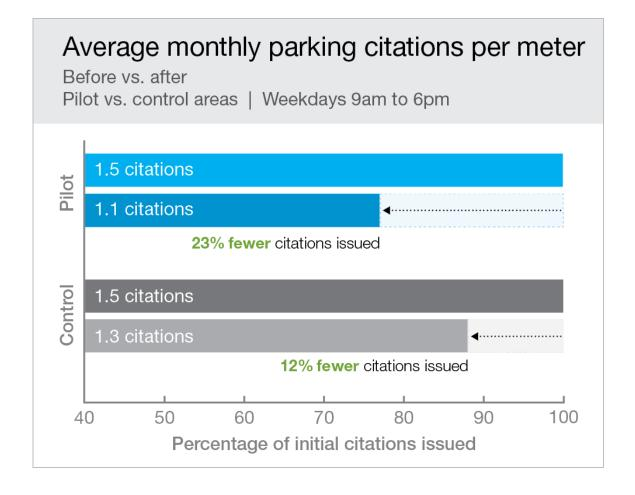


Secondary benefits we expected

- Easier to pay and avoid citations
- Less circling
- Less vehicle miles traveled
- Decreased greenhouse gas emissions
- Decreased double parking
- Improve Muni speed
- Supported economic vitality and safety



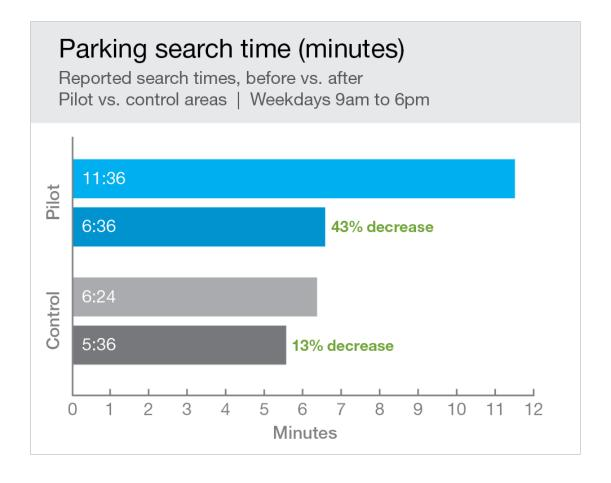
Easier to pay and avoid citations



Municipal Transportation Agency

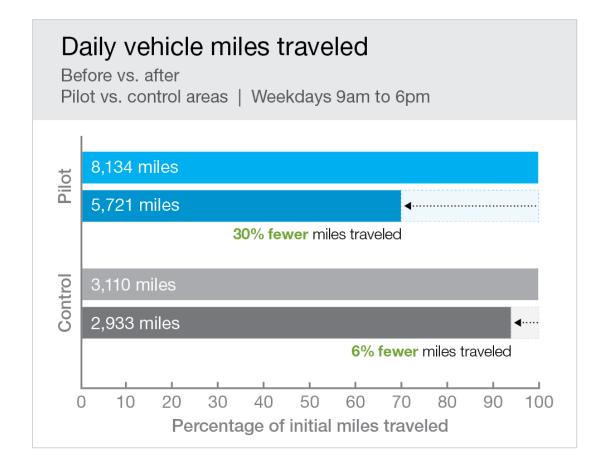


Easier to find a parking space



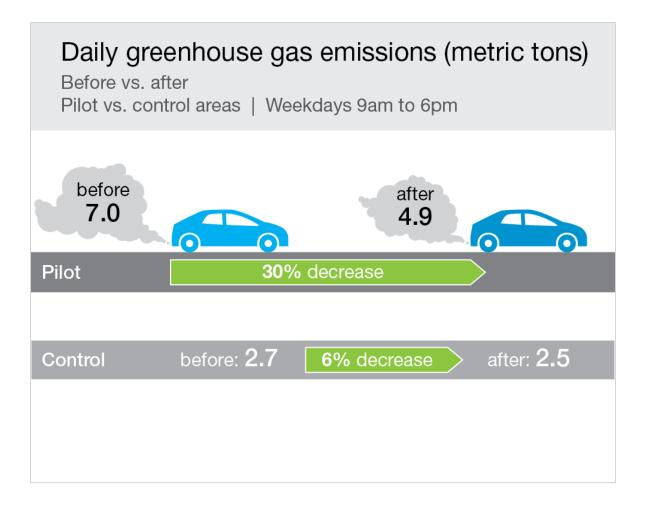


Decreased vehicle miles traveled



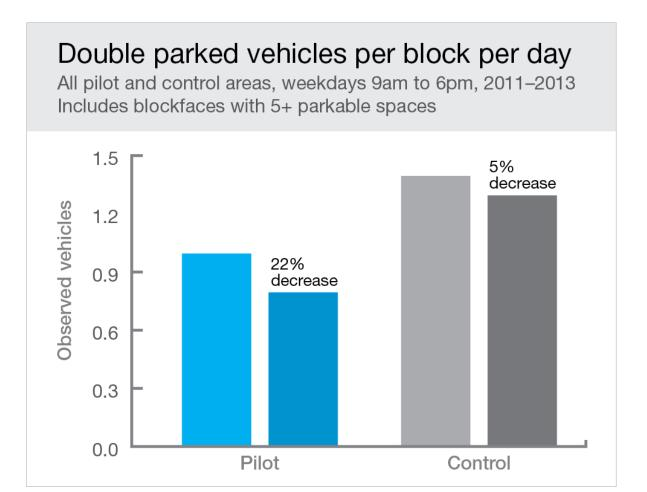


Decreased greenhouse gas emissions





Decreased double parking



SFMTA Municipal Transportation Agency



Improved Muni speed

Transit speed and double parking

Transit speed on corridors with increased vs. decreased double parking (DP)
Weekdays, 9am to 6pm
Before vs. After

| | Before | After | Net change | % change |
|----------------------------|--------|-------|---------------|---------------------|
| Corridors w/decrease in DP | 6.4 | 6.6 | 0.2 | 2 <mark>.3</mark> % |
| Corridors w/increase in DP | 7.1 | 6.7 | (0.4) | -5.4% |

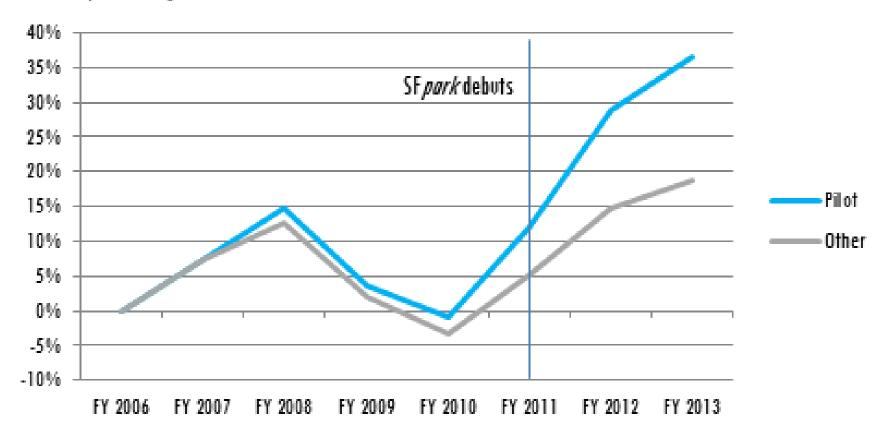
FMTA Municipal Transportation Agency OVERVIEW PRESENTATION / 21



Supported economic vitality and safety

Change in sales tax revenue, FY2006-2013

Food product, general retail and miscellaneous; chain stores excluded



MTA Municipal Transportation Agency

OVERVIEW PRESENTATION / 22

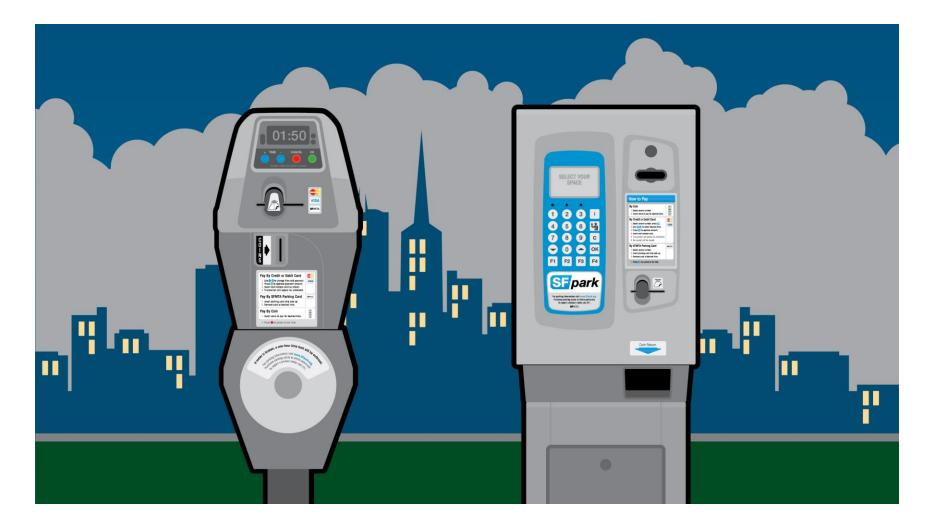


Next steps

- Disseminate overview, evaluation, and technical manual to other cities
- Develop proposal for expanding the SFpark approach to remaining SFMTA meters, lots, and garages



Thank you



OVERVIEW PRESENTATION / 24 SFMTA Municipal Transportation Agency