# BEFORE THE PUBLIC UTILITIES COMMISSION OF THE STATE OF CALIFORNIA

Order Instituting Rulemaking to Implement Senate Bill 1376 Requiring Transportation Network Companies to Provide Access for Persons with Disabilities, Including Wheelchair Users who need a Wheelchair Accessible Vehicle

R.19-02-012 (Filed February 21, 2019)

## PROPOSALS OF THE SAN FRANCISCO MUNICIPAL TRANSPORTATION AGENCY, SAN FRANCISCO COUNTY TRANSPORTATION AUTHORITY, AND SAN FRANCISCO MAYOR'S OFFICE ON DISABILITY ON TRACK 3 ISSUES

Jeffrey P. Tumlin Director of Transportation San Francisco Municipal Transportation Agency One South Van Ness Avenue, 7th Floor San Francisco, CA 94103 (415) 701-4720

Tilly Chang Executive Director San Francisco County Transportation Authority 1455 Market Street, 22nd Floor San Francisco, CA 94103 (415) 522-4800

Nicole Bohn Director Mayor's Office on Disability 1155 Market Street, 1st Floor San Francisco, CA 94103 (415) 554-6789

Date: June, 30, 2020

### I. INTRODUCTION

In accordance with the Amended Scoping Memo and Ruling issued on April 21, 2020, and the Assigned Commissioner's Scoping Memo and Ruling issued on May 7, 2019, the San Francisco Municipal Transportation Agency, San Francisco County Transportation Authority, and San Francisco Mayor's Office on Disability (collectively "San Francisco") submit proposals on Track 3 Issues related to the TNC Access for All Act ("Act"). In addition, the proposals are filed and served consistent with ALJ Chiv's email ruling served on May 18, 2020 granting an extension of time pursuant to Rule 11.6 of the Commission's Rules of Practice and Procedure.

The needs and expectations of wheelchair users are well established in the record in Tracks 1 and 2 of this proceeding. This record should continue to inform the Commission's consideration of questions posed in Track 3. Wheelchair users expect and are entitled to a comparable experience using TNC service as passengers who do not need a wheelchair accessible vehicle (WAV). The Act supports and reflects this expectation. On the simplest level, a comparable experience means that a WAV will be available when it is needed and that it will arrive within the same amount of time a non-WAV would arrive for both legs of a round trip.

The Commission can fulfill these expectations by focusing on the following:

- finalizing clear offset and exemption requirements to demonstrate presence and availability of a TNC's WAV service against the service provided to non-wheelchair users in that county. To do this, there must be an examination of how many trips are requested by wheelchair users and completed in each county, not just response times for completed trips;
- 2) providing flexible funding to access providers so that they can temporarily fill WAV service gaps while TNCs build their capacity; and
- 3) hiring an expert consultant in transportation accessibility planning and policy development to assist with program administration and evaluation, to reduce the burden on parties and facilitate a more cohesive approach to program implementation.

### II. DISCUSSION

- 1. Transportation Network Company (TNC) Offset Requirements
  - a. For TNCs demonstrating a full accounting of funds expended, pursuant to Public Utilities (Pub. Util.) Code § 5440.5(a)(1)(B)(II), should qualifying expenses be limited to the "incremental costs" of providing wheelchair accessible vehicle (WAV) service? What method should the Commission use to calculate "incremental costs"?"

First, we note that the purpose of the TNC Access for All Act was not to generate funds to shore up TNC profitability or to cover all TNC costs of providing service to WAV users. WAV users pay fares just as other users do. The Access Fund was created only to cover the costs of improving service. In order to offset amounts due as per trip fees in a geographic area and recover costs from the Access Fund, a TNC must document "amounts spent by the TNC during that quarter to improve WAV service." Thus, as established in D. 20-03-007, the Commission may only allow TNCs to offset incremental costs demonstrated to have improved wheelchair accessible vehicle service. The Access Fund cannot be used to cover or subsidize normal TNC operating costs that are not specifically and explicitly devoted to improving WAV service.

Further, we see no reason that the Commission should "calculate" incremental costs or develop a "formula" for calculating incremental costs. Rather, within the eligible expense categories included in Appendix A of D. 20-03-007, the Commission should require TNCs to certify that expenses documented on Appendix A reflect *actual incremental costs* to improve WAV service. To the extent any incremental WAV expenses are incurred through purchases, contracts, or staff costs that support improvement to WAV service in more than one county, the TNC should be required to identify the method for *allocating* those actual incremental costs among counties using generally accepted accounting principles and certify that the allocations are consistent with the identified methodology. Similarly, to the extent any incremental WAV expenses are incurred through purchases, contracts or staff costs that support improvement to WAV services as well as any other services, operations or functions, the TNC should be required to identify the method for *allocating* the applicable share that supports improved WAV service in the relevant county as distinct from those other services,

Public Utilities (Pub. Util.) Code § 5440.5(a)(1)(B)(ii) (Emphasis added).

<sup>&</sup>lt;sup>2</sup> Decision on Track 2 Issues: Offsets, Exemptions and Access Provider Disbursement, dated March 12, 2020 (D. 20-03-007), p.23.

operations or functions. The burden must be on the TNC to document how any such allocations are consistent with the intent of the Act.

In light of the many different kinds of expenses the Commission has determined to be potentially identified as "Eligible WAV expenses" and the many different business arrangements under which a TNC may incur such expenses, it is not practicable to establish a "formula" for calculating any of these allocations that could be applied to multiple TNCs.

In conclusion, the Commission's responsibility to the public and to WAV users is to ensure that public monies expended from the Access Fund are not used to improve the profitability of the TNC enterprise or any modifications and improvements to the service model that affect all users, but are instead used exclusively to improve the availability and delivery of TNC services to WAV users on a comparable basis to services delivered to non-WAV users. Given the Commission's decision not to require documentation to support offset requests, it seems likely that the Commission will need to audit TNC records in order to fulfill this responsibility. San Francisco urges the Commission to engage an expert consultant in transportation accessibility planning and policy development to assist with such audits as well as other critical aspects of administering the program.

b. In addition to the requirements adopted in D.20-03-007, what other measures, if any, should be considered for purposes of demonstrating "improved level of service," under Pub. Util. Code § 5440.5(a)(1)(B)(II)? For example, should an increase in the number of WAV trips offered or an expansion of the "zone of service" be considered?"

It is the intent of the Legislature that "wheelchair users who need WAVs have prompt access to TNC services." In addition to the response time standards the Commission already established in D. 20-03-007, it must also include a standard for the percentage of requested WAV trips that are *actually accepted and completed* (the measure defined as "% WAV Trips Completed" in the Template for TNC Offsets and Exemptions) in order to meaningfully assess "presence and availability" and thus "improved level of service." The current offset requirements in D. 20-03-007 do not evaluate the percentage of trips accepted, and only look at response times with respect to completed trips. <sup>4</sup> TNCs

<sup>&</sup>lt;sup>3</sup> Pub. Util. Code § 5440(j).

<sup>&</sup>lt;sup>4</sup> D. 20-03-007, p. 20.

should be required to demonstrate an improved level of service based on the percentage of requested trips completed according to the same quarterly schedule used to evaluate response times.

Only the combination of these two standards—Response Time and Percentage of Requested Trips Completed—can provide an adequate picture of the extent to which WAV service is available from the user perspective. San Francisco has always understood this to be the correct measure of service, but the first set of Offset Requests filed by TNCs in April 2020 highlighted a discrepancy in understanding between parties. The Commission should clarify how TNCs can effectively demonstrate they met both the standards for presence and availability, by showing how many trips they complete versus what is requested, and response times to the completed trips. For example, if a TNC reports that it provided 50% of WAV trips within the established Offset Response Time Standard (e.g. 25 minutes), the Commission must first examine what percentage of requested trips were fulfilled/performed. Did the TNC complete 50% of WAV trip requests? That is, if 100 trips were requested, the TNC completed at least 50 of them. Otherwise, the Commission risks allowing offsets and exemptions when a TNC is not reasonably meeting service demand if response times are **only** evaluated for completed trips. An example of this possible shortcoming could be that a TNC receives 100 trip requests in a quarter. The TNC only accepts two of the requests, but responds to those two wheelchair users within 25 minutes. While the TNC could report having met the Offset Time Standard of 50% for completed trips, only two wheelchair users even received a ride, while 98 did not. Therefore, only with evaluation of what percentage of trip requests were fulfilled can one can evaluate response times for the trips that were accepted. Both aspects of service must be considered together to determine if presence and availability is being met to provide an increased level of service. Thus, San Francisco recommends that an additional requirement be added to assess Percent of Requested Trips Completed as part of the offset requirements.

As for potential additional requirements, the other measures suggested do not appear to clearly demonstrate an improved level of service to wheelchair users. A measure such as "zone of service" is irrelevant since the Commission has selected each county in California as the geographic areas for analysis. A measure such as the "number of WAV trips offered" can tell you how successful a TNC's business is but will not meaningfully measure the level of service being provided.

### 2. Access Fund Disbursements

a. Should a minimum or maximum amount of funding be disbursed to an access provider in response to an application?"

The minimum or maximum funding amount should be set by the Local Access Fund Administrator (LAFA) or Statewide Access Fund Administrator (SAFA) and should be informed by the total funds available in each county and the types of programs and partnerships the LAFA or SAFA prioritizes based on the local community's needs.

b. Should the Commission prescribe what purposes moneys disbursed to access providers can be used for, such as maintenance and fuel costs, vehicle purchase costs, driver training, and time involved in providing wheelchair accessible trips?

Moneys disbursed to access providers are intended to fill the gaps left by TNCs. Therefore, qualifying expenses should be the same as those established for TNCs in D. 20-03-007 on Track 2 Issues. The Commission determined that a qualifying offset expense is: (1) a reasonable, legitimate cost that improves a TNC's WAV service, (2) incurred in the quarter for which a TNC requests an offset, and (3) on the list of eligible expenses attached as Appendix A.<sup>5</sup> The costs in Appendix A fall under the categories of "vehicle costs," "partnership costs," "marketplace costs," "operational costs," and "other." Access providers should be allowed to apply for and use Access funds that fall within these same categories.

c. Should the Commission directly grant funding to transportation carriers that it does not regulate (e.g., taxicab companies or entities that exclusively provide non-emergency medical transportation)?

Yes, the Commission should grant funding to transportation carriers that it does not regulate.

D. 20-03-007 considered that "SB 1376 recounts the definition of a TNC from the Passenger Charter-party Carriers' Act and separately defines an "access provider." Further, it found that "[h]ad the Legislature intended for all access providers to be TNCs, there would be no need for separate definitions." Therefore, it follows that the Legislature also did not intend for all access providers to fall under the umbrella of the Passenger Charter-party Carriers Act. Further, the record has clearly established that transportation carriers such as taxicab companies or entities that provide non-

<sup>&</sup>lt;sup>5</sup> D. 20-03-007, p. 24

<sup>&</sup>lt;sup>6</sup> *Ibid*.

<sup>&</sup>lt;sup>7</sup> *Id.*, p. 66.

<sup>&</sup>lt;sup>8</sup> Ibid.

emergency medical transportation already do and could continue to provide quality wheelchair accessible service in certain geographic areas. <sup>9</sup> It would be unduly restrictive for the Commission to restrict grant funding to transportation carriers that it does regulate.

# d. Should access providers that receive Access Fund funding be required to be available for chartering through TNC apps?

No, access providers that receive Access Fund funding should not be required to be available for chartering through an existing TNC's app, nor should they be required to develop their own TNC app for reservations and scheduling. In the former case, this may be too heavy of a burden on some access providers who do not have the capacity to integrate their reservation or scheduling with one or multiple existing TNC apps. Nor may potential high-quality access providers, such as taxis be interested in expending resources to expand the offerings on any TNC's app. In the latter case, other potential high-quality access providers, such as a small non-emergency medical transportation company eager to expand its accessible offerings, may find a requirement to build and manage a new app and corresponding software, an entirely new and unmanageable challenge for their business and too significant a barrier to entry.

If it is the Commission's intent to encourage the development of new "TNC apps" among access providers, it should be sure it is included as a qualifying purpose for moneys distributed by the Access Fund.

# e. How should applications from access providers be granted or denied (e.g., via Commission resolution or by staff action)?

Access provider application requests should be presented to the full Commission for review. The Local Access Fund Administrator or State Access Fund Administrators should review applications from access providers, and recommend approval or denial on the local level. The recommendations should then be submitted to CPED staff to compile and put on the Commission's calendar for hearing and resolution. A schedule could be developed so that the applications are presented monthly or quarterly given the Commission meeting schedule. Given the importance of transparency into the disbursement of Access Funds, the Commission

6

<sup>&</sup>lt;sup>9</sup> See, e.g., San Francisco Track 2 Proposal, p. 15, Disability Advocates Track 2 Proposal, p. 19, SFTWA Track 2 Proposal, p. 8, Marin Transit Track 2 Proposal, p. 11, D. 20-03-007, p. 67.

should allow stakeholder and public engagement in the application process to ensure that such applications are being granted in accordance with the purpose of SB 1376. San Francisco reserves the right to further comment based on feedback from eligible AFAs.

e. How should "on demand transportation" be defined for purposes of selecting on-demand transportation programs or partnerships? What other limitations, if any, should the Commission impose on what entity qualifies as an "access provider"?

At the most basic level, "on demand transportation" is a broad term applied to transportation services that do not run on fixed schedules **or** routes. Unlike a traditional fixed-route bus or train service, on-demand transportation applies to a range of services such as taxis; TNCs; public and private Dial-A-Ride shuttles; car-, scooter-, and bike-share; and some public-private microtransit programs. On demand transportation "programs or partnerships" look different in different contexts. For example, in suburban settings, there are discount or subsidy partnerships between a government agency and a TNC to provide TNC rides when transit service is limited or unavailable. In rural settings, "on-demand transportation" programs may look more like a partnership with a carshare provider or a community-based paratransit program where advanced scheduling is required. As the definition of "on demand transportation" will be applied in diverse geographic areas of California, it is in the Commission's best interest not to establish an overly narrow definition and instead rely on local AFAs to establish criteria that best meet the needs of their local community.

f. In light of TNCs' allowance to reduce their own remittances to the Access Fund, should TNCs also be allowed to apply as "access providers" to request additional moneys? Under what circumstances should TNCs be allowed to do so? What conditions should they have to satisfy?

San Francisco notes that this issue was considered in Track 2 and the proposed decision adopted a proposal supported by both CPED and San Francisco. The final version of D. 20-03-007, however, declined to adopt a requirement but found "merit in the proposal that a TNC should be an eligible access provider in a geographic area if the TNC qualifies for an exemption in that geographic area and certifies that the TNC's collected fees during the Exemption Year were exhausted to provide WAV services." It supported this finding with the expressed concern "that a TNC may receive

<sup>&</sup>lt;sup>10</sup> D. 20-03-007, p. 67.

additional funding without having met the qualifications for an exemption requirement or the offset requirements, creating a third avenue for TNCs to access funding that may limit funding opportunities for access providers."<sup>11</sup> Ultimately, the Commission requested that parties raise proposals in Track 3 with "considerations for how smaller TNCs may apply for funding."<sup>12</sup>

As nothing has changed since the Commission issued its Track 2 Proposed Decision, San Francisco requests that the Commission adopt its original decision that found TNCs can be an eligible access provider under the conditions they have received an exemption in a geographic area and certified that they have exhausted all collected fees to provide WAV service. With regards to small TNCs, we reiterate our assertion that if more funding is needed to offset quarterly costs, whether for large or small TNCs, the appropriate recourse is to raise the per-trip fee.

g. Should the Commission establish separate qualifying standards for TNCs according to distinguishing criteria such as the number of trips provided in geographic area (e.g., a million or more rides per quarter) or other criteria?

No, the Commission should not establish separate qualifying standards <sup>14</sup> for individual TNCs according to distinguishing criteria such as the number of trips a company has provided in a geographic area. The Commission previously considered this issue in Track 2, stating that "[s]maller TNCs, like HSD, advocate for unique offset criteria depending on the size of the TNC" but found that it did "…not interpret SB 1376 to require unique response times or criteria for each TNC" and that "in the Commission's history of rulemakings regulating TNCs, such as R.12-12-011, there have been no instances of applying separate regulations for smaller TNCs." <sup>15</sup> Accordingly, the Commission found "insufficient basis for doing so [in R.19-02-12]". <sup>16</sup> As there has not been any additional information presented for consideration, San Francisco recommends that the Commission's ruling remain.

h. What additional application requirements should the Commission adopt for access providers, if any? Note that any proposed access

<sup>&</sup>lt;sup>11</sup> *Ibid*.

<sup>&</sup>lt;sup>12</sup> *Ibid*.

<sup>&</sup>lt;sup>13</sup> Proposed Decision on Track 2 Issues: Offsets, Exemptions, and Access Provider Disbursements, mailed on February 7, 2020.

<sup>&</sup>lt;sup>14</sup> See ALJ Chiv's June 8, 2020 email ruling clarifying that this question pertained to "standards for offsets and exemptions."

<sup>&</sup>lt;sup>15</sup> D. 20-03-007, p. 17.

<sup>&</sup>lt;sup>16</sup> *Id.*, pp. 16-17.

# provider selection criteria may also be considered as additional criteria for TNC Offset Requests and Exemption Requests.

The current minimum requirements are: (1) how the program or partnership improves response times for WAV service compared to the previous year; (2) the presence and availability of WAVs within the geographic area; and (3) efforts undertaken to publicize and promote available WAV services to disability communities. In addition to these requirements, the Commission should also require every access provider applicant to describe its program in narrative form and include a specific request for funding. In addition, LAFA should be able to solicit additional information, beyond the minimum required, from access provider applicants in order to better understand how the services proposed in access provider applications will meet local needs. For example, LAFAs may wish to understand important aspects such as staffing or history providing service in the community when evaluating proposals.

Finally, while there are overlapping requirements for access providers and TNCs, the Commission has already found that by not duplicating requirements exactly for TNC offset eligibility and access providers, the Legislature recognized different standards for access providers and TNCs."<sup>17</sup> It would be both unnecessary and goalless to also consider any access provider criteria for TNC Offset and Exemption Requests, and vice versa.

# i. What is an appropriate method or formula for compensating Access Fund Administrators (AFAs)?

On June 16, 2020, the Commission issued "Guidelines for Access Fund Administrators." The Guidelines describe procedures for compensating Access Fund Administrators, including how funding amount allocations will be determined and an outline of the terms and conditions that should appear in a Funding Agreement to be executed between the Commission and the AFA. In addition, the Guidelines note that the disbursement process will be initiated within the CPUC's Fiscal Office but "that the State Controller's Office, not the CPUC, will disburse payment to the AFAs in the form of a check." San Francisco reserves the right to further comment based on feedback from eligible AFAs.

j. For administration of the Access Fund by the statewide AFA, what qualifying expenses should be established for access providers, if

-

<sup>&</sup>lt;sup>17</sup> *Id.*, p. 68.

<sup>&</sup>lt;sup>18</sup> Guidelines for Access Fund Administrators, pp. 9-10, which San Francisco understands from Commission staff was issued by CPED by email to parties on June 16, 2020, as directed in D. 20-03-007.

any, that are not otherwise served by a local AFA? How should differences in geographic areas be considered and incorporated into the statewide program available in the absence of a local AFA?

Qualifying expenses for access providers not served by a LAFA should be the same as minimum requirements established for all geographic areas. The Statewide AFA should impose additional qualifying criteria if and only if based on input from the local disability community in a geographic area.

## 3. Reporting Requirements

a. Pursuant to Pub. Util. Code § 5440.5(a)(1)(J), how should yearly benchmarks be established for TNCs and access providers to meet to ensure WAV users receive continuously improved, reliable, and available service? How should the benchmarks be used? In what form should TNCs and access providers submit such reports to the Commission, and should the reports be publicly available?

The key benchmarks for evaluation of whether WAV users receive continuously improved reliable and available service are the county by county standards for response time and percentage of requested trips completed discussed above. In each case, performance by county must be measured in relation to the performance demonstrated for riders who do not require WAV services. San Francisco recommends that the Commission develop a dashboard to report on performance by TNC and by county in order to inform prospective users and the general public.

In terms of reporting requirements, the data requirements established to date to support offset requests are unduly complicated and provide inadequate information to support comparative analysis between services provided to WAV and non-WAV users—the ultimate test of improvement and adequacy of WAV service in light of the overarching goal of ensuring that WAV users have access to TNC service that is equivalent to TNC service available to non-WAV users. San Francisco proposes that the Commission adopt new reporting forms to simplify data collection and expand capacity for analysis of the resulting data. The following proposed reports described below would provide data sufficient to support enforcement of SB 1376 requirements:

- Trip Report
- Vehicle Segment Report
- Vehicle Report
- Unique User Report

None of the proposed data reports contain personally identifiable information or would seek trade secret information and all data should thus be reported to the general public. This eliminates the need for the Commission to make any determination as to which parties may be entitled to receive TNC data, and relieves the Commission of the need for special or third party data distribution tools, portals, or other technologies. Public disclosure of this data would support detailed analysis by any interested agency, researcher, or the public, whose analysis could then be verified and/or replicated by others to evaluate any conclusions. However, San Francisco strongly recommends that the Commission develop dashboards that make the data demonstrating performance in relation to response time and percentage of requested trips completed available to the public in a user-friendly manner on a county by county basis.

### 1. Trip Report

TNCs and access providers should submit the proposed Trip Report (shown in Table 1), which builds upon the reports already being submitted to the Commission by the TNCs. It would capture user demand and user experience necessary to measure the critical performance standards for SB 1376 – response time and percent requested trips completed. The Trip Report would contain information about all TNC trip requested and trip accepted (including wheelchair accessible vehicle requests and acceptance), as well as relevant attributes required to fulfill statutory requirements, enforcement, and planning needs. The Trip Report would contain no personally identifiable information or information that the Commission has deemed to be trade secret.

**Table 1. Trip Report** 

Proposed Data Item	Description
REQUEST_DATETIME	Trip request date time stamp
REQUEST_TRACT	Trip requestor census tract
REQUEST_WAV	Wheelchair access vehicle request indicator
ACCEPT	Trip acceptance indicator
NOT_ACCEPT_REASON	The reason the ride was not accepted. This should be a value from a list of valid reasons, or null if the ride was accepted.
	Valid reasons should include that no driver accepted, the
	driver cancelled, the passenger cancelled, no match was
	found, or other reasons relevant to SB 1376

NOT_ACCEPT_DATETIME	Timestamp when the ride request ended without being fulfilled
PERIOD_3_START_DATETIME	Trip start date time stamp
PERIOD_3_END_DATETIME	Trip end date time stamp
PERIOD_3_START_TRACT	Trip start location. Currently reported at the zip code level, proposed to be reported at the census tract level
PERIOD_3_END_TRACT	Trip end location. Currently reported at the zip code level, proposed to be reported at the census tract level
FARE	Required fare paid
TIP	Additional / optional fare paid
PERIOD_2_DATETIME	Period 2 start date time stamp
PERIOD_2_START_TRACT	Period 2 start location census tract
VIN	Vehicle identification number

### 2. Vehicle Segment Report

The Vehicle Segment Report is a proposed new report specifically intended to facilitate the analyses statutorily required under SB 1376 to demonstrate "presence and availability of WAVs" by capturing segments of vehicle travel identified by the service period. Each record of the Vehicle Segment Report captures a unique combination of VEHICLE\_ID and SEGMENT\_PERIOD, with information about the start and end date times and tracts associated with the segment. Period 1 data will provide necessary information presence and availability of WAV vehicles by, for instance, allowing one to determine the number of WAVs present an available within a particular Tract or larger geography during a specified time. Similarly, Period 2 data will provide necessary information on response times. A new segment is created by a change in period (ex. a vehicle changes from Period 1 to Period 2). The Vehicle Segment Report would provide a profile of vehicle activity, and would not include any personally identifiable information, and thus could be shared freely with any requestor seeking this information, eliminating the need for the Commission to make any determination as to which parties may be entitled to receive TNC data, and relieving the Commission of the need for special or third party data distribution tools, portals, or other technologies. Table 2 identifies the data items in the proposed Vehicle Segment Report.

**Table 2. Vehicle Segment Report** 

<b>Proposed Data Item</b>	Description
VIN	Vehicle identification number
SEGMENT_PERIOD	Segment period (1,2,3)
SEGMENT_START_DATETIME	Date time stamp when segment starts
SEGMENT _END_DATETIME	Date time stamp when segment ends
SEGMENT _START_TRACT	Segment start location census tract
SEGMENT_END_TRACT	Segment end location census tract

## 3. Vehicle Report

The third report TNCs should submit to the Commission is a proposed Vehicle Report. The information included in this report can be used to assess the supply side of TNC service, includes vehicle information needed to determine the availability of wheelchair accessible vehicles as required by SB 1376.

**Table 3. Vehicle Report** 

Proposed Data Item	Description
VIN	Vehicle identification number
VEHICLE WAV	Wheelchair accessible vehicle indicator

Based on the suggested reporting above, the Trip Report, Vehicle Segment Report, and Vehicle Report would not include any personally identifiable information or information the Commission deems to be a trade secret, and, as a result, could be shared with all requestors. This would eliminate the need for the Commission to make any determination as to which parties may be entitled to receive TNC Data. The absence of potentially personally identifiable information also eliminates the need for a third party to manage the data because all reports submitted to the Commission can be freely shared. The proposed TNC data reports to be shared publicly do not include any company-specific information.

### 4. Unique User Report

The fourth report TNCs should submit to the Commission is a proposed Unique User Report. SB 1376 requires the reporting of the number of users requesting rides relative vs. community WAV demand for each geographic area. This means that the number of individual users of each company requesting rides should be reported, so that this may to be compared to Census disability status information in order to assess if the community is being served.

**Table 4. UNIOUE USERS** 

Proposed Data Item	Description
TRACT	Census Tract
DATE	Date (Year, Month, Day)
UNIQUE_USERS	Number of unique users requesting a trip in TRACT on DATE

b. Pursuant to Pub. Util. Code § 5440.5(a)(2)(A), what information should be included in the report to the Legislature on compliance with the program and the effectiveness of on-demand transportation programs and partnerships funded by the program?

The report to the Legislature should include an annual summary for each geographic area that describes performance on response times and percentage of requested rides completed in a manner that compares performance as to WAV service and non-WAV service. The report should include summaries of response times for both WAV and non-WAV trips, trips requested and trips fulfilled for both WAV and non-WAV trips, summaries documenting and quantifying why WAV trips were not fulfilled, and certifications of company compliance with reporting standards. These reports should not take the place of the data reporting requirements recommended in response to question 3.a.

c. What additional reporting requirements, if any, should the Commission adopt for access providers and TNCs?

At this time, we cannot identify additional reporting requirements the Commission should consider for access providers and TNCs beyond those discussed above. As we become more familiar with TNC reporting and offset and exemption requests, additional reports may become necessary in order to fulfill the purpose of the statute.

### 4. Advice Letter

a. General Order 96-B, Rule 7.5.2 provides a 120-day suspension period of an Advice Letter if the Industry Division does not reach a disposition during the initial 30-day review period. For purposes of TNC Offset and Exemption Requests, should the Commission modify this rule and if so, how?

The Commission should not modify Rule 7.5.2, which provides a 120-day suspension period of an Advice Letter if the Industry Division, here the CPED, does not reach a disposition on the letter in the initial 30-day review period. As demonstrated by the parties recent experience with the first round of Offset Request Advice Letters filed by the TNCs in April 2020, such review and protest period is necessary to ensure that the public Access Funds are spent properly to support the Act. In that instance, the TNCs attempted to recoup millions of dollars of Access Funds by submitting redacted requests that the parties, and stakeholders, to this rulemaking could not see. Without Rule 7.5.2, there would be no opportunity to protest and allow the CPED the time and process to adequately consider these protests of interested parties. There is nothing to stop CPED staff from resolving the protests before the 120-day period ends. However, given the large dollar value at stake and importance of stakeholder involvement in making sure the Access Funds are disbursed to serve the purpose of the Act, Rule 7.5.2 should remain in place for Offset and Exemption Requests.

### 5. Intervenor Compensation

a. Does the phrase "existing funds collected from TNCs pursuant to [Pub. Util. Code] Section 421" require clarification?

At this time, San Francisco is not aware of any need for clarification of this phrase.

b. Is Commission action needed on the meaning of "advocates for accessible transportation" or "representatives of a group whose membership uses accessible transportation" for the purpose of distributing intervenor compensation?

At this time, San Francisco is not aware of any reason for action to define "advocates for accessible transportation" or "representatives of a group whose membership uses accessible transportation."

### 6. Additional TNC Accessibility Issues

a. What additional issues, if any, should be addressed related to the accessibility needs of persons with disabilities who do not require WAVs, including but not limited to, the needs of persons with

# hearing and vision impairments, persons who require the assistance of service animals, and/or ambulatory persons with disabilities?

Many people with disabilities in San Francisco see promise in new mobility services, particularly TNCs, but face significant barriers to use. 19 Based on previous input from the Disability Advocates, San Francisco understands there are three main areas of concern regarding the accessibility of TNCs. These are: (1) accessibility of the website/smartphone applications for customers with vision impairments; (2) accessibility of vehicles for customers with mobility disabilities, including wheelchair users; and (3) acknowledgement of the obligation to allow service animals to accompany disabled customers. We also share concerns that reliance, at least in part, on driver feedback regarding riders may result in discriminatory outcomes, as drivers may provide poor feedback based on a passenger's disability (for example, if the passenger needs assistance or is slow to board or disembark). On the flip side, there is an opportunity and need for passengers to give accessibility- or disability sensitivity-related feedback as part of a post-ride survey, without fear of discriminatory or retaliatory outcomes from drivers on the app. Finally, in order to best meet the needs of riders with disabilities, it is important to learn more about their needs and understand to what extent they are or are not being met. For example, very little is currently known about the experience of Deaf and/or Hard of Hearing TNC riders. Because of the specific communication access needs of this population, outreach should be specifically conducted with these (and other) specific disability type subgroups.

# b. Should changes to TNCs' online-enabled applications or platforms be required to improve services for persons with disabilities?

Yes, there are many opportunities for TNCs to make their online-enabled application or platforms more accessible to persons with disabilities. One opportunity is to improve the user interface for riders who are blind or have visual impairments so that it is easier to understand where a vehicle is while it is traveling to the rider's pick up or destination and also how to locate the vehicle when it arrives (i.e. which side of the street). Another opportunity is to improve the visibility of WAV programs within TNC apps (e.g. included as part of a regular menu and not an option that needs to be

<sup>&</sup>lt;sup>19</sup> Access Denied? Perceptions of New Mobility Services Among Disabled People in San Francisco, Ruvolo, M., June 2020, - https://tinyurl.com/disability-newmobility and attached as Exhibit 1.

activated in the user's profile). San Francisco encourages the Commission and all TNCs to conduct meaningful outreach to understand what is and is not working for passengers with disabilities.

c. Should TNCs be required to accept transportation subsidies in the form of substitutes for legal tender (i.e., voucher or scrip), issued by governmental entities for WAV trips and other trips requested by persons with disabilities?

TNCs should be required to cooperate with government entities in providing accessible services and should work with these entities to find mechanisms to make those partnerships successful if they benefit disabled users. Mechanisms to facilitate this may be the acceptance of vouchers or scrip but there also may be other methods for tracking/billing/subsidies that can be performed through the TNC app, with debit card technology, or other account-based systems. TNCs should be required to operate in good faith with government entities to determine a system that can work for both the entity and the TNCs.

## d. Should a "Symbol of Access" be used by TNCs or access providers?

The International Symbol of Access (ISA), also known as the Wheelchair Symbol, is a visible sign of access compliance or improvement. The Americans with Disabilities Act (ADA) standards, the Architectural Barriers Act (ABA) standards, and other codes and regulations in the U.S. require display of the ISA in certain areas. For example, ADA Standards for Transportation Vehicles (49 CFR Part 38) implemented by the Department of Transportation (DOT) require that the ISA be used to designate accessible vehicles. TNCs and access providers should both comply with these requirements.

e. Should the Commission add WAV inspection and driving training requirements to the requirements to obtain a TNC permit? What inspection and training requirements should the Commission adopt?

Yes. Training all drivers and ensuring WAV vehicles are properly inspected is crucial to smooth and safe operations regardless of whether a TNC chooses to seek offsets or exemptions. Drivers need to be comfortable with securement systems and tie-downs, how to safely deploy ramps or lifts, and above all, should know that people with disabilities are the experts on their own needs. Training should also include education around language use and implicit bias as it relates to disability and quality customer service and anti-discrimination practices. TNC vehicle inspections currently

required by CPUC do not include the inspection of accessibility features, such as lifts, ramps, and securement devices. Maintenance of these features should be added to the Vehicle Inspection forms.

### III. CONCLUSION

San Francisco respectfully requests that the Commission adopt rules and procedures, including clarification of previously adopted rules and procedures, consistent with our recommendations here in order to ensure that people with disabilities are being provided the same level of service by TNCs as people without disabilities, and that the plans for improving access to TNCs are public and developed in keeping with the needs of local communities.

Dated: June 30, 2020	Respectfully submitted,
	By: /s/ Jeffrey P. Tumlin Director of Transportation San Francisco Municipal Transportation Agency
	By: /s/ Tilly Chang Executive Director San Francisco County Transportation Authority
	By: /s/ Nicole Bohn Director Mayor's Office on Disability

# EXHIBIT 1







# Access Denied? Perceptions of New Mobility Services Among Disabled People in San Francisco

Project Lead: Maddy Ruvolo

Faculty Advisor: Evelyn Blumenberg

Client: San Francisco Municipal Transportation Agency

June 2020

A comprehensive project submitted in partial satisfaction of the requirements for the degree Master of Urban & Regional Planning

# Acknowledgements

Many thanks to: Erin McAuliff and Annette Williams at the San Francisco Municipal Transportation Agency, for their support, feedback, and enthusiasm for this project; Dr. Evelyn Blumenberg, for her guidance in this process and throughout my time at UCLA; Juan Matute and Whitney Willis, for invaluable logistical support; Jacob Wasserman, for his sharp edits; the UCLA Department of Urban Planning, UCLA Institute of Transportation Studies, Dwight David Eisenhower Transportation Fellowship Program, WTS-LA, American Public Transportation Foundation, and the Railway Association of Southern California, for generous financial support of my graduate degree; Jessica Lehman and Pi Ra, for their crucial partnership and fierce commitment to disability rights; Maria Town, Alice Wong, and the late, great Stacey Park Milbern, for their mentorship and wisdom; my fellow MURPs, for their passion and friendship; my family, for their unending love and encouragement; and Vinnie Byrne, for everything.

## Disclaimer

This report was prepared in partial fulfillment of the requirements for the Master in Urban and Regional Planning degree in the Department of Urban Planning at the University of California, Los Angeles. It was prepared at the direction of the Department and of the San Francisco Municipal Transportation Agency as a planning client. The views expressed herein are those of the authors and not necessarily those of the Department, the UCLA Luskin School of Public Affairs, UCLA as a whole, or the client.

# Table of Contents

Executive Summary	
Introduction	5
Background and Context	6
Literature Review	11
Transportation Access for People with Disabilities	11
The Rise of New Mobility Services	12
Disabled Travelers and New Mobility	12
Methodology	14
Survey Design	15
Findings	16
Overall Perceptions and Experiences	17
Transportation Network Companies	19
Car Share	20
Bike Share	21
Scooter Share	23
Other Mobility Barriers	24
Discussion	25
Policy Recommendations	27
Conclusion	30
Dreams for the Future of Accessible Transportation	30

# Access Denied?

Perceptions of New Mobility Services Among Disabled People in San Francisco

# **Executive Summary**

Thirty years after the passage of the Americans with Disabilities Act, people with disabilities still face significant barriers to transportation access. In recent years, new transportation services known as "new mobility" or "emerging mobility" launched entirely without accessible options. These services include transportation network companies (TNCs) such as Lyft and Uber, bike share, scooter share, and car share. Although the disability community urgently needs better transportation options, thus far new mobility services have mostly come up short. Whether cities rush to welcome or grudgingly accept new mobility services, disability access is still too often an afterthought.

In order to meet the transportation needs of the disability community, we first must understand them. This report, prepared for the San Francisco Municipal Transportation Agency (SFMTA), examines perceptions of new mobility services among disabled people in San Francisco via a survey of 218 people with disabilities. Respondents were surveyed between December 2019 and February 2020.

Ultimately, I find that disabled people in San Francisco see promise in some new mobility services but currently face significant barriers to use, most notably physical and sensory inaccessibility. Three findings are especially notable:

- 1) Out of all new mobility options, **people with disabilities in San Francisco are most interested in on-demand automobility**, e.g. accessible TNCs or accessible taxis.
- 2) Respondents expressed significant concern about scooters and dockless bike share blocking the path of travel, and nearly 75 percent of respondents reported that an improperly parked scooter or bike created a mobility barrier for them on at least one occasion. Only 16 percent indicated that bikes or scooters had not blocked their access to the street or sidewalk.
- 3) With broken sidewalks and missing curb ramps common, **people with disabilities still face many barriers to basic mobility**. Some people with disabilities are

frustrated by the focus on new mobility services when many disabled people still cannot accessibly navigate their own neighborhoods.

Based on these findings, I recommend the following actions:

# 1) Continue advocating for more effective TNC Wheelchair Accessible Vehicle (WAV) regulations at the state level.

In 2018, California Governor Jerry Brown signed Senate Bill 1376 into law. Also known as the TNC Access for All Act, SB 1376 charges a surcharge on inaccessible TNC rides. San Francisco should continue advocating through the California Public Utility Commission's (CPUC) current SB 1376 rulemaking process for more rigorous TNC Wheelchair Accessible Vehicle (WAV) regulations that will provide equivalent service to wheelchair users.

### 2) Address the problem of scooters and bicycles on sidewalks.

New mobility companies need stronger incentives to keep sidewalks clear. Some of San Francisco's policies here have proven effective and should be continued, such as scooter "lock-to" requirements and bike rack installation paid for by the scooter companies. San Francisco should consider placing additional requirements on the micromobility companies to increase user accountability, such as mandatory user fines for incorrect parking. SFMTA could also pilot interventions such as drop zones and a valet model in select high-use areas, where micromobility staff help riders rent devices and provide in-person guidance on riding and parking requirements.

# 3) Build safer active transportation infrastructure to decrease conflicts between modes and make public space safer for vulnerable pedestrians.

People with disabilities reported safety concerns with new mobility services. Building protected bike lanes and wider sidewalks will increase safety among disabled road users, and will enable scooter and bike share riders (disabled and non-disabled) to use their devices without impeding pedestrian space. SFMTA should also continue its recent practice of conducting project site visits with people who have various disabilities. By gathering first-hand feedback on the challenges of a particular project site, planners will be better equipped to design accessible infrastructure.

## Introduction

Thirty years after the passage of the Americans with Disabilities Act (ADA), people with disabilities still face significant barriers to full participation in society (Cokley, 2019). Despite the ADA's promise of equal access, people with disabilities have lower employment rates, lower incomes, and greater social isolation than the general population (Cokley, 2019). Many buildings remain physically inaccessible, and disability discrimination persists (Cokley, 2019). Compounding all of these issues is a lack of accessible mobility (Rosenbloom, 2007). Nearly one third of people with disabilities describe inadequate transportation as a problem in their lives, and many major transportation systems have large accessibility gaps (Rosenbloom, 2007; Walker, 2017). Despite increased access in the past few decades, people with disabilities still face substantial transportation challenges (Rosenbloom, 2007).

At the same time, able-bodied people have perhaps more transportation options than ever. Over the past few years, many major metropolitan areas have seen a rapid increase in transportation technology known as "new mobility" or "emerging mobility." These new services include electric scooters, bike share, car share, and ride hail/transportation network companies (TNCs). In the San Francisco Bay Area, home to Silicon Valley and the 2010s tech boom, new mobility services are particularly widespread (Schneider, 2018). Transportation network companies such as Lyft and Uber—which began in the Bay Area—make up approximately 25% of peak hour traffic in Downtown San Francisco (SFCTA, 2017). San Francisco's bike share system launched in 2013, and San Francisco was among the first cities to see hundreds of scooters on its streets and sidewalks (Keeling, 2018).

While new mobility advocates praise the services for providing alternatives to single-occupancy vehicle travel, these modes have not operated without controversy (Yue, 2019). One key point of contention is the question of disability access (Wright, 2020). Despite a clear need for better transportation options and a civil rights law prescribing equal access, disability advocates have stressed that most new mobility services are inaccessible to many disabled people (Flamm, 2018). In some cases, advocates say, new mobility actually creates additional barriers (Bowen, 2019).

Very little research exists, however, on people with disabilities and new mobility services. This study is one of the first reports on perceptions of new mobility services among disabled people, and the first to examine new mobility and accessibility in San Francisco. By asking disabled people what they actually want out of new mobility services, this study aims to illustrate how people with disabilities view their place in a shifting transportation landscape.

Notably, this survey pre-dates the COVID-19 pandemic, which has had disproportionately negative effects on transportation access for people with disabilities (Cochran, 2020). In light of this pandemic, attention to disabled mobility is more important than ever.

Employing survey data collected from 218 disabled people in San Francisco, this report addresses the following research questions:

- How do people with disabilities in San Francisco perceive new mobility services?
- What are their experiences using or encountering new mobility services?
- To what degree are they interested in using various new mobility services?
- How do they prioritize new mobility access in the context of their broader transportation needs?

Ultimately, I find that disabled San Franciscans have mixed opinions of new mobility services. Many are interested in using one or more of these services but face barriers to doing so, most notably accessibility and affordability. Additionally, people with disabilities are most enthusiastic about on-demand automobile travel, such as accessible TNCs or accessible taxis. Given that current accessible on-demand options are limited, these results suggest substantial latent demand for these services.

People with disabilities are also very concerned about scooters and dockless bike share blocking the path of travel. Nearly 75% of respondents reported at least one experience with an improperly parked scooter or bike creating a mobility barrier, and many open-ended comments stressed the need to keep sidewalks clear. Finally, the disability community continues to face transportation barriers that go beyond inaccessible new mobility services. Some survey respondents expressed frustration with the focus on new mobility when many disabled people still cannot easily walk or wheel through their own communities.

## Background and Context

## New Mobility Services

**New mobility** is a relatively recent term. Also known as "micromobility" or "emerging mobility," in this report new mobility refers primarily to four modes: transportation network companies (TNCs), also known as ride hail (e.g. Uber or Lyft), bike share (e.g. Bay Wheels or Jump), scooter share (e.g. Scoot, Spin, Jump, or Lime), and car share (e.g. ZipCar, GIG, Car2Go, or Turo).

New mobility services emerged during the past decade, though their presence in cities has dramatically expanded over the past few years (NACTO, 2018; Schneider, 2018). These services are generally available on-demand and rely on real-time location data and mobile apps to serve customers. While many new mobility services are operated by private companies, some are publicly-owned or offered through public-private partnerships (Dalton, 2018).

Transportation network companies (TNCs), also known as "ride hail," are the most widely used of all new mobility services (Chiland, 2020; Schmitt, 2019). TNCs provide on-demand vehicle rides to users, who are connected to drivers through a mobile app. The two major TNCs, Uber and Lyft, are both headquartered in San Francisco. Uber and Lyft launched in 2011 and 2012, respectively, and at the time neither offered wheelchair accessible vehicle (WAV) options (SFMTA, 2019). In 2016, Uber attempted to recruit accessible van owners to drive for their service, but only three WAV drivers in the Bay Area joined the platform. Frequent wheelchair accessible options thus did not become available (P. Mendoza, personal communication, March 13, 2019; I. Smith, personal communication, February 19, 2019). The rise of TNCs also decreased the availability of accessible taxis, as taxi drivers began driving for Lyft and Uber, using their non-accessible personal vehicles instead (SFMTA, 2019).

In 2018, however, Uber rolled out a new UberWAV program, this time with more drivers and a greater number of accessible vehicles (SFMTA, 2019). Uber contracts with MV Transportation, a paratransit provider, to offer on-demand accessible vehicle service in several major cities, including San Francisco. In 2019, Lyft launched their own WAV program, Lyft Access (Khalid, 2019). Lyft contracts with another paratransit broker, First Transit, to provide service. Lyft Access is currently available in a few counties, San Francisco among them.

Car share, meanwhile, has become less accessible over time in the Bay Area. A form of car rental, car share companies have a variety of service models, including free floating, point-to-point, and peer-to-peer. While a small fleet of accessible vehicles was available to Bay Area residents through City Car Share between 2001 and 2016, the program is now defunct. Until 2019, several wheelchair accessible vans could be rented from Community Resources for Independent Living (CRIL), but those vehicles are now out of service as well (J. Lehman, personal communication, January 3, 2020).

**Bike share** launched in the Bay Area in 2013 as Bay Area Bike Share. Later known as Ford GoBike and now as Bay Wheels, the program is a public-private partnership between the Metropolitan Transportation Commission and Lyft. Bay Wheels is a station-based bike share system, where users can rent a standard bicycle at a particular station and return it to any bike share station across the region. Bay Wheels also offers electric bikes, which can be docked at a station or locked to a bike rack (SFMTA, n.d.). San Francisco additionally permitted the operation of JUMP, a private dockless bike share program owned by Uber, though JUMP recently left San Francisco (Huston, 2020).

Following a similar program in Oakland, the San Francisco Municipal Transportation Agency (SFMTA) partnered with Bay Area Outreach and Recreation Program (BORP), San Francisco Recreation and Parks, and Lyft to launch an adaptive bike share program in 2019. Various forms of accessible bicycles are available for rental on Sundays in Golden Gate Park. Unlike conventional bike share, bikes must be rented and returned at a single location (A. Brown, 2019).

**Scooter share** is the most recent of the major new mobility modes to launch in San Francisco. Like other new mobility services, scooters are available on-demand via a mobile app. In San Francisco, these electric scooters are exclusively operated by private companies, some of whom began operating in the city without municipal permits (Keeling, 2018). Recently, SFMTA required permitted scooter companies to develop and deploy adaptive scooters. Their main point of controversy, however, is not their lack of accessible service but improper scooter parking by users, who sometimes block the path of travel with the devices (Bowen, 2019).

**Regulation** is an on-going issue with new mobility services. In California, cities regulate scooters, bike share, and car share, although the state remains involved with the ongoing (and contentious) question of data sharing and consumer privacy.

TNCs, meanwhile, are regulated by the California Public Utilities Commission (CPUC), a state agency (SFMTA, 2019). CPUC regulation has been a source of frustration for cities and local transportation agencies (SFMTA, 2019). TNCs have dramatically changed the urban landscape in large cities like San Francisco, but without the ability to requisition trip data or craft regulations, municipalities are limited in their response. The CPUC has generally taken a hands-off approach to TNCs, but cities are beginning to leverage their influence over state lawmakers to pass regulations in the state legislature.

In 2018, California Governor Jerry Brown signed Senate Bill 1376 into law (Hill, 2018). Also known as the TNC Access for All Act, SB 1376 charges a surcharge on inaccessible TNC rides.

While currently still in the rule-making process, the legislature passed SB 1376 to provide additional funding for accessible transportation options. With this new funding source in the works, San Francisco transportation planners are especially interested in understanding how people with disabilities perceive and use new mobility services so that the funding can be allocated efficiently.

## The Disability Community

**Disability** can be defined in many ways. The United States government's definition differs from activist and disability studies definitions, and all of these conceptions of disability have evolved over time. The most recent significant change to the federal government's definition of disability was through the ADA Amendments Act of 2008, which defines disability as having "an impairment that substantially limits one or more major life activities, a record of such an impairment, or being regarded as having such an impairment" (EEOC, 2008).

This report uses activist and attorney Lydia Brown's definition, which does not place a value judgement on disability. They write, "people are disabled when they have physical or mental differences or impairments while living in a society where their bodies and ways of thinking, communicating, sensing, or moving are not treated as 'normal' or 'natural'" (L. Brown, n.d.).

Alison Kafer's (2013) political/relational model of disability is also useful in this context. Kafer notes that the "problem" of disability does not "reside in the minds or bodies of individuals but in built environments and social patterns that exclude or stigmatize particular kinds of bodies, minds, and ways of being (p. 6)."

In the United States, an estimated 40 million people have at least one disability (ACS, 2017). In San Francisco, approximately 90,000 people are disabled, or ten percent of the population (ACS, 2017). Compared to the general population, disabled people are older, lower-income, and have lower smartphone use (ACS, 2017).

Accessibility is another term whose meaning varies. It is also a term which transportation planners generally use differently than people with disabilities. In transportation terms, access refers broadly to the ability to reach desired locations (Litman, 2020). This study uses Lydia Brown's definition, however, which is widely accepted within the disability community. Brown defines accessibility as "how well a person with atypical ways of

thinking, communicating, sensing, or moving, can easily navigate an environment" (L. Brown, n.d.).

Naturally, what is accessible for one disabled person may not be for another. In the survey instrument used for this study, individuals were asked to consider what options would be accessible for them, leaving it to survey-takers to define what accessibility means for themselves.

**Language** is another contested element of the disability community. Although terminology varies, most people prefer either identity-first language (disabled person) or person-first language (person with a disability) (L. Brown, 2011). To respect the variety of preferences, I use both terms in this report.

## Literature Review

## Transportation Access for People with Disabilities

Transportation enables access to a broad range of opportunities (Ong and Miller, 2005). Transportation access is an especially prominent issue in the lives of disabled people (Park et al, 1998; Rosenbloom, 2007), who face additional barriers to employment, education, and other activities of daily life (National Council on Disability, 2015).

People with disabilities have been advocating for accessible transportation since the 1970s, when the activist group ADAPT (Americans Disabled for Accessible Public Transit) staged a series of protests demanding wheelchair lifts on public buses (Rudolph, 2015). In 1990, Congress passed the Americans with Disabilities Act (ADA), which protects people from discrimination on the basis of disability. The ADA requires both public transportation agencies and private transportation companies to provide accessible service (ADA National Network, 2018).

Although attention to the mobility needs of the disability community has grown over the past several decades, significant barriers remain (Rosenbloom, 2007). Almost one third of people with disabilities describe inadequate transportation as a problem in their lives and nearly two-thirds of people with disabilities who reported major transportation problems had annual incomes below \$35,000 (Rosenbloom, 2007). Many major transit systems still have large accessibility gaps (Walker, 2017). In New York City, for example, only 20 percent of subway stations are wheelchair accessible (Walker, 2017). Moreover, large lawsuits have been filed during the past few years over inaccessible sidewalks (Tinoco, 2018), inaccessible elevators in transit stations (Brinklow, 2017), and inaccessible new mobility services (Lien, 2018).

These gaps in the accessible transportation network have major implications for the day-to-day lives of people with disabilities (Lubin and Deka, 2012). In studying people with developmental disabilities, Wasfi, Levinson, and El-Geneidy (2006) note that, "About 30% reported being unable to make trips they want to make and 46% unable to make trips they need to make (p. 2)." Feeley (2009) reports that, "Transportation was noted as a significant obstacle to participating in work (50.9%) and non-work (48.0%) activities" of Autistic people (p. 1). Lubin and Deka (2012) surveyed a broad disability population and found that, "Although satisfaction with [transit] vehicle equipment compliant with the Americans with Disabilities Act seems high, many individuals are dissatisfied with the level of transit service and environmental barriers between homes and transit stations and stops (p. 90)." Overall,

researchers note major deficits in transportation access for people with a variety of disabilities and find that people with disabilities are generally unhappy with their current levels of transportation access (Brumbaugh, 2018).

## The Rise of New Mobility Services

Most of what is considered "new mobility" emerged in the past decade, although car share launched in the decade prior. TNCs are especially popular, with for-hire vehicle use in the United States doubling between 2009 and 2017 (Conway, Salon, and King, 2018). As of 2017, TNCs in San Francisco made more than 170,000 daily vehicle trips, representing 15 percent of all intra-San Francisco vehicle trips (SFCTA, 2017).

Bike share systems, meanwhile, have emerged in most major cities around the world. Although bicycle mode share hovers around 2% in San Francisco, the bike share system has seen nearly 4.5 million trips since mid-2017 (SFMTA, 2020).

Scooters and dockless bikes, meanwhile, only emerged in the past few years, but in some cities quickly eclipsed bike share ridership (City of Santa Monica, 2019). While some cities have banned private micromobility companies, others, including San Francisco, have permitted their operations. Most cities are still in the first or second round of pilot programs, and regulations continue to evolve (SFMTA, 2019).

Limited research exists on perceptions of new mobility services among the general population, making comparisons to the disability community more challenging. Existing data suggest, however, that young people are more enthusiastic about these services than older adults. Users also have higher incomes than the population at large and are more likely to be men (City of Santa Monica, 2019).

## Disabled Travelers and New Mobility

Because TNCs are both more widely used and slightly older than some of the other new mobility services, most new mobility research focuses on them. In a national study, Cochran and Chatman (2019) find that while people with disabilities have lower monthly TNC use than the general population, they have higher daily use of both taxis and TNCs. They explain that the disability community's older, lower-income population partially explains the lower monthly use and conclude that "latent demand for accessible ridehailing is likely high among people with disabilities (p. 4)."

Scholars have also examined the question of whether TNCs are violating the Americans with Disabilities Act, though the matter is not yet settled. Thus far, TNCs have been able to operate in most cities and states without providing accessible service, though the United States Justice Department has sided with disability rights organizations who have sued Uber for not providing equal access (Rogers, 2016).

Reed (2017), however, notes that "the text of the ADA—the United States' landmark civil rights legislation for people with disabilities—fails to impose clear and adequate obligations on this new industry," and concludes that "TNCs make a weak but credible argument claiming their business model falls outside the scope of Title III," which regulates private transportation services.

Also contested is the issue of micromobility devices blocking access to sidewalks (Yue, 2019). While impeding the path of travel is a clear ADA violation, planners and researchers have not established the extent of this problem. While disability advocates contend that micromobility devices frequently present access barriers, some cities have addressed this issue more directly than others.

A recent study of five major cities found that only two percent of scooters are improperly parked, but due to the limited scope of observation, the "findings may not be generalizable" (Brown et al., 2020). In San Francisco, for example, the researchers observed 87 instances of bike and scooter parking and found no violations. These observations were limited to one city block in the Marina neighborhood, however, while the majority of scooters and bikes in San Francisco can be found in the Financial District and in SoMa (South of Market). Data from SFMTA, meanwhile, show 1,844 citations of scooter companies for improper parking or obstructing pedestrian space between October 2019 and April 2020.

# Methodology

This study uses survey analysis to understand how people with disabilities in San Francisco perceive new mobility technology. Currently, no quantitative data exist on attitudes toward new mobility services among the disability community. At the behest of SFMTA, I conducted a survey to understand how people with disabilities feel about new mobility. Disabled individuals who live, work, and/or routinely travel in San Francisco were eligible to take the survey (see **Appendix A** for demographic statistics of the sample).

In order to collect the largest number of survey responses possible, I partnered with Senior and Disability Action (SDA), a community-based disability rights organization in San Francisco. I received funding from the UCLA Institute of Transportation Studies for this work. Jessica Lehman, SDA's Executive Director, and Pi Ra, who leads SDA's work on transportation justice, distributed surveys and worked with SDA's members to collect responses.

I used convenience and snowball sampling, sending the survey to community organizations in the San Francisco Bay Area and asking them to pass along the survey link and/or paper survey to their members (see **Appendix B** for a complete list of organizations). I also posted information about the survey on Facebook and Twitter and asked contacts to spread the word via their own social media accounts. Senior and Disability Action brought the survey to various community meetings of disability and/or senior groups, asking meeting attendees to complete the survey. Additionally, a handful of SDA members collected survey responses at bus stops.

The sample is not random, however. Most notably, white people and women are overrepresented in the sample. Additionally, while paper copies of the survey were available in Spanish and Chinese, I only received a single response in Chinese and none in Spanish, indicating that this survey did not adequately reach non-English speakers. Furthermore, although the survey was offered both online and on paper, socially and/or technologically isolated disabled individuals are most likely underrepresented in the sample. The findings, therefore, provide insight into this topic but may not reflect the views of the entire population.

Additionally, because research on new mobility is still emerging, the survey results are in some cases difficult to compare to the general population. While comparisons are drawn where data exist, this report should be taken as a study of one particular population, rather

than as a comparison between a marginalized community and San Francisco residents as a whole.

Ultimately, I received 218 responses between December 2019 and February 2020, with the majority collected online via SurveyMonkey.

## Survey Design

The survey included 40 questions, with a variety of question types: closed-ended, Likert scale, multiple choice, open-ended, and demographic. The survey instrument was designed in partnership with Erin McAuliff and Annette Williams at SFMTA and Jessica Lehman and Pi Ra at Senior and Disability Action. I pre-tested the survey with SDA's Transit Justice group and adjusted the survey instrument based on their feedback. The final survey instrument is available in **Appendix C**.

The survey instrument was divided into three parts: perceptions of new mobility, experiences with new mobility, and priorities for future mobility options. Within new mobility, the survey primarily asked about four mode types: TNCs/ride hail, bike share, scooter share, and car share.

## **Findings**

Overall, people with disabilities in San Francisco have mixed views of new mobility services. While a slight majority (52 percent) believes that new mobility has a positive effect on their ability to travel (see **Figure 1**), survey respondents reported significant barriers to use, most notably physical and sensory inaccessibility.

Three findings are especially notable:

- 1) Out of all new mobility options, **people with disabilities in San Francisco are most interested in on-demand automobility**, e.g. accessible TNCs or accessible taxis.
- 2) Respondents expressed significant concern about scooters and dockless bike share blocking the path of travel, and nearly 75 percent of respondents reported that an improperly parked scooter or bike created a mobility barrier for them on at least one occasion. Only 16 percent indicated that bikes or scooters had not blocked their access to the street or sidewalk.
- 3) With broken sidewalks and missing curb ramps common, **people with disabilities still face many barriers to basic mobility**. Some people with disabilities are frustrated by the focus on new mobility services when many disabled people still cannot accessibly navigate their own neighborhoods.

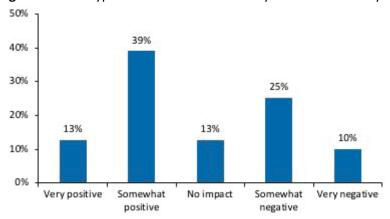


Figure 1. What type of effect do new mobility services have on your ability to travel?

### Overall Perceptions and Experiences

While the majority of respondents had used Uber and/or Lyft, most had not tried scooters, bike share, or car share. This finding aligns with the new mobility use of the general population. Responses also varied among different demographics, with the most notable discrepancies among people of different ages, incomes, and disability types. Additionally, people of color had more positive opinions of new mobility than white people, with 61 percent expressing that new mobility had a positive effect on their ability to travel, compared with 47 percent of white respondents.

Aligning with the general population (City of Santa Monica, 2019), young people with disabilities were more likely to have tried new mobility services and also were more likely to perceive them positively (see **Figure 2**). Eighty-two percent of respondents between the ages of 18 and 24 described the effect of new mobility on their ability to travel as somewhat or very positive, while only 25 percent of those 65 and older said the same.

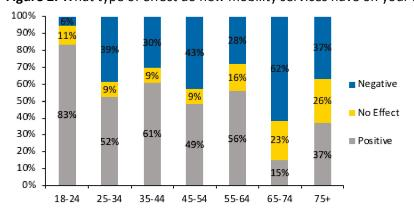


Figure 2. What type of effect do new mobility services have on your ability to travel?

Perceptions of new mobility services by age.

High-income respondents are more likely to support new mobility services and to believe new transportation options such as autonomous vehicles will positively affect their ability to travel in the future. Unsurprisingly, higher-income respondents are much more likely to own smartphones and to report comfort with using an app to access transportation services, whereas lower-income respondents are more likely to report lack of smartphone or internet access as a barrier to use.

Attitudes also vary across disability (see **Figure 3**). Those with physical disabilities are least likely to report that new mobility services have positively affected their ability to travel (43

percent), while those with developmental disabilities are most likely (76 percent). People with physical disabilities were also most likely to have tried UberWAV or Lyft Access (20 percent), and least likely to have tried scooter share (8 percent).

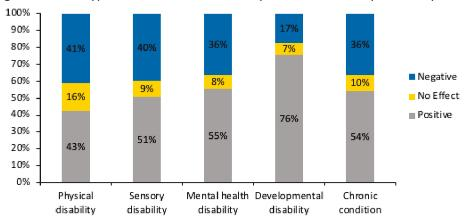
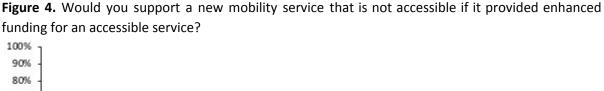
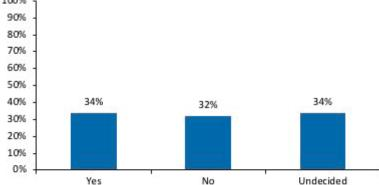


Figure 3. What type of effect do new mobility services have on your ability to travel?

Perceptions of new mobility services by type of disability.

Overall, nearly 70 percent of respondents support the city allowing new mobility services if they are required to be accessible, with answers fairly consistent across disability types. When asked if they would support an inaccessible service if it provided enhanced funding for other accessible transportation options, however, the results are split (see **Figure 4**). One third of respondents are in support, one third are opposed, and the final third are undecided. Interestingly, those with physical disabilities are most likely to be in support of this proposition.





Finally, 75 percent of respondents said it was more important to them to have good, accessible transportation options than for every transportation mode to be accessible. When asked which new mobility service would be most useful for their daily life were it accessible to them, 65 percent selected on-demand accessible vehicles (see **Figure 5**).

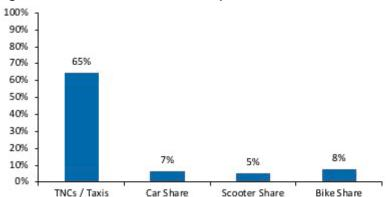


Figure 5. Which of these new mobility services would be most useful for your daily life if accessible?

#### **Transportation Network Companies**

People with disabilities were more likely to have used transportation network companies (TNCs) than any other new mobility service identified in the survey, an expected finding given the overall prevalence of TNCs. Seventy-two percent of respondents had used the standard Lyft or Uber service. TNC users were more likely than non-TNC users to think new mobility services have a positive impact on their ability to travel. Understandably, those who cannot access TNCs or are not interested in using TNCs are less likely to find them beneficial.

When asked about barriers to standard TNC use, however, the most common response was unaffordability, followed by safety concerns, and then physical access to the vehicle (see **Figure 6**), though among wheelchair users lack of physical access was the most prominent barrier. Additionally, among respondents who had used a standard TNC, 28 percent reported experience with a driver terminating or refusing a ride in response to their disability or service animal.

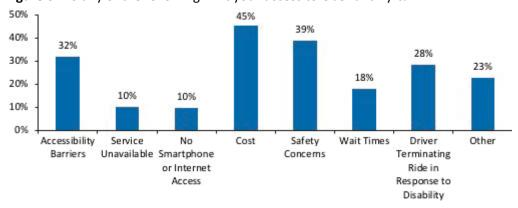


Figure 6. Do any of the following limit your access to Uber and Lyft?

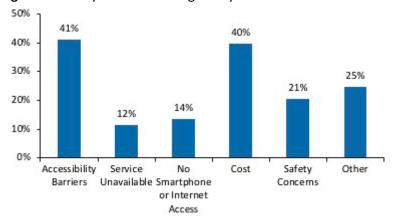
Note: respondents were allowed to select multiple responses.

Only 15 percent of respondents reported using a wheelchair accessible vehicle (WAV) TNC. For those with TNV WAV experience, wait times were the most commonly identified barrier, with 43 percent of respondents noting them as a challenge.

When asked an open-ended question about improving access to TNCs, many respondents mentioned driver education as a major factor. Respondents related stories of canceled rides in response to their disabilities or service animals, insensitive disability-related comments, and driver refusal to assist disabled passengers. Several people noted that the issues went beyond interpersonal bias and suggested that the onus should be on the service providers to train and manage their drivers. One respondent suggested hiring people with disabilities to operate WAV vehicles as a way to ensure more disability-friendly drivers. Finally, some were opposed to TNCs for ethical reasons and for their effect on other forms of transportation. As one person stated, "I am NOT interested in anything that further increases their unethical and anti-worker business practices." Another shared that they "fear that Uber/Lyft proliferation will negatively affect public transit and budget cuts are imminent."

#### Car Share

While not as widely used as TNCs, nearly one third of survey respondents had experience with car share, with dedicated parking car share (such as Zipcar) the most common type. Physical accessibility and cost were the primary barriers for respondents, with 41 percent and 40 percent of respondents identifying those factors, respectively (see **Figure 7**).



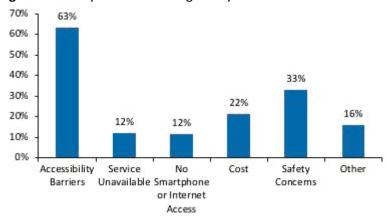
**Figure 7.** Do any of the following limit your access to car share?

Barriers to car share use among all respondents.

While some respondents noted in the open-response section that they cannot drive because of their disabilities and, therefore, have little interest in car share, others described the potential of accessible car share as "life changing." One respondent explained, "I don't have a car here (too expensive) but would love to use an accessible vehicle to go on day trips and get out of the city." Several people also mentioned that accessible car share used to be more widely available in the Bay Area and expressed their desire to see better service return.

#### Bike Share

Only seven percent of respondents reported using standard bike share (either Bay Wheels or Jump). When asked about barriers to use, 63 percent of respondents cited the inaccessibility of the bikes and 33 percent were concerned about safety (see **Figure 8**). When asked about bike designs that would be accessible to them, 26 percent selected fully electric bikes, 17 percent selected bikes with electric assist, and 25 percent said that other adaptive cycles would be accessible for them. People also noted that they would rather have expanded access for work or errands than recreation. Notably, 60 percent indicated that they do not intend to use bike share regardless of accessibility.



**Figure 8.** Do any of the following limit your access to bike share?

Barriers to bike share use among all respondents.

When asked about their participation in accessible bike share programs, numbers were low, unsurprising given the low bicycle mode share in San Francisco. Only four percent had used accessible bikes offered in San Francisco and three percent used accessible bikes through Oakland's program. Nearly half of respondents were not aware of the accessible bike share options.

Furthermore, a number of people expressed doubt about the usefulness of this service for them. "I have not discovered a bicycle that I am able to use," one respondent wrote. Another explained, "I just...don't see this as a good option? It seems scary to be on a bike in SF, it is SO hilly. I have weak bones and it would only take one fall to cause a catastrophic injury." Others, however, expressed interest. Said one respondent, "My biggest hangup was that I've never learned how to ride a bike, disability has gotten in the way! A lot of people I know, including myself, hadn't heard of accessible bikes, and I'd hope that they become mainstream in these cities."

To increase bike share use among the disability community, respondents suggested increased community outreach and education. Several also noted safe bike lanes as instrumental to their ability to access bike share. Finally, respondents noted constraints of the existing accessible bike share program, as "there's no current option for commuting to work or running errands by bike."

#### Scooter Share

Slightly more people had used scooters than bike share, though at 10 percent of respondents, the share remains fairly low. By far the most common barriers identified were lack of physical access and safety concerns (see **Figure 9**).

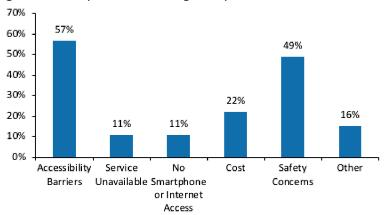


Figure 9. Do any of the following limit your access to scooter share?

Barriers to scooter share use among all respondents.

Furthermore, respondents indicated that dockless mobility devices were responsible for additional accessibility challenges. Seventy four percent of respondents had experience with bike share and/or scooters blocking their path of travel and 67 percent reported at least one close call with a scooter rider on the sidewalk (see **Figure 10**). Only 16 percent indicated that bikes or scooters had *not* blocked their access to the street or sidewalk.

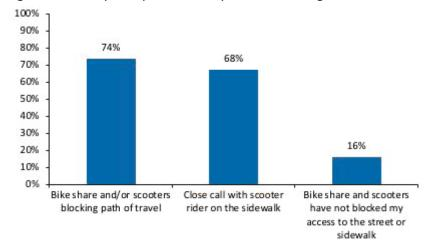


Figure 10. Have you experienced any of the following with bike share or scooters?

In the open-ended response section, the most common sentiment expressed was the desire to remove scooters from sidewalks. While a few people shared their ideas for increasing scooter access for the disability community (seated scooters, three-wheeled scooters, integrated helmets), the majority were focused on eliminating the barriers introduced by scooters.

### Other Mobility Barriers

Throughout the survey, respondents shared barriers to using new mobility services that go beyond access to the vehicle or device itself. Respondents noted that uneven or broken sidewalks and missing curb ramps make it difficult to reach a new mobility vehicle or device. Additionally, respondents noted that these deficits in accessible transportation infrastructure require attention for their own sake, as navigating public space remains inaccessible for some. In the final open-response question about general hopes for the future of accessible transportation, several people expressed apprehension that new mobility services would be prioritized over transit and pedestrian accessibility. As someone shared, "we can't just invest time and money in forcing private services to \*comply with federal and state laws\* to the detriment of public transit." This sense of a larger transportation picture was present throughout the survey results, as was a frustration with long-term accessibility issues. As one respondent expressed, "Please enforce the ADA! It's been almost 30 years and the ADA is still in "transition" -- this is ridiculous!"

### Discussion

As reflected in the survey findings, people with disabilities have diverse experiences and differing access needs. While many disabled people have used at least one form of new mobility, barriers remain substantial and go beyond physical access. In particular, respondents cited affordability and safety as key concerns. The disability community has lower incomes than the general population, and therefore accessible services must include affordable options, or the "accessible" transportation services will in practice only be accessible to a small population of high-income disabled individuals. Safety concerns, meanwhile, align with concerns of the general public (City of Santa Monica, 2019), but also likely reflect that disabled people are more vulnerable to new mobility-related safety risks such as traffic fatalities (Kraemer and Benton, 2015) and driver sexual assault (Shapiro, 2018).

Additionally, perceptions and experiences vary somewhat between people with different disabilities. This is unsurprising: what is accessible to a blind person may not be accessible to a wheelchair user, and vice versa. As survey respondents expressed, offering a range of adaptive options and working with the disability community to test accessibility are important steps in making new transportation options available for people with disabilities.

Furthermore, the survey findings indicate that some form of on-demand accessible vehicle travel is important for the mobility of many disabled people. This finding tracks with data from the National Household Travel Survey, which indicates that people with disabilities are most likely to travel as a passenger in a vehicle (NHTS, 2017). Moreover, the availability of San Francisco ramp taxis has decreased in recent years, leaving a gap in accessible vehicle transportation (J. Lehman, personal communication, January 3, 2020). Many respondents noted that they take a variety of modes, including transit, but indicated that the ability to access vehicle travel when necessary is important for them. Private vehicles provide benefits that transit cannot, such as flexibility of time and space, and disabled people would like access to these benefits.

In comparison with vehicle travel, people with disabilities are less interested in bike share and scooters. This finding squares with the overall mode share of bikes and scooters; in cities built for private vehicle travel, the general public is also less interested in bike share and scooters than in automobility. Still, the survey results indicate that these modes could be valuable options for some disabled individuals, especially if the adaptive options enable people to take one-way trips. The lower demand for micromobility may also reflect the

difficulty of imagining accessible options that are not yet widely available. As disabled people gain access to three-wheeled scooters, electric tricycles, and other forms of adaptive micromobility, interest may increase.

Perhaps more urgently needed than accessible micromobility options, however, are interventions to prevent bikes and scooters from harming disabled pedestrians. The overwhelming majority of survey respondents reported experience with bikes and scooters creating accessibility barriers, either by blocking the path of travel or through sidewalk riding. In addition to the logistical problem that an incorrectly parked or ridden scooter presents, respondents also explained that these experiences make them feel less welcome and less safe in public space. While some transportation planners and researchers have indicated that they believe this problem is overstated (Brown et al., 2020), safe and unimpeded access to the path of travel is clearly a major priority of people with disabilities in San Francisco.

Finally, many respondents expressed their frustration with transportation barriers that predate new mobility. Some barriers, like broken sidewalks and missing curb ramps, are both problems in and of themselves and also preclude new mobility use, even if adaptive options were available. After all, someone cannot reach an adaptive scooter if the sidewalks in their communities do not have curb ramps. Other respondents cited lack of seating at transit stops and along sidewalks and overcrowded Muni buses as barriers to nominally accessible transportation services. As planners discuss new transportation services, they should not forget that traditional transportation modes remain inaccessible for many.

Ultimately, it is not surprising that some disabled people are hesitant to try services that were launched without accessible options, and whose providers frequently battle with civil rights organizations over legal obligations to the disability community. As disability rights advocate Fiona Hinze notes, the fights over new mobility are arguments the disability community thought they settled nearly 30 years ago with the passage of the Americans with Disabilities Act (F. Hinze, personal communication, February 22, 2019). Yet despite some reservations about new mobility services, many respondents were optimistic about the potential for increased accessibility. The survey findings indicate that accessible new mobility services could play an important role for disabled individuals and help fill gaps left by traditional transportation options. So far, however, that potential is mostly unrealized.

## Policy Recommendations

# Continue advocating for more effective TNC WAV regulations at the state level

Because on-demand vehicle transportation is the most widely desired form of new mobility, improving TNC WAV service is a high priority. Cities like San Francisco should continue advocating through the CPUC's current SB 1376 rulemaking for more rigorous TNC WAV regulations that will provide equivalent service to wheelchair users as soon as possible. This requires adopting service standards for availability and wait times that are equivalent to the experience of the general public, and for data sharing requirements that ensure transparency on how fees collected from the public are being used to provide and improve TNC WAV service. The rulemaking process is ongoing, but concerns remain about the program's effectiveness. City government should stay involved and intervene if necessary.

Additionally, because the rulemaking process has been so opaque, SFMTA should consider sharing milestones and opportunities to provide feedback with the San Francisco disability community.

Furthermore, San Francisco should continue to press the CPUC to address disability discrimination on the standard TNC platforms. As a starting point, the CPUC should investigate disability-related discrimination claims from TNC passengers and make their findings publicly available. Additionally, the CPUC could compel TNCs to pay drivers a bonus for each trip where they transport users with mobility devices and/or service animals, creating an incentive to serve disabled users. San Francisco should also advocate for better driver education across service types, especially with regard to non-apparent disabilities.

Furthermore, SB 1376 provides a model that San Francisco could apply to other new mobility services under its purview, such as scooters. Fees from inaccessible micromobility trips could be used to help fund accessible transportation.

Finally, San Francisco should continue its ramp taxi incentive program, which provides financial benefits and priority airport access to drivers who serve wheelchair users. The program, which includes additional incentives for night time service and service in outlying areas, expands on-demand vehicle access in San Francisco.

In order to meet the need for timely service, SFMTA should consider expanding these incentives to ensure that wait times are reasonable. Additionally, because cost is also a major barrier, the service could be free or low-cost to participants in the Free Muni program—again, partially funded by fees on comparable yet inaccessible trips. Taxi subsidies are already available through the paratransit program and can be used for ramp taxis as well.

### Address the problem of scooters and bicycles on sidewalks

Because 74 percent of respondents reported scooters and/or bike share blocking their path of travel, and the open-ended responses so frequently noted this as a concern, new mobility companies need stronger incentives to keep sidewalks clear.

Some of San Francisco's policies here have proven effective and should be continued. Most notably, the SFMTA saw a decrease in sidewalk requests through San Francisco's 311 system after requiring a "lock-to" device on scooters. This, along with a simultaneous expansion of bike racks paid for by the scooter companies, has prompted many riders to park scooters correctly, locking their upright scooters to racks. These policies should remain in place.

Despite those interventions, however, people with disabilities still report that their access to sidewalks is impeded. San Francisco should consider placing additional requirements on the micromobility companies to increase user accountability, such as mandatory user fines for incorrect parking. Without a blanket fee policy, these companies have few incentives to penalize or remove users for poor behavior.

San Francisco could also pilot other options for encouraging better user behavior, including drop zones. Drop zones have been effective in other city neighborhoods with a high volume of scooters, such as Venice Beach in Los Angeles (Reynolds, 2019), and might be effective in neighborhoods such as the Financial District and SoMa. Under a drop zone system, micromobility companies deploy their devices in specifically marked areas every morning, and users are encouraged to leave their device in a drop zone at the end of their trip.

San Francisco could also consider a valet model in select high-use areas, where micromobility staff help riders rent devices and provide in-person guidance on riding and parking requirements.

## Build safer active transportation infrastructure to decrease conflicts between modes and make public space safer for vulnerable pedestrians

People with disabilities reported safety concerns with new mobility services, especially bike share and scooter share. Therefore, adaptive bikes and scooters, while important, are not enough to make these modes accessible. People are more likely to use alternative transportation in areas with safer infrastructure, and fewer collisions occur on streets where each mode has a designated space. As mentioned previously, several respondents specifically called for bike lanes and other safety interventions in their open-ended answers. Building protected bike lanes and wider sidewalks will increase safety among disabled road users, and will enable scooter and bike share riders (disabled and non-disabled) to use their devices without impeding pedestrian space.

In May 2019, San Francisco Mayor London Breed called for 20 additional miles of protected bike lanes over the following two years (Rodriguez, 2019). This directive provides a valuable opportunity for active transportation planners to conduct more extensive outreach to the disability community and to ensure their bike lane projects improve accessibility for disabled travelers. In addition to consulting existing resources (such as Walk San Francisco's *Getting to the Curb*, 2019), SFMTA should continue its recent practice of conducting project site visits with people who have various disabilities. To incentivize participation and provide compensation for their knowledge, SFMTA should consider paying site visit attendees a stipend. By gathering first-hand feedback on the challenges of a particular project site, planners will be better equipped to design accessible infrastructure.

### Conclusion

Thirty years after the Americans with Disabilities Act, people with disabilities still report significant difficulty accessing transportation. New mobility services, billed as "the future of transportation" by some starry-eyed transportation planners, risk excluding disabled people almost entirely, despite stated interest from the disability community. People with disabilities are cautiously optimistic about some new mobility services but require additional policy interventions from cities, states, and the federal government in order to access these modes.

San Francisco has been ahead of most cities on accessibility issues (SFMTA, 2017), but substantial work remains. By working with the State of California to take the civil rights of people with disabilities seriously, San Francisco can offer safe, affordable, accessible transportation for all of its residents and visitors, regardless of disability.

### Dreams for the Future of Accessible Transportation

The final question of the survey asks broadly about the respondent's hopes for the future of accessible transportation in San Francisco. To let these voices speak for themselves, I conclude with some of the responses received.

"Please put benches on every block. Often I'm forced to take a car because there is no place to sit and rest for those of us who can walk but not very well."

"Need more seating on transit and more awareness around invisible disabilities."

"Make it free."

"More accessible variety of transportation. Engagement of the disability community in all transportation planning processes. Keep the scooters, bike shares off the sidewalks!"

"Streamlined access to multiple options that looks and feels closer to how abled people use them. Fewer hoops to jump through."

"Paratransit needs a reboot. I would really like for paratransit vans to become on demand using technology to track on time performance."

"I hope there is more knowledge around various types of disabilities, more empathy and understanding how to treat each other equally regardless of any factor that makes us different from one another, so people with disabilities of all conditions can safely and easily commute and live as independently and affordably as possible."

"Focus on improving mass transit. It is better for low income folks, it is better for improving traffic conditions, it is better for the environment. Stop trying to privatize a public good that is supposed to be accessible to all. Make every Muni stop accessible with a raised platform. That's what would most improve my ability to navigate San Francisco."

"If we expand powered scooters and bikes to adaptive use, please make charging stations available to all adaptive devices. I would love to be able to charge my power wheelchair, but it is difficult to find a place which allows this."

"The gig economy has perpetuated the exploitation of non-unionized laborers, dissolving any possibility of value unification that is typically instilled within a company/collective. My hope is for an increase in standards across the board via unionized, accessible transit—all designed by disabled neurodivergent femme folk, of course. :)"

"Due to overcrowding, Muni has become increasingly "inaccessible" to me. Rideshare has been tremendously helpful, but I recognize that they are not accessible to everyone (in particular wheelchair users)."

"I would like a wheelchair repair shop where people can get a chair (manual and electric) fixed immediately or where people can get a loaner similar to their current mode (like a loaner car when your car is in the shop). This could be a wheelchair maker space where people could learn to fix their own or others chair(s). This could be a space where other mobility devices could be accessed."

"I can envision a more accessible, more walkable city less dependent on car transportation, with better public transit options and a wide range of mobility options. It exists elsewhere, so there's no good reason why it can't here other than "the economy" and cultural expectations of vehicle ownership."

"I'd like to be more independent. Having accessible affordable transportation helps me do that."

"San Francisco seems to be shifting away from being a city that desperately needs cars! I've grown up here my whole life, and it's been exciting to see progress on accessible transportation, and I can only hope that we aim towards the endgame of accessible meaning accessible to everyone, of any ability/age, free of charge, rather than the endgame of accessible meaning accessible to the people with the right paperwork and money. <3"

## Appendix A: Survey Sample

Table 1. Disability/Disabilities of Respondents

Physical disability	75%
Sensory disability	29%
Mental health disability	39%
Developmental disability	16%
Chronic condition	32%
Other	8%

Table 2. Gender of Respondents

Female	66%
Male	21%
Non-binary	15%
Transgender	7%
Other	0%

Table 3. Age of Respondents

18-24 years old	9%
25-34 years old	23%
35-44 years old	12%
45-54 years old	18%
55-64 years old	14%
65-74 years old	14%
75 years or older	10%

Table 4. Race of Respondents

Asian and/or Pacific Islander	17%
Black and/or African American	11%
Hispanic and/or Latinx	8%
Middle Eastern and/or North African	1%
Native American	3%
White	66%
Other	5%

#### **Table 5.** Household Income of Respondents

Less than \$25,000	39%
\$25,000 to \$34,999	7%
\$35,000 to \$49,999	10%
\$50,000 to \$74,999	18%
\$75,000 to \$99,999	7%
\$100,000 to \$149,999	10%
\$150,000 or more	10%

#### Table 6. Smartphone Ownership of Respondents

Yes	88%
No	12%

## Appendix B: Survey Distribution List

Bay Area Association of Disabled Sailors

Bay Area Outreach & Recreation Program (BORP)

Bayanihan Equity Center

California Alliance for Retired Americans

California Foundation for Independent Living Centers

Canon Kip

Disability Justice Culture Club

Disability Rights Education and Defense Fund

Disability Visibility Project

East Bay Center for the Blind

Guide Dogs for the Blind

Independent Living Resource Center San Francisco

LightHouse for the Blind

Mayor's Office on Disability

Multimodal Accessibility Advisory Committee

Oakland Department of Transportation

Paratransit Coordinating Council

Rooted in Rights

SF Paratransit

**SOMA Philipinas** 

San Francisco Coalition on Homelessness

San Francisco Municipal Transportation Agency

Senior and Disability Action

South of Market Community Action Network (SOMCAN)

The Arc San Francisco

Universal Design Memes for Accessibility Oriented Teens

World Institute on Disability

## Appendix C: Survey Instrument

#### <u>Survey of People with Disabilities and New Mobility in San Francisco</u>

People with any type of disabilities who regularly travel through or within San Francisco and who are 18 years or older are invited to take part in this UCLA research study.

This survey will take approximately 10 minutes to complete. You can submit your answers anonymously or enter your email address or phone number at the end of the survey for the opportunity to win a \$50 Safeway gift card.

Are you 18 years or older? ☐ Yes ☐ No
Do you regularly travel through or within San Francisco?  ☐ Yes ☐ No
Do you have a disability or disabilities (includes chronic conditions, mental illness, and functional limitations)?  Yes No
If you answered Yes to the above 3 questions: You are eligible to complete the survey. Please read the following research information
RESEARCH INFORMATION Perceptions of New Mobility Among People with Disabilities in San Francisco
WHY IS THIS RESEARCH BEING DONE? This research is being conducted to understand how people with disabilities in San Francisco perceive and experience new mobility services, such as ride hail (Lyft and Uber), bike share, scooter share, and car share. The information from this survey will be

used to help the San Francisco Municipal Transportation Agency better plan to meet

your transportation needs.

Madeline Ruvolo (Master's Student) and Professor Evelyn Blumenberg (Faculty Advisor) from the Department of Urban Planning at the University of California, Los Angeles are conducting this research study. Your participation is voluntary.

#### WHAT SHOULD I CONSIDER BEFORE PARTICIPATION?

There are few anticipated risks or discomfort associated with this study. If you have privacy concerns, you can complete this survey without submitting your contact information. If you would like to be part of a raffle prize drawing for the chance to win a

\$50 Safeway gift card, you can submit your email address or phone number at the end of the survey. Participation in the study is not required in order to participate in the raffle.

If you have questions, have technical issues, or need an alternative format of the survey

(like a print version or to take the survey by phone), contact Madeline Ruvolo at mruvolo@ucla.edu. If you have questions for the faculty advisor, contact Professor Evelyn Blumenberg at eblumenb@ucla.edu. If you have questions about your rights as a research participant or if you want to talk to someone other than the researchers, you

may contact the UCLA Office of the Human Research Protection Program by phone: (310) 206-2040; by email: participants@research.ucla.edu or by mail: Box 951406, Los Angeles, CA 90095-1406.

#### WHAT ARE MY RIGHTS IF I TAKE PART IN THIS STUDY?

- You can choose whether or not you want to be in this study, and you may withdraw your consent and discontinue participation at any time.
- Whatever decision you make, there will be no penalty to you, and no loss of benefits to which you were otherwise entitled.
- You may refuse to answer any questions that you do not want to answer and still participate in the survey.

#### Part I: Perceptions of New Mobility

These questions ask about your feelings toward new mobility services (Uber/Lyft, electric scooters, bike share, and car share).

1) What type of impact do new mobility services (Uber/Lyft, electric scooters, bike

Franci Ver Sor No	car share) currently have on your ability to travel within or to/from San sco? Ty positive impact The mewhat positive impact The mewhat negative impact The mewhat negative impact Ty negative impact
could Ver Sor No	at type of impact do you think driverless cars or other new transportation options have on your ability to travel in the future?  Ty positive impact  mewhat positive impact  impact  mewhat negative impact  ry negative impact
☐ Ver☐ Sor☐ Net☐ Not	w willing would you be to ride as a passenger in an accessible driverless vehicle?  Ty willing  The weak willing
service Ver Sor Sor	ry comfortable mewhat comfortable
scoote  Yes  No	you support San Francisco allowing new mobility services (Uber/Lyft, electric ers, bike share, car share) if they're required to be accessible?
6) Wo	uld you support a new mobility service in San Francisco that is not accessible if it

provided enhanced funding for an accessible service (such as ramp taxis)?  Yes  No
□ Undecided
Part II: Experiences with New Mobility The following questions ask about your experiences with new types of transportation services.
7) Ride Hail:
a) Have you used a ride hailing service, such as Uber or Lyft (not including wheelchair accessible vehicles such as UberWAV or Lyft Access)?  Yes No
b) Do any of the following limit your access to Uber and Lyft (not including wheelchair accessible vehicles such UberWAV or Lyft Access)?  [select all that apply]  The vehicles cannot accommodate my physical and/or sensory needs  Service not available where I live or travel  I do not have a smartphone or internet access  I cannot afford it  I am concerned about safety  Wait times are too long  Experience with driver terminating or refusing ride in response to my disability or service animal  Other:
c) Have you used a wheelchair accessible ride hail service, such as UberWAV or Lyft Access?  Yes  No
d) Do any of the following limit your access to wheelchair accessible ride hail (UberWAV or Lyft Access)? [select all that apply]  The vehicles cannot accommodate my physical and/or sensory needs

Service not available where I live or travel I do not have a smartphone or internet access I I cannot afford it			
		☐ I am concerned about safety	
		☐ Wait times are too long	
☐ Experience with driver terminating or refusing ride in response to	my disability or		
service animal			
☐ Other:			
e) What do you think would increase access to ride hail for people w	vith disabilities?		
8) Bike Share: a) Have you used bike share (e.g. Ford GoBike / Bay Wheels or Jump including the adaptive bike share program?  Yes No	), not		
b) Do any of the following limit your access to bike share services?  [select all that apply]  The bikes cannot accommodate my physical and/or sensory need Service not available where I live or travel  I do not have a smartphone or internet access  I cannot afford it  I am concerned about safety  Other:	is		
<ul> <li>c) Which vehicle design features would improve your access to bike [select all that apply]</li> <li>□ Electric assist pedaling</li> <li>□ Fully electric bikes that require no pedaling</li> <li>□ Other adaptive cycles</li> <li>□ I do not intend to use bike share even if it were accessible to me</li> </ul>	share?		
d) Have you used any of the accessible bicycles at the Bay Wheels poin San Francisco or Oakland? [select all that apply]  • Yes, in San Francisco	op-up events		

☐ Yes, in Oakland	
<ul><li>□ No</li><li>□ I was not aware of these accessible bike share events</li></ul>	
e) What do you think would increase access to bike share for people with disabilities?	
9) Scooter Share: a) Have you used scooter share (such as Scoot, Spin, Jump, or Lime)?  I Yes	
□ No	
b) Do any of the following limit your access to scooter share services? [select all that apply]	
☐ The scooters cannot accommodate my physical and/or sensory needs ☐ Service not available where I live or travel	
☐ I do not have a smartphone or internet access	
☐ I cannot afford it	
<ul><li>□ I am concerned about safety</li><li>□ Other:</li></ul>	
c) Have you experienced any of the following with bike share or scooters? [select all that apply]	
<ul> <li>□ Bike share and/or scooters blocking my path of travel</li> <li>□ Close call with scooter rider on the sidewalk</li> </ul>	
☐ No, bike share and scooters have not blocked my access to the street or sidewalk	
d) What do you think would increase access to scooter share for people with disabilities?	
10) Car Share:	
a) Have you used car share?  ☐ Yes	

□ No
b) If Yes: Which types have you used? [select all that apply]  Dedicated parking car share (such as ZipCar)  Free floating car share (such as GIG and Car2Go)  Peer-to-peer car share (such as Turo)  None of the above
c) Do any of the following limit your access to car share? [select all that apply]  The vehicles cannot accommodate my physical and/or sensory needs  Service not available where I live or travel  I do not have a smartphone or internet access  I cannot afford it  I am concerned about safety  Other:
d) What do you think would increase access to car share for people with disabilities?
Part III: Priorities for Future Mobility Options These questions ask you to think about current and future transportation scenarios.
11) Setting aside new mobility for a moment, think about the current types of transportation you use, which might include public transit, walking/rolling, taxis, a personal vehicle, a personal bicycle, etc. How would you categorize your current access to transportation?
☐ I find it very easy to get around using existing transportation options ☐ I find it somewhat easy to get around using existing transportation options ☐ I find it neither easy nor difficult to get around using existing transportation options
☐ I find it somewhat difficult to get around using existing transportation options☐ I find it very difficult to get around using existing transportation options
12) Which statement is more accurate?  ☐ I care most about having accessible options for each new transportation mode (ride hail, bike share, scooter share, car share)

Lare most about having good transportation that is accessible for me, even if I can't access every single mode
13) Which of these new mobility services would be most useful for your daily life?  ☐ Accessible on-demand vehicle transportation (ride hail or taxis) with wait times o 15 minutes or less
☐ Car share vehicles with a variety of accessible options (wheelchair accessible
driver's seat, hand and foot controls for brake and accelerator, wheelchair
accessible passenger space, fold out ramps for wheelchair, etc.)
☐ Scooter share with a variety of accessible options (more than 2 wheels, a seat,
wheelchair attachment, wider base, etc.)
☐ Bike share with a variety of accessible options (electric pedal assist, fully electric,
three-wheeled cycles, adaptive hand cycles, etc.)  ☐ Other:
14) Which of these bike share models would be most useful for you?
☐ Expanded access to bike share for recreation purposes
☐ Expanded access to bike share for travel to work, school, appointments, or running errands
☐ Neither: I do not intend to use bike share even if it were accessible to me
Welther. I do not intend to use blike share even in it were accessible to me
Part IV: Demographic Information
These questions are optional, but responses are strongly encouraged.
15) Which disabilities do you have? [select all that apply]
☐ Physical disability (ex. Difficulty walking, using arms or hands, limited stamina)
☐ Sensory disability (ex. Blindness, Deafness, sensitivity to noise or light)
☐ Mental health disability (ex. depression, anxiety, schizophrenia, bipolar
disorder)
☐ Developmental disability (ex. Autism, learning disability, ADHD)
☐ Chronic condition (ex. Multiple sclerosis, Crohn's disease)
□ Other:
16) Do you use any of the following mobility devices? [select all that apply]
☐ Manual wheelchair
□ Power wheelchair
☐ Personal motorized scooter
□ Walker

☐ Cane
☐ Crutches
☐ Other:
☐ None of the above
17) Do you own a smartphone?
☐ Yes
□ No
18) What is your gender? [select all that apply]
☐ Female
☐ Male
☐ Non-binary
☐ Transgender
□ Other:
19) What is your age?
☐ 18-24 years old
□ 25-34 years old
□ 35-44 years old
☐ 45-54 years old
☐ 55-64 years old
☐ 65-74 years old
☐ 75 years or older
20) What is your race and/or ethnicity? [select all that apply]
Asian and/or Pacific Islander
☐ Black and/or African American
☐ Hispanic and/or Latinx
Middle Eastern and/or North African
☐ Native American
☐ White
☐ Another race or ethnicity:
21) What is your relationship to San Francisco? [select all that apply]
<ul> <li>What is your relationship to San Francisco: [select all that apply]</li> <li>I live in San Francisco</li> </ul>
□ I work in San Francisco

☐ I attend school in San Francisco
☐ I run errands and/or attend appointments in San Francisco
☐ I socialize in San Francisco
☐ Other:
22) What is your home zip code?
23) What is the total annual income (before taxes) of everyone in your household?
☐ Less than \$25,000
□ \$25,000 to \$34,999 □ \$35,000 to \$40,000
□ \$35,000 to \$49,999 □ \$50,000 to \$74,999
□ \$75,000 to \$99,999
□ \$100,000 to \$149,999
□ \$150,000 or more
23) How many people are in your household?
<b>□</b> 2
<b>□</b> 3
<b>□</b> 4
<b>□</b> 5
<b>□</b> 6+
24) Finally, is there anything else you'd like to share about your hopes for the future of
accessible transportation in San Francisco?
<del></del>

Thank you for your participation in this survey. If you'd like to be entered into a prize drawing for the opportunity to win a \$50 Safeway gift card and/or if you want to receive

updates about this survey, please provide your email address or phone number here. Your contact information will be stored separately from your survey responses.

Email address:
Phone number:
Select all that apply:
I would like to receive updates about the survey
☐ I would like to enter the raffle

### References

- ADA Amendments Act of 2008. (n.d.). U.S. Equal Employment Opportunity Commission. https://www.eeoc.gov/statutes/ada-amendments-act-2008
- The ADA & Accessible Ground Transportation (n.d.). ADA National Network. https://adata.org/factsheet/ADA-accessible-transportation
- Bay Wheels. (n.d.). San Francisco Municipal Transportation Agency.

  <a href="https://stats.sfmta.com/t/public/views/FordGoBike/BikeShareStationbyStation?iframeSizedToWindow=true&:embed=y&:showAppBanner=false&:display\_count=no&:showVizHome=no#3">https://stats.sfmta.com/t/public/views/FordGoBike/BikeShareStationbyStation?iframeSizedToWindow=true&:embed=y&:showAppBanner=false&:display\_count=no&:showVizHome=no#3</a>
- Brown, A. (2019, August 13). Adaptive Bike Share Update. *San Francisco Municipal Transportation Agency*. <a href="https://www.sfmta.com/blog/adaptive-bike-share-update">https://www.sfmta.com/blog/adaptive-bike-share-update</a>
- Brumbaugh, S. (2018). Travel Patterns of American Adults with Disabilities. *Bureau of Transportation Statistics*.

  <a href="https://www.bts.gov/sites/bts.dot.gov/files/docs/explore-topics-and-geography/topics/pass-enger-travel/222466/travel-patterns-american-adults-disabilities-9-6-2018.pdf">https://www.bts.gov/sites/bts.dot.gov/files/docs/explore-topics-and-geography/topics/pass-enger-travel/222466/travel-patterns-american-adults-disabilities-9-6-2018.pdf</a>
- Brinklow, Adam. (2017, April 6). BART Hit with Class Action Suit for Broken Escalators. *Curbed SF*. <a href="https://sf.curbed.com/2017/4/6/15205374/bart-sued-escalators-disability-rights">https://sf.curbed.com/2017/4/6/15205374/bart-sued-escalators-disability-rights</a>.
- Brown, L. Definitions. (n.d.). https://www.autistichoya.com/p/definitions.html
- Brown, L. (2011). Identity-First Language. *Autistic Self Advocacy Network*. https://autisticadvocacy.org/about-asan/identity-first-language/
- Bowen, A. (2019, February 19). Disability Lawsuit Targets San Diego Over Dockless Scooters. *KPBS Public Media*. https://www.kpbs.org/news/2019/feb/19/disability-ada-lawsuit-dockless-scooters-lime-bird
  - https://www.kpbs.org/news/2019/feb/19/disability-ada-lawsuit-dockless-scooters-lime-bird/?fbclid=lwAR2JVmdlfRMh1mz9PkxQrX9Aa6BcFfbqZrNguCh9fxK5YmfdB8HU7Pp3JJ8
- Chiland, E. (2020, March 2). Where did all of LA's scooters go? *Curbed LA*. https://la.curbed.com/2020/3/2/21157764/scooters-los-angeles-where-rides
- Cochran, A. (2020, April 21). Pandemic Underscores Difficulties Accessing Transportation for People with Disabilities. *Streetsblog California*.

  <a href="https://cal.streetsblog.org/2020/04/21/pandemic-underscores-difficulties-accessing-transportation-for-people-with-disabilities/">https://cal.streetsblog.org/2020/04/21/pandemic-underscores-difficulties-accessing-transportation-for-people-with-disabilities/</a>
- Cochran, A. and Chatman, D. (2019). Demand for On-Demand: Use of Conventional Taxis and App-Based Ridehailing Services by Adults with Disabilities.

- Cokley, R. (2019, October 15). 10 Disability Policy Questions Every Presidential Candidate Should Answer. *Center for American Progress*.

  <a href="https://www.americanprogress.org/issues/disability/news/2019/10/15/475859/10-disability-policy-questions-every-presidential-candidate-answer/">https://www.americanprogress.org/issues/disability/news/2019/10/15/475859/10-disability-policy-questions-every-presidential-candidate-answer/</a>
- Conway, M. W., Salon, D., & King, D. A. (2018). Trends in Taxi Use and the Advent of Ridehailing, 1995–2017: Evidence from the US National Household Travel Survey. *Urban Science*, 2(3), 79. <a href="https://doi.org/10.3390/urbansci2030079">https://doi.org/10.3390/urbansci2030079</a>
- Feeley, C. (2009). Evaluating the Transportation Needs and Accessibility Issues for Adults on the Autism Spectrum in New Jersey.
- Flamm, M. (2018, April 13). Uber, Lyft and Via sue to block wheelchair-accessibility mandate.

  Crain's New York Business.

  <a href="https://www.crainsnewyork.com/article/20180413/NEWS/180419917/uber-lyft-and-via-sue-to-block-wheelchair-accessibility-mandate">https://www.crainsnewyork.com/article/20180413/NEWS/180419917/uber-lyft-and-via-sue-to-block-wheelchair-accessibility-mandate</a>
- Getting to the Curb: A Guide to Building Protected Bike Lanes That Work for Pedestrians. (December 2019). Walk San Francisco.

  <a href="https://walksf.org/wp-content/uploads/2019/12/getting-to-the-curb-report-final-walk-sf-2019.pdf">https://walksf.org/wp-content/uploads/2019/12/getting-to-the-curb-report-final-walk-sf-2019.pdf</a>
- Governor Signs Senator Hill's TNC Access for All Act and Legislation to Increase the Property Tax

  Exemption for Nonprofits Providing Affordable Housing. (2018, September 22). Senator Jerry
  Hill.

  <a href="https://sd13.senate.ca.gov/news/2018-09-22-governor-signs-senator-hills-tnc-access-all-act-and-legislation-increase-property">https://sd13.senate.ca.gov/news/2018-09-22-governor-signs-senator-hills-tnc-access-all-act-and-legislation-increase-property</a>
- Grisé, E., Boisjoly, G., Maguire, M., & El-Geneidy, A. (2019). Elevating access: Comparing accessibility to jobs by public transport for individuals with and without a physical disability. *Transportation Research Part A: Policy and Practice*, 125, 280–293. <a href="https://doi.org/10.1016/j.tra.2018.02.017">https://doi.org/10.1016/j.tra.2018.02.017</a>
- Guidelines for Accessible Building Blocks for Bicycle Facilities. (2017). San Francisco Municipal Transportation Agency.

  <a href="https://www.sfmta.com/sites/default/files/reports-and-documents/2017/11/2203-2014093">https://www.sfmta.com/sites/default/files/reports-and-documents/2017/11/2203-2014093</a>

  O buildingblocksfinal.pdf
- Huston, E. (2020, May 17). Lyft corners temporary bikeshare monopoly in San Francisco. The San Francisco Examiner.
   <a href="https://www.sfexaminer.com/news/lyft-corners-temporary-bikeshare-monopoly-in-san-francisco/">https://www.sfexaminer.com/news/lyft-corners-temporary-bikeshare-monopoly-in-san-francisco/</a>
- Kafer, A. Feminist, Queer, Crip. Indiana University Press, 2013.

- Keeling, B. (2018, April 5). Everything you need to know about the great electric-scooter takeover of San Francisco. Curbed SF. <a href="https://sf.curbed.com/2018/4/5/17202690/electric-scooters-san-francisco-facts-info-how-to-purple-based-ba
- Khalid, A. (2019, July 19). Lyft expands wheelchair accessible rides in LA and SF. *Engadget*. <u>https://www.engadget.com/2019-07-09-lyft-expands-wheelchair-accessible-rides-in-la-and-sf.html</u>
- Kraemer, J. D., & Benton, C. S. (2015). Disparities in road crash mortality among pedestrians using wheelchairs in the USA: Results of a capture–recapture analysis. *BMJ Open, 5*(11), e008396. https://doi.org/10.1136/bmjopen-2015-008396
- Litman, T. A. (2020). Evaluating Accessibility For Transport Planning. *Victoria Transport Policy Institute.*<a href="https://www.vtpi.org/access.pdf">https://www.vtpi.org/access.pdf</a>
- Lubin, A., & Deka, D. (2012). Role of Public Transportation as Job Access Mode: Lessons from Survey of People with Disabilities in New Jersey. *Transportation Research Record*, 2277(1), 90–97. <a href="https://doi.org/10.3141/2277-11">https://doi.org/10.3141/2277-11</a>
- Ong, P. M., & Miller, D. (2005). Spatial and Transportation Mismatch in Los Angeles. *Journal of Planning Education and Research*, 25(1), 43–56. https://doi.org/10.1177/0739456X04270244
- Park, D. C., Radford, J. P., & Vickers, M. H. (1998). Disability studies in human geography. *Progress in Human Geography*, 22(2), 208–233. <a href="https://doi.org/10.1191/030913298672928786">https://doi.org/10.1191/030913298672928786</a>
- Reed, R. (2016). Disability Rights in the Age of Uber: Applying the Americans with Disabilities Act of 1990 to Transportation Network Companies. *Georgia State University Law Review*, 33, i–552.
- Reynolds, S. (2019, August 7). Addressing Dockless Mobility Oversaturation. http://clkrep.lacity.org/onlinedocs/2017/17-1125\_rpt\_DOT\_08-22-2019.pdf
- Rodriguez, J. F. (2019, June 3). SF to streamline approvals for protected bike lanes, other safety improvements. *The San Francisco Examiner*.

  <a href="https://www.sfexaminer.com/the-city/sf-to-streamline-approvals-for-protected-bike-lanes-other-safety-improvements/">https://www.sfexaminer.com/the-city/sf-to-streamline-approvals-for-protected-bike-lanes-other-safety-improvements/</a>
- Rogers, B. (2015). The Social Costs of Uber. University of Chicago Law Review Dialogue, 82, 85–102.
- Rosenbloom, S. (2007). *Transportation Patterns and Problems of People with Disabilities*. National Academies Press (US). <a href="https://www.ncbi.nlm.nih.gov/books/NBK11420/">https://www.ncbi.nlm.nih.gov/books/NBK11420/</a>
- Rudolph, K. (2015, May 18). "We Will Ride!" The Origin of the Disability Rights Movement in Denver. *Denver Public Library History*.

- https://history.denverlibrary.org/news/we-will-ride-origin-disability-rights-movement-denver-0
- Schneider, B. (2018, June 21). Why Little Vehicles Will Conquer the City. *CityLab*. <a href="https://www.citylab.com/transportation/2018/06/welcome-to-the-tiny-vehicle-age/563342//">https://www.citylab.com/transportation/2018/06/welcome-to-the-tiny-vehicle-age/563342//</a>
- Schmitt, A. (2019, January 22). Study: Uber and Lyft Caused U.S. Transit Decline. *Streetsblog USA*. <a href="https://usa.streetsblog.org/2019/01/22/study-uber-and-lyft-are-responsible-for-u-s-transit-decline/">https://usa.streetsblog.org/2019/01/22/study-uber-and-lyft-are-responsible-for-u-s-transit-decline/</a>
- Shapiro, J. (2018, January 8). The Sexual Assault Epidemic No One Talks About. NPR. <a href="https://www.npr.org/2018/01/08/570224090/the-sexual-assault-epidemic-no-one-talks-about">https://www.npr.org/2018/01/08/570224090/the-sexual-assault-epidemic-no-one-talks-about</a>
  ut
- Shared Micromobility in the U.S.: 2018. (2019). National Association of City Transportation Officials. https://nacto.org/shared-micromobility-2018
- Shared Mobility Pilot Program Summary Report. (November 2019). City of Santa Monica. https://www.smgov.net/uploadedFiles/Departments/PCD/Transportation/SantaMonicaSharedMobilityEvaluation\_Final\_110419.pdf
- Tinoco, Matt. (2018, January 4). Los Angeles isn't keeping up with a flood of requests to fix broken sidewalks. *Curbed LA*. <a href="https://la.curbed.com/2018/1/4/16829800/broken-sidewalks-repair-data">https://la.curbed.com/2018/1/4/16829800/broken-sidewalks-repair-data</a>.
- TNCs and Disabled Access (2019, April 26). San Francisco Municipal Transportation Agency.

  <a href="https://www.sfmta.com/sites/default/files/reports-and-documents/2019/05/tncs\_and\_disabled\_access\_report.pdf">https://www.sfmta.com/sites/default/files/reports-and-documents/2019/05/tncs\_and\_disabled\_access\_report.pdf</a>
- TNCs Today (June 2017). San Francisco County Transportation Authority. https://www.sfcta.org/sites/default/files/2019-02/TNCs\_Today\_112917\_0.pdf
- Transportation Update: Where We've Gone and What We've Learned. (2015). National Council on Disability.

  https://ncd.gov/rawmedia\_repository/862358ac\_bfec\_4afc\_8cac\_9a02122e231d.pdf
- U.S. Census Bureau (2017). Disability characteristics, 2013-2017 American Community Survey 5-year estimates.

  <a href="https://factfinder.census.gov/faces/tableservices/jsf/pages/productview.xhtml?pid=ACS\_17\_5YR\_S1810">https://factfinder.census.gov/faces/tableservices/jsf/pages/productview.xhtml?pid=ACS\_17\_5YR\_S1810</a>
- U.S. Department of Transportation, Federal Highway Administration, 2017 National Household Travel Survey. https://nhts.ornl.gov.

- Walker, A. (2017, September 25). Here's What the NYC Subway Map Looks like with Just Accessible Stations. *Curbed NY*. https://ny.curbed.com/2017/9/25/16363262/nyc-subway-accessible-stations-map.
- Wasfi, R. A., Levinson, D. M., & El-Geneidy, A. (2006). *Measuring the transportation needs of people with developmental disability*. <a href="http://conservancy.umn.edu/handle/11299/179821">http://conservancy.umn.edu/handle/11299/179821</a>
- Wright, S. (March 2020). Access Denied. *American Planning Association*. <a href="https://www.planning.org/planning/2020/mar/access-denied/">https://www.planning.org/planning/2020/mar/access-denied/</a>
- Yue, F. (2019, August 13). Electric scooters: Love or hate them? Here's what you need to know. *USA TODAY*.
  - https://www.usatoday.com/story/tech/2019/08/13/why-scooters-become-popular-and-controversial/1620357001/