

# **Taxi Quarterly Meeting**

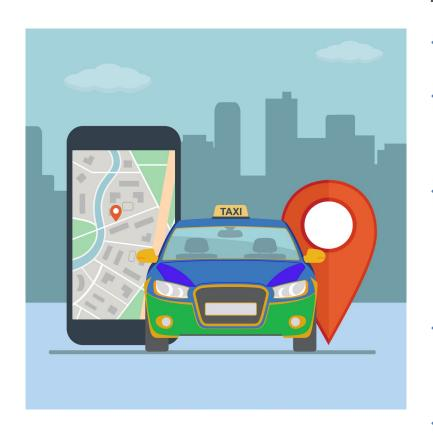
May 14, 2025



# **Agenda**

- 1. Taxi Upfront Fare Pilot:
  - Review metrics
  - Next steps: request SFMTA Board approval for permanent program
- 2. Third-Party Wheelchair Accessible Vehicle (WAV) trips
- 3. Taxi Trip Data on DataSF
- 4. SFMTA Announcements
  - Rules of Conduct for SF Paratransit Taxi
  - Taxi Medallion Annual Sworn Statement
  - Updated Taxi Vehicle Inspection Requirement

# **Taxi Upfront Fare Pilot**




### **Background**

- Launched November 2022
- Allows customers to book and pay for a taxi trip in advance
- Pilot allows both upfront pricing for 1. Taxi Pilot Trips and 2. Third-Party Pilot Trips
- Pilot term extended by SFMTA Board until June 30, 2025
- SFMTA can issue interim guidance and rule changes as needed

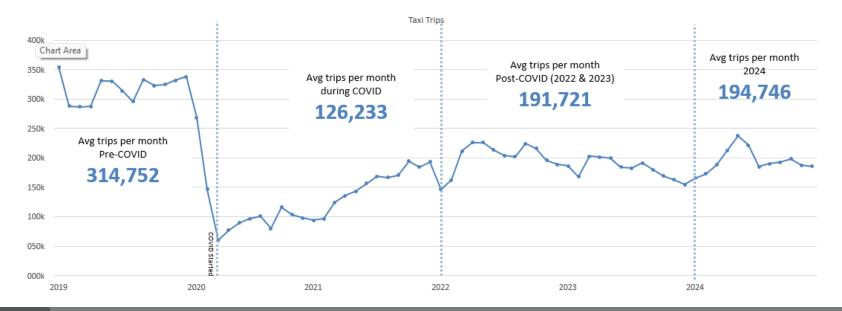
# **Upfront Fare Pilot Key Rules**

- Drivers may opt out of Third-Party Trips without any penalty
- Participants must send required data on all trips to SFMTA
- Apps must send SFMTA what the fare would have been by taxi meter
- Fares for Taxi Pilot Trips must be based on the meter rate, including meter and a half trips
- Fares for Third-Party Trips do not have to be based on taxi meter rates



# **Goals: Desired Outcomes**

- 1. Improve customer service
- 2. Increase taxi trips
- Maintain a consistent level of service for taxi trips, including Paratransit taxi trips
- 4. Increase taxi driver fare revenue
- 5. Increase the number of taxi drivers
- 6. Ensure that Taxi Pilot Trip fares closely match the Taximeter rate



# **Metrics: Measuring Success**

- Track total number of Pilot trips
- Track complaints
- Geographic distribution of trips
- Increase total taxi trips by 10%
- Track taxi trips by hail type
- Track the relative proportion of paratransit taxi trips to all taxi trips
- Increase participating driver fare revenue by 10%
- Increase the number of new, active, and Pilot participating taxi drivers
- Taxi Pilot Trip fares should be within 10% of the Taximeter rate on average



# **Pilot Timeframe**

#### Pilot Term Year 1

- ❖Quarter 1: December 2022 February 2023
- ❖ Quarter 2: March 2023 May 2023
- ❖Quarter 3: June 2023 August 2023
- ❖ Quarter 4: September 2023 November 2023
- Links to Quarterly Reports

#### Pilot Term Year 2

- ❖Quarter 1: December 2023 February 2024
- ❖ Quarter 2: March 2024 May 2024
- ❖ Quarter 3: June 2024 August 2024
- Quarter 4: September 2024 November 2024



### Metric 1B: Complaints

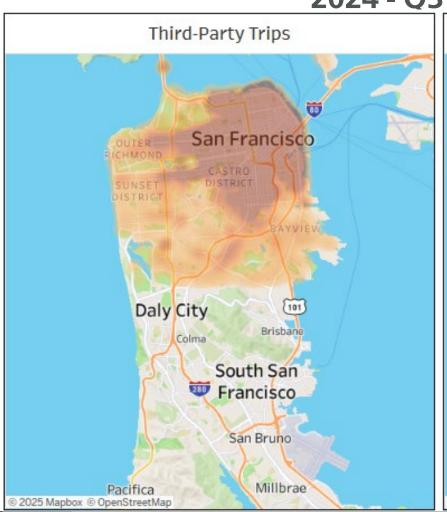
 Comparison of taxi complaints per 1,000 trips before Pilot launch and during the Pilot term

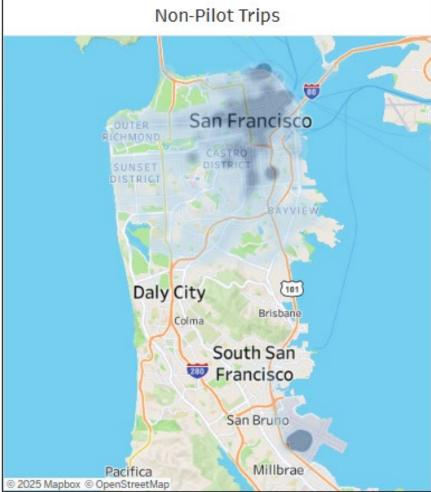
	Dec	ember - Fe	bruary		March - Ma	У		June - Augus	t	Septem Noven	
	Before Pilot	2023-Q1	2024-Q1	Before Pilot	2023-Q2	2024-Q2	Before Pilot	2023-Q3	2024-Q3	Before Pilot	2023-Q4
Avg	0.07	0.08	0.15	0.12	0.08	0.1	0.09	0.13	0.19	0.13	0.16

- SFMTA is monitoring 311 for complaints related to Taxi Upfront Fare Pilot
- To date, no complaints related to the Taxi Upfront Fare have been received through 311

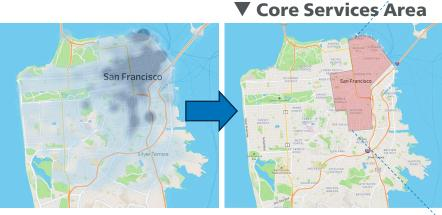
Metric 1C: Geographic Distribution of Pilot Trips

2024 - Q3 Pickup Locations



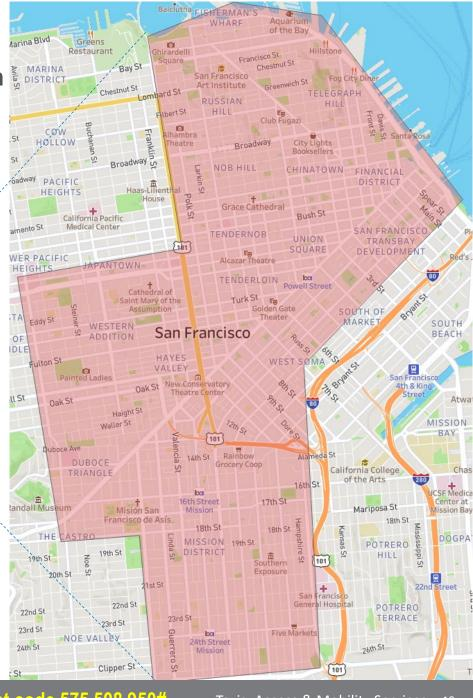


- Metric 1C: Geographic Distribution of Pilot Trips
  - City Pickups = within the city of SF (no airport or out-of-town pickups)
  - Defining peripheral vs core service areas



Peripheral Areas is outside the core service area





### Metric 1C: Geographic Distribution of Pilot Trips



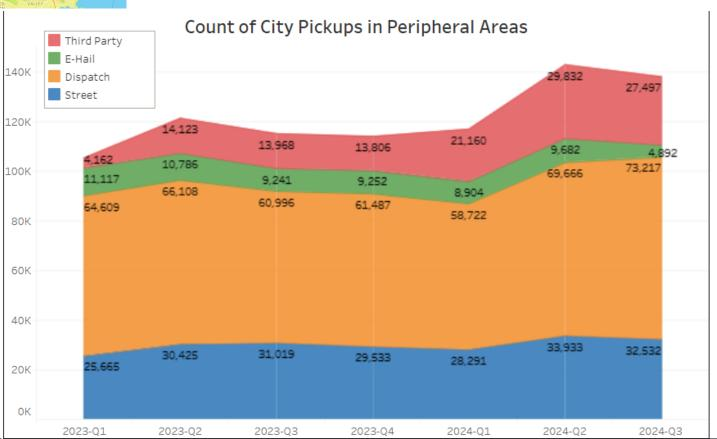
- Measured and tracked changes in the geographic coverage of taxi service within the city
  - o Percentage of trips originating in peripheral service areas outside the core service area
  - o Pickups in the Peripheral Service Area make up a higher proportion of Third-Party Trips than non-Third-Party Trips

#### **Percentage of City Pickups in Peripheral Areas**

	0	Third Party Periphery	Non-Third Party		D: 110 :1 D:	su de de eu
	Overall Periphery Pct	Pct	Periphery Pct	Street Periphery Pct	Dispatch Periphery Pct	E-Hail Periphery Pct
2023-Q1	31.1%	45.0%	30.7%	20.0%	38.2%	34.3%
2023-Q2	31.5%	41.3%	30.5%	20.3%	38.7%	34.5%
2023-Q3	30.9%	36.8%	30.2%	20.5%	38.9%	34.0%
2023-Q4	30.8%	37.9%	30.0%	19.2%	39.6%	36.8%
2024-Q1	32.3%	39.1%	31.1%	20.8%	39.7%	36.6%
2024-Q2	34.1%	39.0%	33.0%	23.5%	40.2%	37.4%
2024-Q3	33.4%	38.3%	32.3%	22.6%	39.7%	34.9%

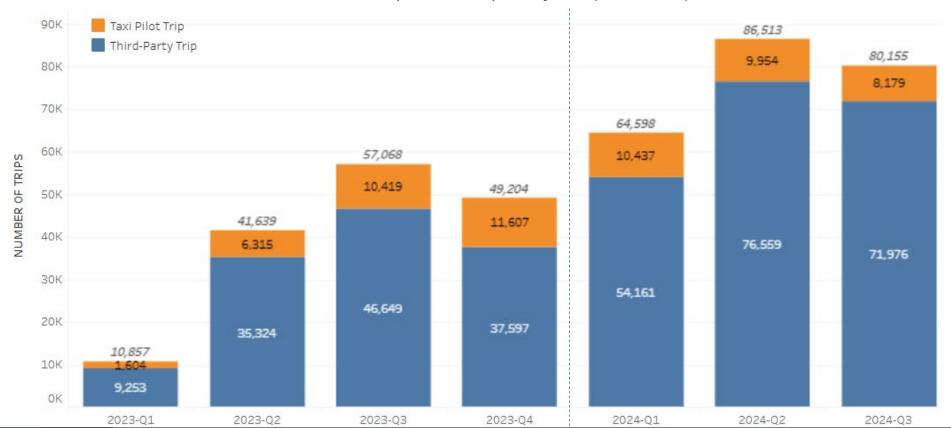


- Metric 1C: Geographic Distribution of **Pilot Trips** 
  - Distribution of trips in Peripheral Area by hail type
  - In 2024-Q3, proportion of Third-Party Trips in the Peripheral Service Area remained relatively flat compared to 2024-Q2



## Metric 1A: Number of Pilot Trips

- 80,155 total Pilot Trips in 2024-Q3
- 10.2% (8,179) were Taxi Pilot Trips
- 89.8% (71,976) were Third-Party Trips
- Total Pilot trips increased 638% from the start of the Pilot (2023-Q1)
- Increased 40.5% from same period of prior year (2023-Q3)

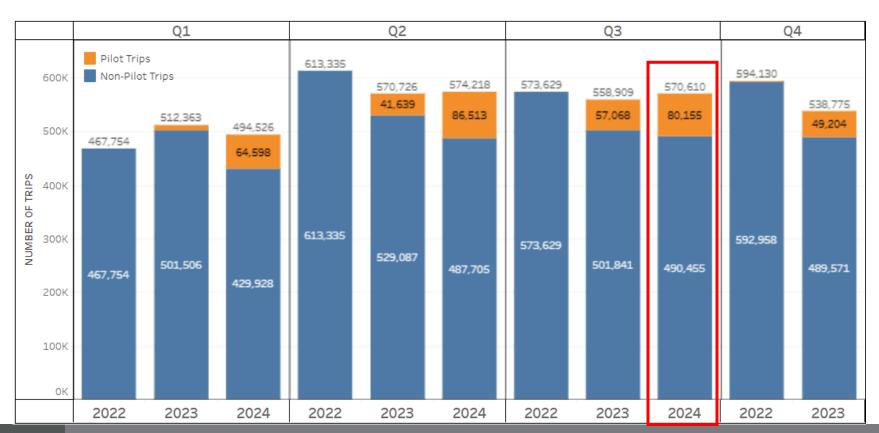


**SFMTA** 

## **Goal 2: Increase Taxi Trips**

### **❖ Metric 2A: Increase Taxi Trips by 10**%

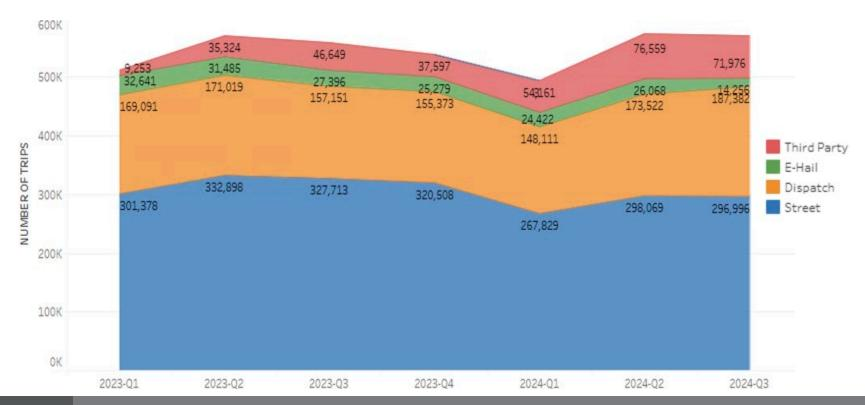
- Total taxi trips increased 2% in 2024-Q3 as compared to the same period of the prior year (2023-Q3)
- Taxi trips slightly decreased from 2024-Q2 to 2024-Q3
- The number of trips in 2022-Q4 through 2024-Q3 (12 months) as compared to the same period from the previous year decreased 2.6%



#### **Goal 3: Maintain Traditional Taxi Service**

#### Metric 3A: Distribution of Trips by Hail Type

	Street Hails	Dispatch	E-Hails	Third-Party Hails
Baseline (October 2022)	62.3%	31.1%	6.6%	-
2023-Q1	58.8%	33.0%	6.4%	1.8%
2023-Q2	58.3%	30.0%	5.5%	6.2%
2023-Q3	58.6%	28.1%	4.9%	8.3%
2023-Q4	59.5%	28.8%	4.7%	7.0%
2024-Q1	54.2%	30.0%	4.9%	11.0%
2024-Q2	51.9%	30.2%	4.5%	13.3%
2024-Q3	52.0%	32.8%	2.5%	12.6%

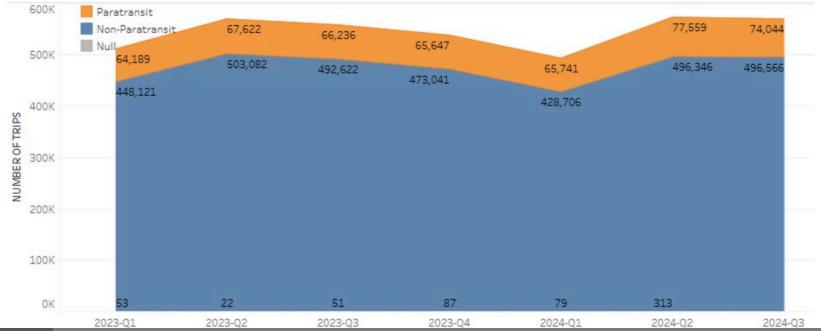




#### **Goal 3: Maintain Traditional Taxi Service**

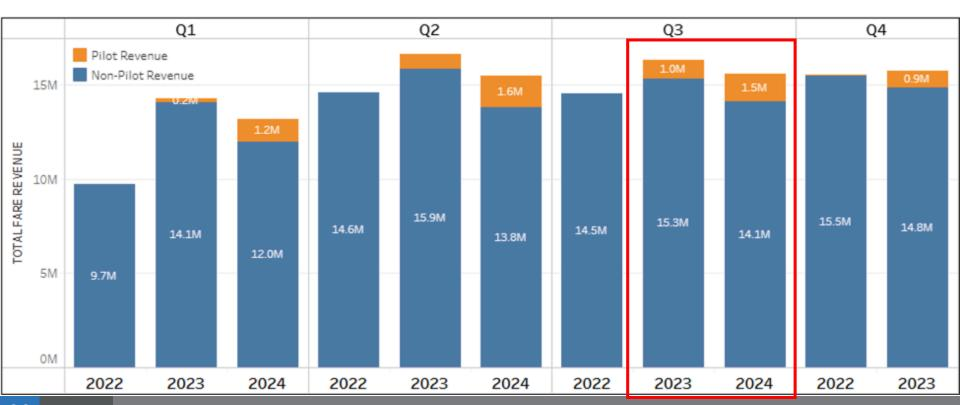
## Metric 3B: Paratransit Taxi Trips (Updated 12/5/24)

	Non-Paratransit Taxi Trips	Paratransit Taxi Trips
Baseline (October 2022)	88.4%	11.6%
2023-Q1	87.5%	12.5%
2023-Q2	88.2%	11.8%
2023-Q3	88.1%	11.9%
2023-Q4	87.8%	12.2%
2024-Q1	86.7%	13.3%
2024-Q2	86.5%	13.5%
2024-Q3	87.0%	13.0%



## **Goal 4: Increase Taxi Driver Fare Revenue** Fare Revenue for All Drivers Slide

- Total fare revenue for all drivers decreased by 4.45% in 2024-Q3 as compared to the same period from the previous year
- Total fare revenue from 2024-Q1 through 2024-Q3 as compared to the same period from the previous year decreased by 6.47%

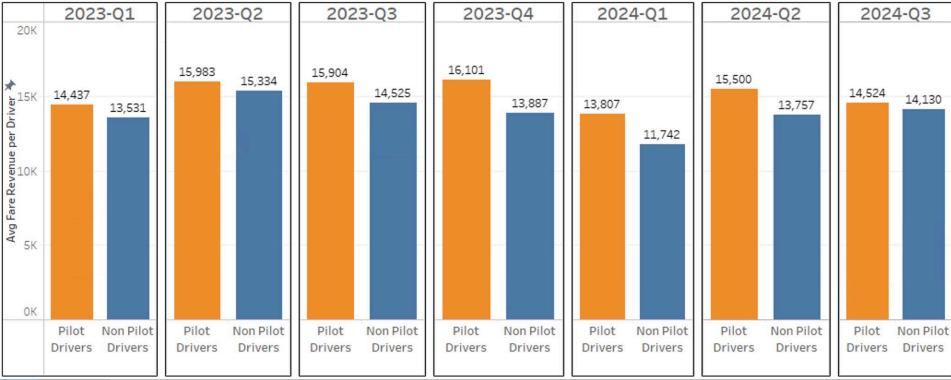


#### **Goal 4: Increase Taxi Driver Fare Revenue**

## Metric 4A: Increase participating taxi driver fare revenue by 10%

- The SFMTA has updated Metric 4A to better target the impact of the Pilot on driver income
- Data indicates average Pilot Driver Fare Income for 2024-Q3 was \$14,524, 2.8% more than average non-pilot driver income for the same period (\$14,130)

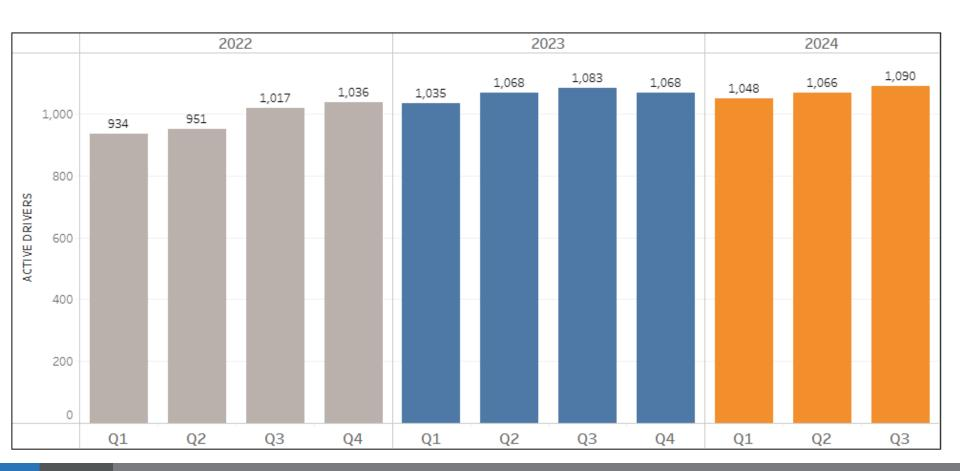
Pilot Drivers Non Pilot Drivers



#### **Goal 5: Increase the Number of Drivers**

#### Metric 5A: Increase the Number of Active Drivers

Active taxi drivers increased 5.3% from 2023-Q1 to 2024-Q3; increased 2.3% from 2024-Q2 to 2024-Q3



#### Goal 5: Increase the Number of Drivers

#### Metric 5B: Increase the Number of New Drivers

The SFMTA has issued 142 new driver permits during 2024 calendar year

New Taxi Drivers by Calendar Year

Year	2018	2019	2020	2021	2022	2023	2024
New Taxi Drivers	43	33	23	22	135	198	142

New Taxi Drivers Q1 – Q4 compared to the same periods from previous year


	Dec	ember - Fe	bruary		March - Ma	ay		June - Aug	ust		ember - ember
	Before Pilot	2023-Q1	2024-Q1	Before Pilot	2023-Q2	2024-Q2	Before Pilot	2023-Q3	2024-Q3	Before Pilot	2023-Q4
Total	11	65	35	18	52	30	38	59	32	58	38

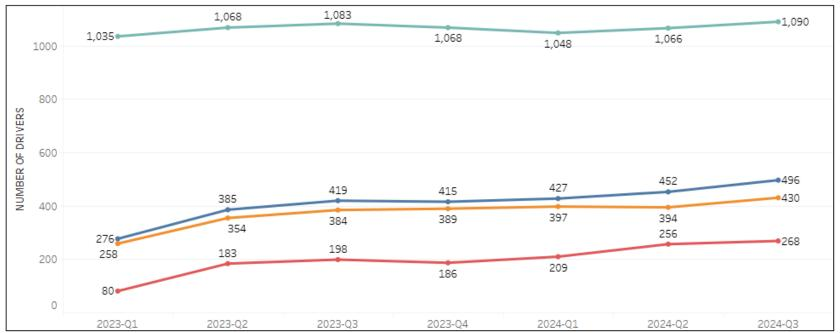
#### Goal 5: Increase the Number of Drivers

### Metric 5C: Increase the Number of Drivers Participating in Pilot

- 704 drivers have participated since the Pilot start by providing at least one Pilot trip
- The number of drivers who provided Pilot trips increased by 80% from 276 in 2023-Q1 to 496 in 2024-Q3 and increased 9.7% from 452 in 2024-Q2 to 496 in 2024-Q3

This metric represents the total number of drivers who participated in the pilot from the first quarter through the most recent quarter. Drivers who participated in the pilot include those who provided at least one taxi pilot trip or third-party pilot trip during this period of time.





# **Goal 6: Ensure Taxi Pilot Trip Fares closely match Taximeter rates**

#### **❖ Metric 6A: Upfront Fare within 10% of Taximeter rate**

During 2024-Q3 of the Pilot, the average upfront fare (\$13.95) was 5.2% below the estimated average Taximeter fare (\$14.72), which is within the allowable 10% range

	Avg Taxi Upfront Fare	Avg Estimated Taximeter Fare	% Different
2023-Q1	\$13.01	\$13.53	-3.8%
2023-Q2	\$14.22	\$14.83	-4.1%
2023-Q3	\$13.85	\$14.45	-4.1%
2023-Q4	\$14.49	\$15.18	-4.6%
2024-Q1	\$14.21	\$14.93	-4.8%
2024-Q2	\$14.30	\$14.99	-4.7%
2024-Q3	\$13.95	\$14.72	-5.2%

# **Next Step: Making the Pilot Permanent**

- ❖ Pilot expires June 30, 2025
- Staff will request the SFMTA Board make the program permanent
- Program rules will generally follow pilot regulations, including taxi upfront fares remaining within 10% of the estimated taximeter rate



### Public Comments – Call in

If you would like to make a comment, please unmute yourself or call the USA number at 415.523.2709.


You will need to enter the Participant Code 575 508 950#

SFMTA is also accepting written comments at <a href="mailto:SFTaxi@sfmta.com">SFTaxi@sfmta.com</a>.

Download documents of this meeting here: https://www.sfmta.com/reports/may-14-2025-taxi-quarterly-meeting-documents

# Third-Party Wheelchair Accessible Vehicle Trips

- Allowing ramp taxis to provide Third-Party WAV trips requires a rule change to the Access for All program regulations by the California Public **Utilities Commission (CPUC)**
- Uber requested the CPUC update the rules to allow ramp taxis to provide TNC-originated WAV trips
- SFMTA supported this request in a filing with the CPUC https://www.sfmta.com/media/42368/download



#### Public Comments – Call in

If you would like to make a comment, please unmute yourself or call the USA number at 415.523.2709.

You will need to enter the Participant Code 575 508 950#

SFMTA is also accepting written comments at <a href="mailto:SFTaxi@sfmta.com">SFTaxi@sfmta.com</a>.

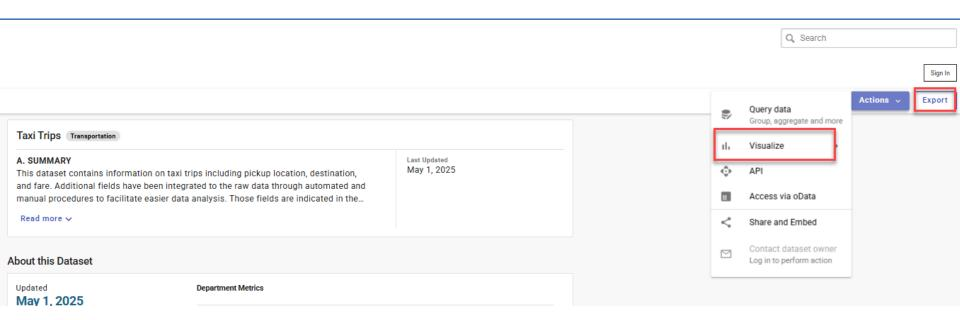
Download documents of this meeting here: https://www.sfmta.com/reports/may-14-2025-taxi-quarterly-meeting-documents

# **Taxi Trip Data on DataSF**

- To support data transparency, the SFMTA is making taxi trip data available on DataSF
- Contains all taxi trips during Pilot reporting period Dec 2022 through May 2024 (18 months)
- ❖ Will update with more data, older and newer
- Privacy protected for both drivers and passengers
  - Redacted Driver A-Card number
  - Truncated pickup and drop-off latitude / longitude to several block level

# **Taxi Trip Data on DataSF - Live Demo**

https://data.sfgov.org/Transportation/Taxi-Trips/m8hk-2ipk/about\_data



### Public Comments – Call in

If you would like to make a comment, please unmute yourself or call the USA number at 415.523.2709.

You will need to enter the Participant Code 575 508 950#

SFMTA is also accepting written comments at <a href="mailto:SFTaxi@sfmta.com">SFTaxi@sfmta.com</a>.

Download documents of this meeting here: https://www.sfmta.com/reports/may-14-2025-taxi-quarterly-meeting-documents

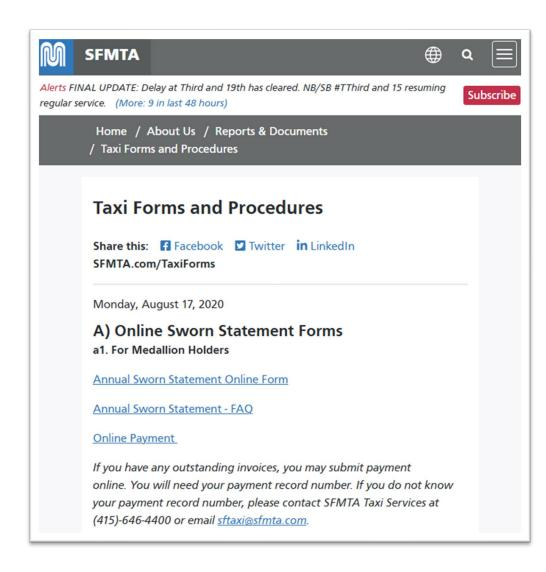
#### **SFMTA Announcements**

- Rules of Conduct for SF Paratransit Taxi
- ❖ Taxi Medallion Annual Sworn Statement
- Updated Taxi Vehicle Inspection Requirement



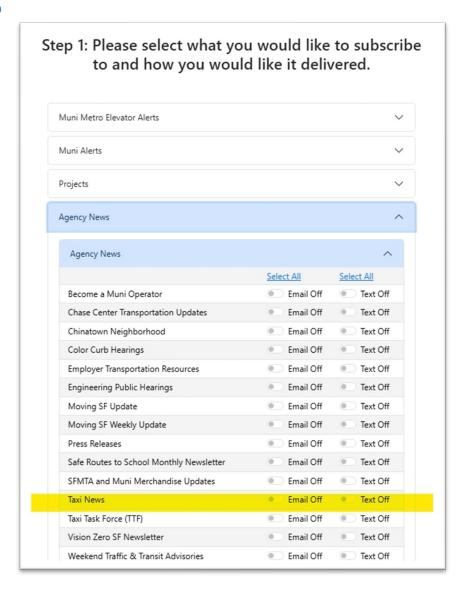
#### SFMTA Announcements

- Taxi Medallion Annual Sworn Statement: Taxi Forms and Procedures | SFMTA sfmta.com/reports/taxiforms-and-procedures
- If your mailing address has changed, please email SFTaxi@sfmta.com or call the main number 415.646.4400 to update your information.
- ❖ Make sure your CDL is valid/not expired



#### SFMTA Announcements

- Signup for **Email and SMS Alerts** sfmta.com/signup-alerts
- Self-subscribe for email and/or SMS messages regarding taxi industry news, special events, road closures, and notices from SFO



# **Taxi Vehicle Inspections**

- ❖ Approved rule change: Defunct Brake Certificate requirement replaced with 19-point inspection
- ❖ 19-point inspections are widely available statewide
- ❖Inspection station must have Automotive Repair Dealer (ARD) license with Bureau of Automotive Repair (BAR)
- **❖** Have Inspection Station complete SFMTA form as part of inspection and submit to GTU
- ❖ Taxis inspected since 10/2024 will need to submit completed form to GTU



### Public Comments – Call in

If you would like to make a comment, please unmute yourself or call the USA number at 415.523.2709.

You will need to enter the Participant Code 575 508 950#

SFMTA is also accepting written comments at <a href="mailto:SFTaxi@sfmta.com">SFTaxi@sfmta.com</a>.

Download documents of this meeting here: https://www.sfmta.com/reports/may-14-2025-taxi-quarterly-meeting-documents

## **Quarterly Meetings with Taxi Industry**

- August 2025
- November 2025
- February 2026
- May 2026

