





FY 2017 & FY 2018 BASELINE OPERATING BUDGET APPROVED APPROPRIATION ORDINANCE (AAO)



Fiscal Situation

- The City's growth continues
- SFMTA revenues are growing at a slower pace than the prior two year budget
- Expenditures are outpacing revenue growth
 - Pension increase higher than anticipated
 - Hiring (esp. Operators) at a greater and faster rate than anticipated
 - Contracts and commitments made in FY 2015 and FY 2016
 - Previously negotiated wage increase of 3.25% through FY 2017
 - Consumer Price Index (CPI) of 2.54% for FY 2018



Proposed FY2017 & FY2018 Base Budget

(in \$ millions)

Operating (ongoing)	FY 2016	FY 2017	FY 2018
Revenues	\$ 962.0	\$ 1,006.5	\$ 1,030.9
Expenditures	\$ 962.0	\$ 1,020.0	\$ 1,045.2
Revenues Less Expenditures	\$ 0.0	(\$ 13.5)	(\$ 14.3)

Capital (one time)	FY 2016	FY 2017	FY 2018
Revenues	\$ 54.0	\$ 45.7	\$ 44.1
Expenditures	\$ 54.0	\$ 45.7	\$ 44.1
Revenues Less Expenditures	\$ 0.0	\$ 0.0	\$ 0.0



Proposed FY2017 & FY2018 Expenditures

In Base

- Positions added during FY 2015 & FY 2016
- Wage increases in executed labor contracts in FY 2017, CPI estimate for FY 2018
- Pension Increase
- Contracts Approved by Board: Paratransit, Clipper, Taxi Driver Testing, Safety Management

Not in Base

- Caltrain Operating Contribution Increase
- Incremental Debt Service for 2017 Revenue Bonds
- Higher Worker's
 Compensation costs
- Potential 2% Additional
 Transit Service Increase
- Rent for New Training Facility





Proposed FY2017 & FY2018 Revenues

In Base

- Automatic Indexing for fares, fees, and fines
- Population General Fund Baseline (for Capital use only)
- Development Fees (for Capital use only)
- Low Carbon Transit
 Operations Program (State
 Cap & Trade funds)

Not in Base

- Use of Fund Balance
- New Potential Revenue Sources





Automatic Indexing - Fares (\$M)

 Automatic Index
 =
 (CPI Increase \div 2)
 +
 (Labor Increase \div 2)

 FY17 Rate: 3.9%
 =
 $(2.8\% \div 2)$ +
 $(5\% \div 2)$

 FY18 Rate: 3.5%
 =
 $(2.5\% \div 2)$ +
 $(5\% \div 2)$

	FY16	FY17	FY18
Automatic Indexing Implementation Plan (AIIP) Rate:		<u>3.9%</u>	3.5%
Adult Cash Fare	\$ 2.25	\$2.25	\$2.50
Discount Cash Fare (Youth, Senior and Disabled)	\$ 1.00	\$1.00	\$1.25
Cash Fare - Low/Moderate Income Youth, Senior and Disabled -Clipper® card	\$ 0.00	\$0.00	\$0.00
Adult "A" Fast Pass with Ride on BART in SF	\$ 83.00	\$86.00	\$89.00
Adult "M" Fast Pass Muni Only	\$ 70.00	\$73.00	\$75.00
Disabled/Youth/Senior Monthly Pass Muni Only	\$ 24.00	\$25.00	\$26.00
Monthly Pass-Low/Mod. Income Youth, Senior and Disabled -Clipper® card	\$ 0.00	\$0.00	\$0.00
Lifeline Monthly Pass (Low Income)	\$ 35.00	\$36.00	\$38.00
Cable Car Cash	\$ 7.00	\$7.00	\$7.00
One-Day Passport	\$ 20.00	\$21.00	\$22.00
Three-Day Passport	\$ 31.00	\$32.00	\$33.00
Seven-Day Passport	\$ 40.00	\$42.00	\$43.00
Tokens (Pack of 10)	\$ 22.50	\$22.50	\$25.00
Special Cable Car Fare for Seniors and Disabled from 9:00PM to 7:00AM	\$ 3.00	\$3.00	\$3.00
Adult Inter-Agency Transfer Cash Fare (Clipper Only)	\$ 1.75	\$1.75	\$2.00
Class Pass (monthly)	\$ 29.00	\$30.00	\$31.00
BART Daly City Transfer to Muni (Clipper Only/14L, 28, 28L,54, 2 rides)	\$ 0.00	\$0.00	\$0.00
School Coupon Booklet (15 tickets)	\$ 15.00	\$15.00	\$18.75
Special Event Service (discontinued for 49ers, Bay to Breakers)	\$ 14.00	\$0.00	\$0.00





PROPOSED FY 2017 – FY 2018 CAPITAL BUDGET

PROPOSED FY 2017 – 2021 CAPITAL IMPROVEMENT PROGRAM (CIP)





What is the CIP?

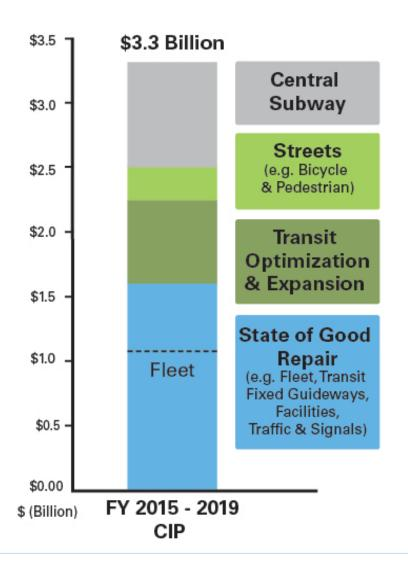
- A fiscally constrained 5-year program of capital projects
- An implementation plan for regional, citywide, and agency-wide strategies and policy goals:
 - SFMTA Strategic Plan
 - SFMTA 20-Year Capital Plan
 - Vision Zero
 - Muni Forward
 - Fleet Plan
 - Real Estate & Facilities
 Vision

- Bicycle and Pedestrian Strategies
- Plan Bay Area
- SF General Plan
- Neighborhood & Area Plans
- SFCTA Transportation Plan





Review of Current FY 2015 - FY 2019 CIP



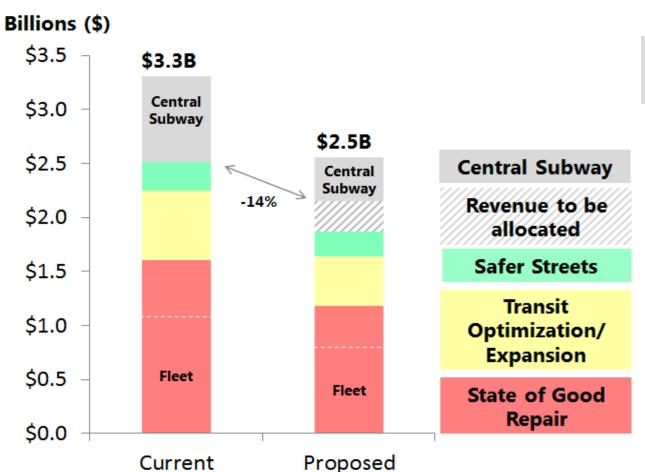
- 370 Projects
- \$3.3 Billion Total Investment
 - \$793 M Central Subway
 - \$225 M Fixed Guideway Projects
 - + \$329 M / year State of Good Repair
 - Full Replacement of Rubber Tire Fleet
 - Muni Forward Project Implementation
 - Safer Streets
 - Expanded Bicycle Network





CIP Revenue Overview

Preliminary FY 2017 – FY 2021 CIP Estimated to be \$2.5B \$750M lower than the current CIP




Key drivers of lower revenue (-\$\$)

- Does not yet include assumption of future ballot measure revenue.
- Central Subway complete in FY19 (\$390M).
- Fleet funding is cyclical based on age of vehicles (\$257M).
- GO Bond issued in FY16; not in current CIP (\$60M).
- State Security program ends in FY17 (\$28M).
- No new major FTA 5309 NS/SS/CC revenue currently assumed.





Three Key Policy Goals of the CIP Update



- Vision Zero
- Transit First
- State of Good Repair



CIP Policy Goal: VISION ZERO

San Francisco's Policy Goal to Eliminate Severe and Fatal Traffic Collisions

- The SFMTA plans to implement 13 Miles of Safety Measures Annually:
 - Corridor Projects
 - Muni Forward Collaboration
 - Traffic Signals / Retiming
 - Quick & Effective Improvements
- Focus on High-Injury Corridors & Intersections






CIP Policy Goal: TRANSIT FIRST

Improving the Speed, Comfort, Safety & Reliability of the Transit Network

- Muni Forward Capital Improvements
- Fleet Replacement & Expansion



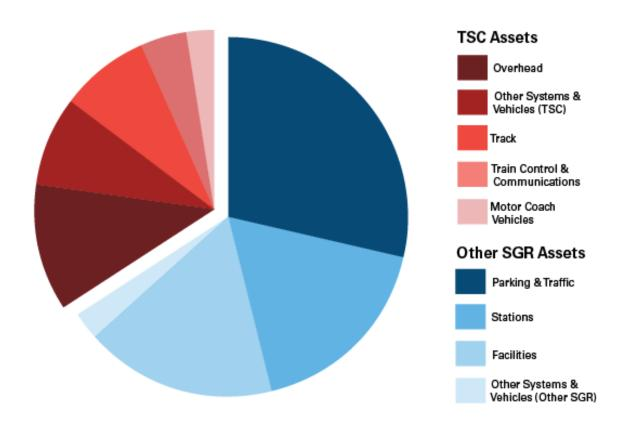


CIP Policy Goal: STATE OF GOOD REPAIR

Replacing & Rehabilitating Transportation Assets

 Focus on "Transit Service Critical" Assets (Vehicles, Track, OCS)

SGR Backlog by Asset Class \$2.47 Billion Total Need

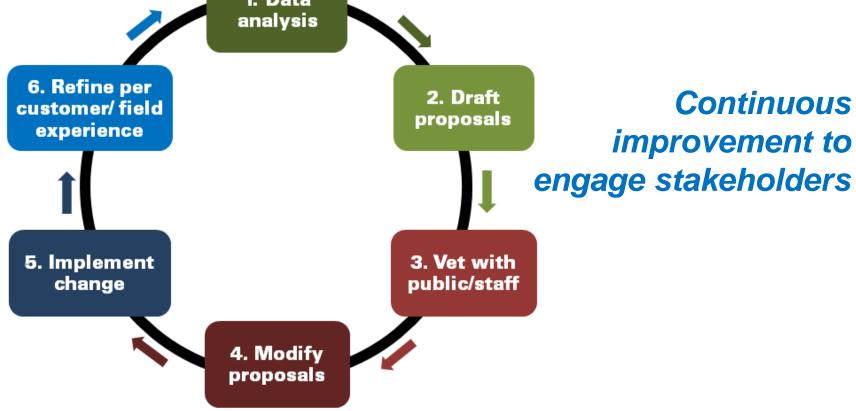






Communications & Outreach Strategy

Budget Development Process 1. Data analysis 2. Draft Continuous







Budget Development Key Dates



- January 26 Board Workshop
- **February 16** SFMTA Board Presentation
- March 1 SFMTA Board Presentation
- March 3 CAC Budget Presentation
- March 9 & 23 Budget Town Hall Meetings
- March 15 SFMTA Board Presentations
- March 24 CAC Budget Approval
- April 5 SFMTA Budget Approval (1st date)
- April 19 SFMTA Budget Approval (2nd date)
- May 1 Submission to Mayor and Board of Supervisors
- July 31 Board of Supervisors Budget Adoption



Questions/Discussion?



