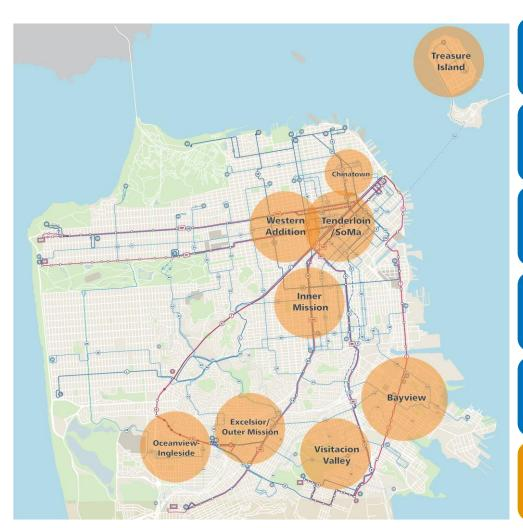


Muni Service Equity Strategy Update FY23 & FY24

Equity Strategy Background



Rooted in Muni Service Equity Policy

Builds on Title VI requirements

Neighborhood based approach with disability access addressed city-wide

Policy developed in collaboration with transportation equity and affordable housing advocates

Ensures that investment in Muni system benefits people who rely on transit and need it most

Updated every two years and timed to inform the SFMTA's biennial budget

Building on Previous Reports



FY17 & FY18

Focus on operationalizing equity policy

FY19 & FY20

Focus on outreach and program awareness

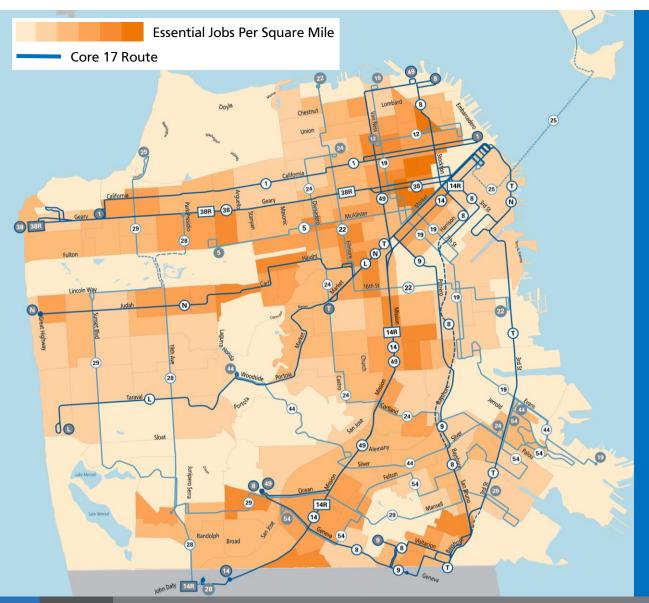
FY21 & FY22

Focus on all aspects of transit planning being informed by equity policy principles

FY23 & FY24

Focus on applying equity strategy principles in Covid-19 service recovery and expansion

Core Service Network



- Service Restoration focused on essential trip patterns/destinations (hospitals, grocery stores, neighborhood commercial corridors) and supporting social distancing
- Prioritized Muni
 Equity Strategy
 neighborhoods, 89% of
 17 Core Network were
 equity routes and 100%
 of neighborhoods had
 coverage
- Restored service citywide as resources allowed

Progress on FY21 & FY22 Equity Strategy Initiatives

38 out of 41 initiatives addressed through...

- Service Increases: Implemented new service increases and prioritized equity routes in service restoration
- Service Improvements: TETL program and other quick-build projects implemented to improve transit service delivery and reliability, these projects improved transit travel time as much as 20% compared to pre-Covid travel times.

Service Improvements Implemented



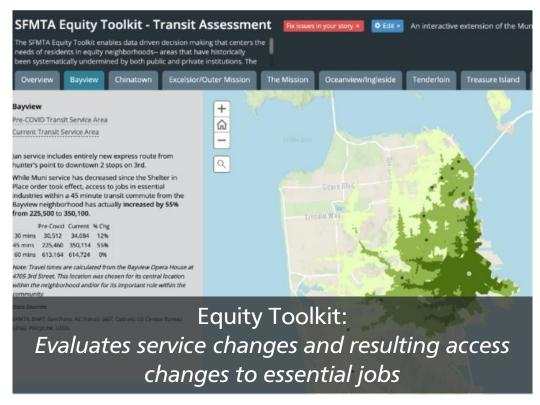






New Projects

New projects implemented and expedited in response to pandemic needs





Data Review: Service Levels

Of the service hours currently scheduled, the % of hours allocated to equity routes is higher than or similar to before the pandemic.

	% of All Scheduled Service Hours Allocated in Equity Neighborhoods			
Neighborhood	Pre-Core Service Network <i>Feb 2020</i>	Post-Core Service Network Current – Fall 2021	Difference	
Bayview	15%	20%	5%	
Chinatown	15%	16%	1%	
Excelsior-Outer Mission	22%	27%	5%	
Inner Mission	24%	30%	6%	
Oceanview-Ingleside	9%	10%	1%	
Treasure Island	1%	1%	0%	
Tenderloin-SoMa	23%	23%	0%	
Visitacion Valley	15%	18%	3%	
Western Addition	16%	17%	1%*	
Accessibility Routes	26%	31%	5%	

^{*} Includes estimates for 21 Hayes and 6 Parnassus restoration planned for 2022

Data Review: Performance Data



Headway Adherence % of trips with gaps



On Time Performance Meeting the schedule

Muni Equity route performance is similar or better to non-equity routes in the same service category.

Service Category	Average Performance	
Metro/Rapid	78%	
Equity Routes*	77%	
Non-Equity Routes	81%	
Frequent	74 %	
Equity Routes	75%	
Non-Equity Routes	68%	
Grid	74 %	
Equity Routes	74%	
Non-Equity Routes	74%	
Connector	60%	
Equity Routes	66%	
Non-Equity Routes	55%	
Owl	66%	
Equity Routes	66%	
Non-Equity Routes	65%	

Source: September 2021 performance data

SFMTA

^{*} KT Ingleside/Third impacting performance for equity routes. Working on signal timing improvements and separating the K & T when Central Subway opens will improve reliability.

FY23 & FY24 Recommendations

Include 2022 Muni Service Network Improvements as recommendations for FY23 & FY24 Equity Strategy

- 21 equity routes have planned service improvements by end of 2022
- FY 23-24 service increases to be informed by
 - 3-5 year prioritization exercise that considers equity principles and recovery patterns
 - New service will be paced by hiring process



2022 Service Expansion for Equity Routes

Service Improvement	Route	Equity Neighborhood
Restoring Service	8AX/BX Bayshore Expresses	Accessibility Routes, Chinatown, Excelsior-Outer Mission, Visitacion Valley
	6 Haight/Parnassus	Western Addition
	10 Townsend	Chinatown, Inner Mission, SoMa-Tenderloin
	21 Hayes	Western Addition
Route Modifications/ Extensions	12 Folsom/Pacific	Chinatown, Inner Mission, SoMa-Tenderloin
	23 Monterey	Bayview
	31 Balboa	Accessibility Routes, SoMa-Tenderloin, Western Addition
	43 Masonic	Excelsior-Outer Mission
	52 Excelsior	Excelsior-Outer Mission
	56 Rutland	Bayview, Visitacion Valley
Increase Frequency	1 California	Chinatown
	5 Fulton	Western Addition
	14R Mission Rapid	Accessibility Routes, Excelsior-Outer Mission, Inner Mission, SoMa-Tenderloin
	29 Sunset	Bayview, Excelsior-Outer Mission, Oceanview- Ingleside, Visitacion Valley
	30 Stockton	Accessibility Routes, Chinatown
	38R Geary Rapid	Accessibility Routes, SoMa-Tenderloin

Next Steps

Adopt FY23 & FY24 Equity Strategy

 Include 2022 Muni Service Network improvements as recommendations for neighborhoods and accessibility routes

Defining New Priorities

- Track post- pandemic ridership/demand
- Continue to use and build Equity Toolkit
- Incorporate service priorities identified in 3-5 year prioritization exercise

Future Plan Updates

- Apply racial equity analysis from Racial Equity Policy to decision-making and prioritization
- Refresh neighborhood demographic data using new decennial census data
- Integrate recommendations from Phase 2 of the Racial Equity Action Plan

