

Kimberly Ackerman, Chief People Officer Josephine Ayankoya, Chief Equity Officer



Virginia Harmon, EEO Officer William "Bill" Miles, Sr. Talent Acquisition Manager

Hiring Summary

One of the **highest priorities in the agency's Strategic Plan is hiring** and meeting the agency's workforce needs.

Presentation Agenda

#Hiring Quarter 3 Update

#CityDrive Summary

₩EEO Data

#Office of Racial Equity & Belonging Updates

 ${\ensuremath{\mathbb H}}$ Questions & Answers

#Upcoming Agenda Items for **August's presentation**:

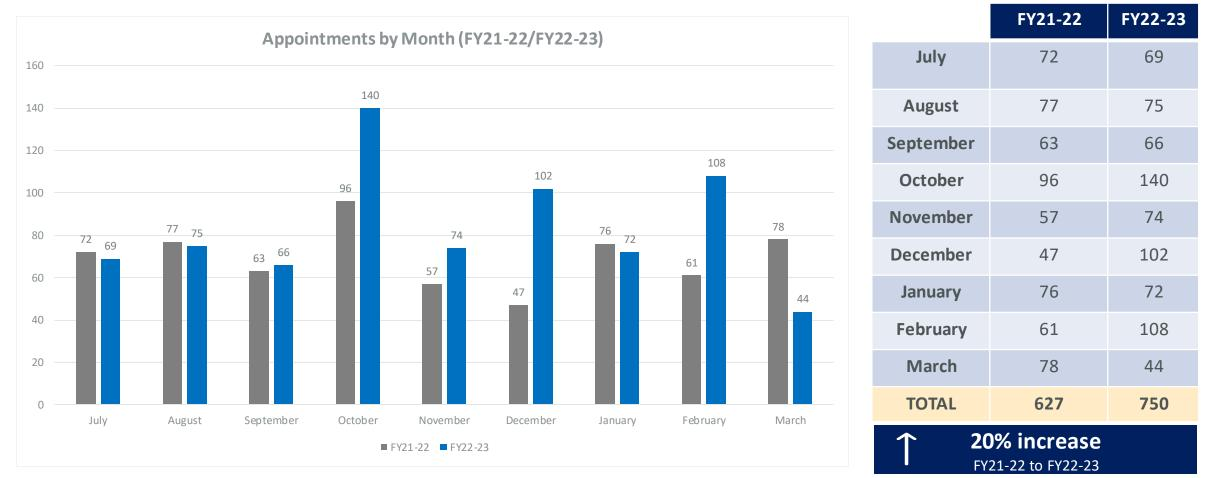
- Update on Outreach Efforts
- Apprenticeship & Internship Programs



Hiring Summary YTD FY 22-23

Managing the Hiring Pipeline

In the first three quarters of FY 2023, the agency has completed <u>750</u> appointments and **continues to** average over <u>230</u> appointments filled for 7 straight quarters



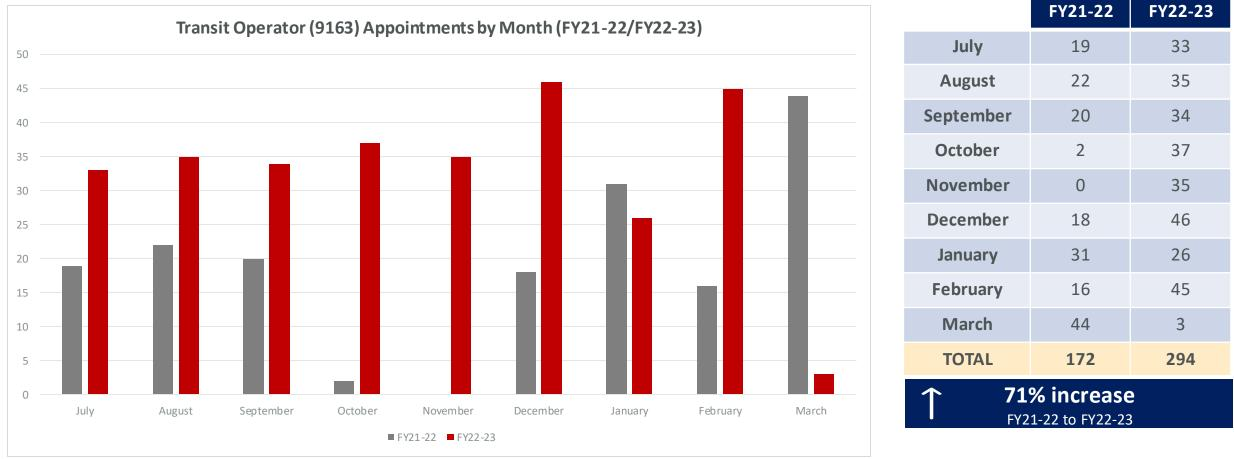
Data pulled from July 1, 2022- March 30, 2023



Transit Operator (9163) Hiring Summary YTD FY 22-23

Managing the Hiring Pipeline

In the first three quarters of FY 2023, the agency has made 294 9163 appointments and continues to achieve over 98 appointments quarterly.



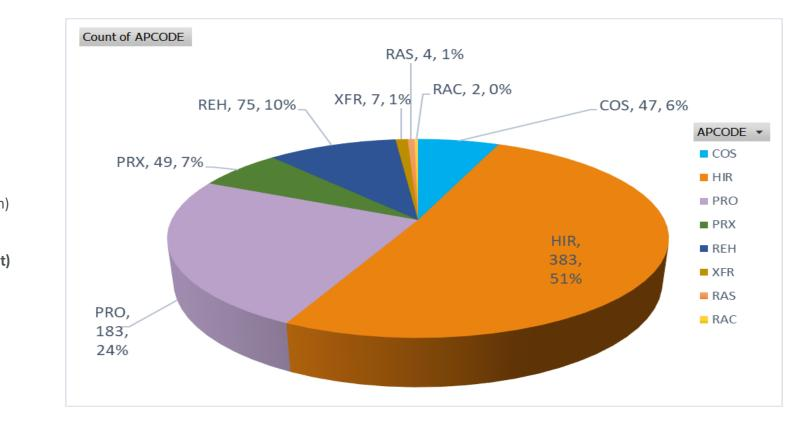
Data pulled from July 1, 2022- March 30, 2023



Hiring Summary YTD FY 22-23

Workforce Requirements

While the Agency was successful at processing <u>750</u> appointments currently this fiscal year, only 383 or **51% of those hires were new to the City & MTA**. 242 of these 383 new hires (63.2%) were Transit Operators. This means 141 out of 455 non-Operator appointments (31.0%) were new hires.



Data pulled from July 1, 2022- March 30, 2023



Hiring Summary YTD FY22-23

Number of Appointments (by Division)

Central Subway	2 8 vacant positions							CCSF Vacancy Rate		
Safety	2 7 vacant positions								12.7%	
CP & C	8 45 vacant positions							SFMTA Vacancy Rate 19%		
Communications	8	30 vaca	ant positions							
Executive Office	10 21 vacant positions								Transit Services • 826 vacancies	
Human Resources	16 32 vacant positions									
Finance & Tech		67	32 vacant	positions						 Including 241 Transit Operators
Streets			15	2 250 v	vacant positio	ns				(9163)
Transit Services									480	
	0 5	50 100	150	200	250	300	350	400	450 500	
	Transit Services	Streets	Finance & Tech	Human Resources	Executive Office	Communications	CP&C	Safety	Central Subway	
Appointments	480	152	67	16	10	8	8	2	2	

CityDrive Training Program

Partnership with the Office of Economic & Workforce Development (OEWD), SF Mission Hiring Hall and FACES SF

- Training for candidates seeking to receive a Class B Permit
- <u>FREE</u> program provides access at no cost:
 - o DMV Class B permit testing
 - Medical evaluation
 - Birth certificate obtainment
 - Job readiness & referral services
- Since July 2021
 - ✤ 343 enrollees
 - 233 completed training
 - 139 placed in employment
 - ✤ 133 of the 139 were hired by SFMTA



Services Offered



Community







San Francisco Municipal Transportation Agency
Equal Employment Opportunity (EEO)
Workforce Update

RES

SFMTA Overall Workforce Race/Ethnicity compared to Available Labor Force

Race/Ethnicity	SFMTA Work	force (FY22)	Available Labor Force (2021)		
	Count	%	%		
Asian (including Filipino)	2752	43.5%	26.0%		
Black	1729	27.3%	5.8%		
White	916	14.5%	35.8%		
Hispanic	836	13.2%	26.6%		
Multiracial	57	0.9%	5.0%		
Amer. Indian/Alaska Native	34	0.5%	0.2%		
Native Hawaiian/Pacific Islander	2	0.03%	0.6%		
Total	6326	100%	100%		



SFMTA Overall Workforce Gender compared to Available Labor Force

	Female	Male
SFMTA Workforce		
(Count)	1,601	4,725
SFMTA Workforce (%)	25.3%	74.7%
Available Labor Force		
in 12 Bay Area		
Counties (%)	46.0%	54%



Employee Privacy and EEO Categories

EEO Category	Description					
1) Officials and Administrators	Occupations with supervisory or managerial responsibilities.					
2) Professionals	Occupations requiring specialized and theoretical knowledge.					
3) Technicians	Occupations requiring technical knowledge and manual skill.					
4) Protective Services	Occupations where workers are entrusted with public safety/security.					
5) Paraprofessionals	Occupations in which workers support professionals/technicians.					
6) Administrative Support	Occupations in which workers perform administrative/clerical duties.					
7) Skilled Crafts	Occupations where workers need special training, knowledge, and manual skills.					
8) Service Maintenance	Occupations in which workers operate machinery and contribute to the comfort, hygiene, or safety of the general public.					

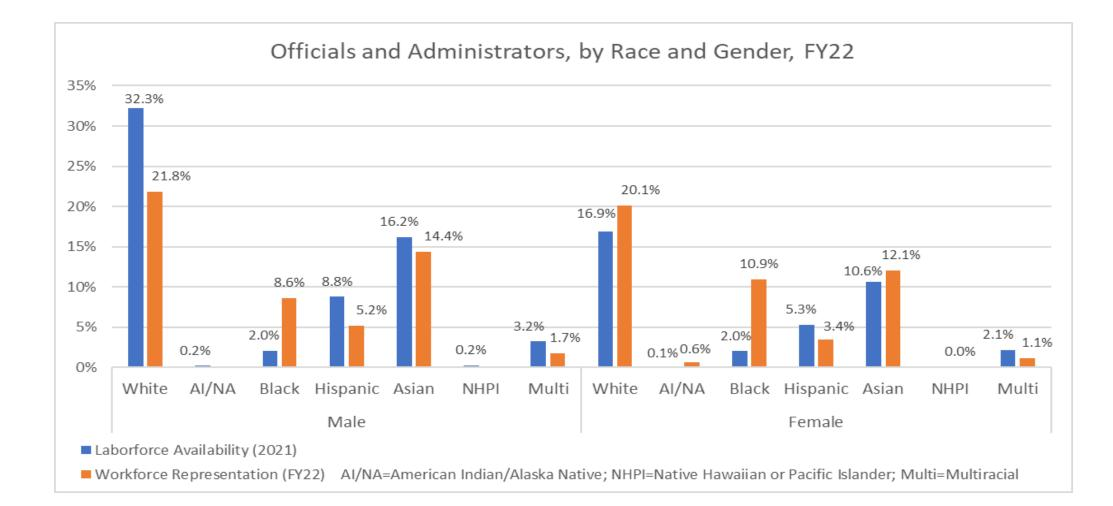


Officials and Administrators

	SFMTA Workford	ce (FY22)	Available Labor Force (2021)		
	Count	%	%		
Asian (including Filipino)	46	26.4%	26.8%		
Black	34	19.5%	4.0%		
White	73	42.0%	49.2%		
Hispanic	15	8.6%	14.0%		
Multiracial	5	2.9%	5.3%		
Amer. Indian/Alaska Native	1	0.6%	0.3%		
Native Hawaiian/Pacific Islander			0.4%		
Total	174	100%	100%		



Officials and Administrators



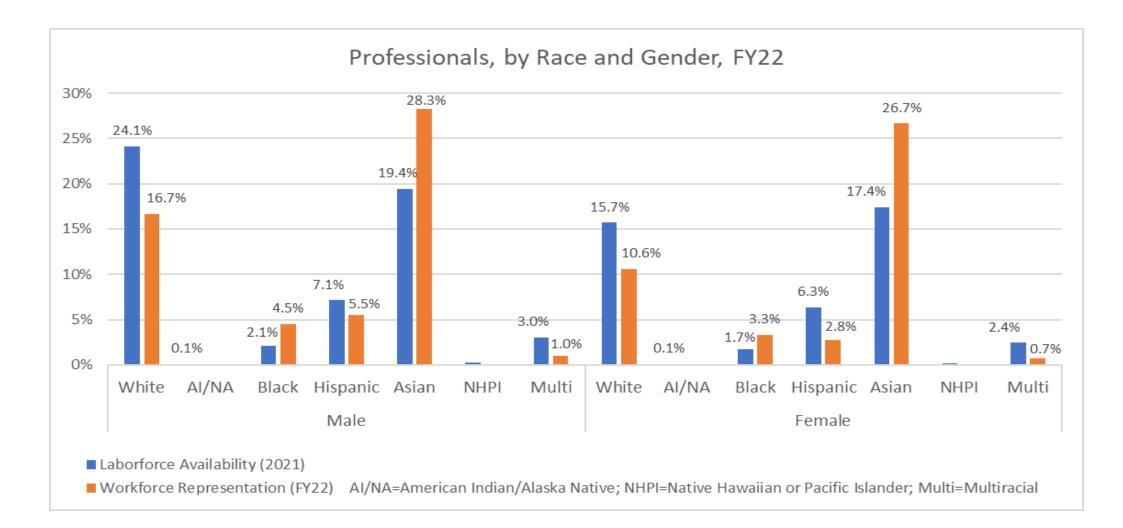


Professionals

	SFMTA Workfo	rce (FY22)	Available Labor Force (2021)		
	Count	%	%		
Asian (including Filipino)	379	54.9%	36.8%		
Black	54	7.8%	3.9%		
White	188	27.2%	39.8%		
Hispanic	57	8.3%	13.4%		
Multiracial	12	1.7%	5.4%		
Amer. Indian/Alaska Native			0.2%		
Native Hawaiian/Pacific Islander			0.4%		
Total	690	100%	100%		



Professionals





New Hires FY 23

	AI/AN	Asian	Black	Hispanic	Multi- Racial	NH/PI	White	Totals
Female		46	75	14	14	1	13	163
Male	2	164	96	60	18		53	393
Total	2	210	171	74	32	1	66	556



New Hires FY 23 Race/Ethnicity compared to Available Labor Force

Race/Ethnicity	SFMTA NEW I	HIRES (FY23)	Available Labor Force (2021)		
	Count	%	%		
Asian (including Filipino)	210	37.8%	26.0%		
Black	171	30.8%	5.8%		
White	66	11.9%	35.8%		
Hispanic	74	13.3%	26.6%		
Multiracial	32	5.8%	5.0%		
Amer. Indian/Alaska Native	2	0.4%	0.2%		
Native Hawaiian/Pacific Islander	1	0.1%	0.6%		
Total	556	100%	100%		





San Francisco Municipal Transportation Agency Office of Racial Equity & Belonging (OREB) Update

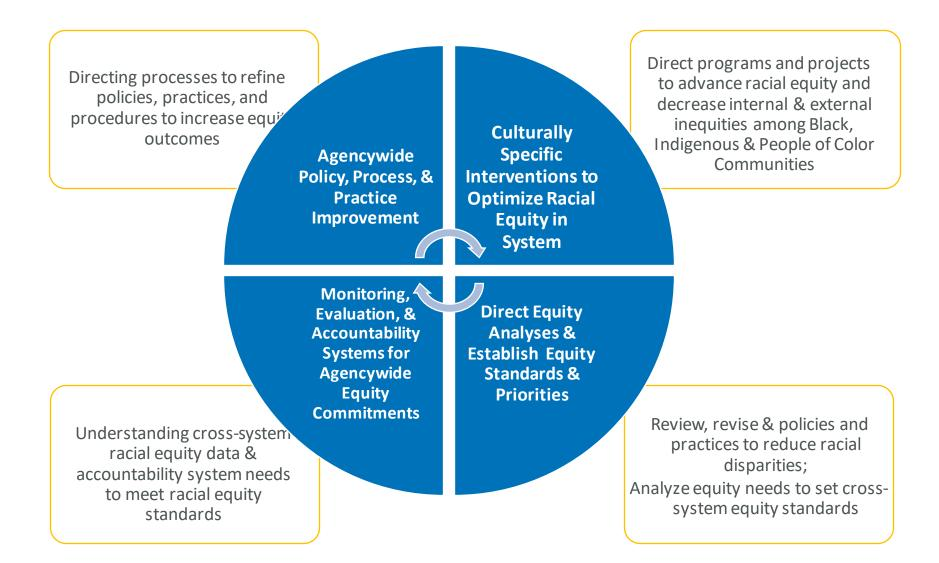
History Mont

Cross-Division Collaboration Related to Hiring, Employee Development & Outreach

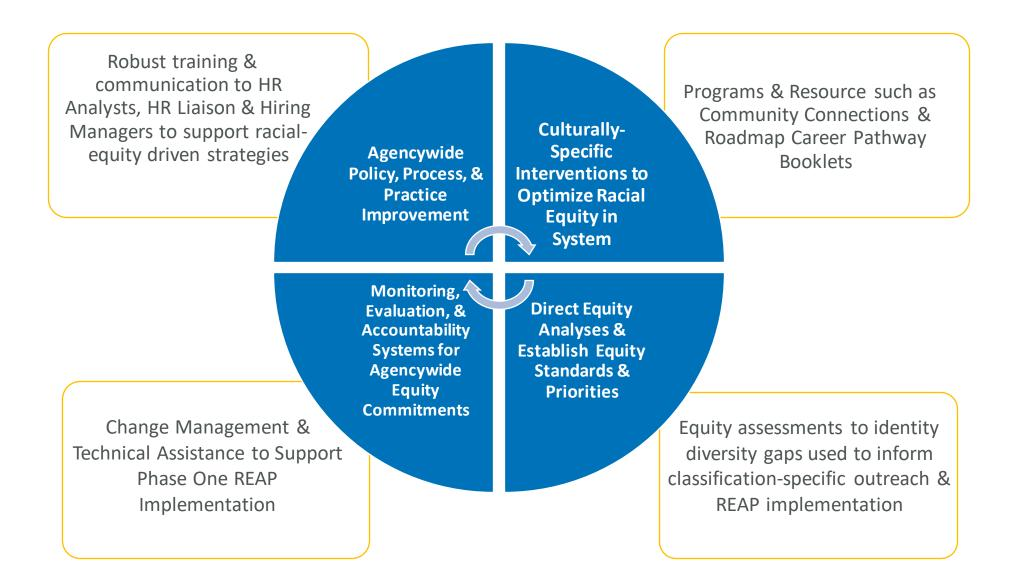




The Function of OREB in the Agency



Collaboration with HR & OREB



Talent Acquisition, Exams & Classification and the Office of Racial Equity & Belonging (OREB)

Cross-Division Collaboration

- Racial Equity Job Classification Competencies
- Racial Equity Interview Questions
- Racial Equity Impact Assessments to Prevent Barriers to Diverse
 Workforce
- Racial Equity Competencies in Hiring
 - Interview Questions & Job Knowledge, Skills & Abilities
- Community Connections
- Roadmaps Booklets



Workforce Development and the Office of Racial Equity & Belonging (OREB)

Cross-Division Collaboration

- Minimum Outreach Standards
- Career Fairs and community-based career outreach
- Data-Driven & Culturally Responsive Outreach Strategies
- Community Connections
- Roadmaps Booklets
- Professional Development Training & Support (Equity-centered)
 - Practical Communication Tools (PaCT) & Service Essentials for Leaders
 - Respect in the Workplace (Workforce Development, Ombuds Office & Equal Employment Opportunity)
 - Emotional Intelligence
 - Culturally-competent Facilitated Team-building & Coaching
 - Leadership Labs



Any Questions?