



Muni Service Update

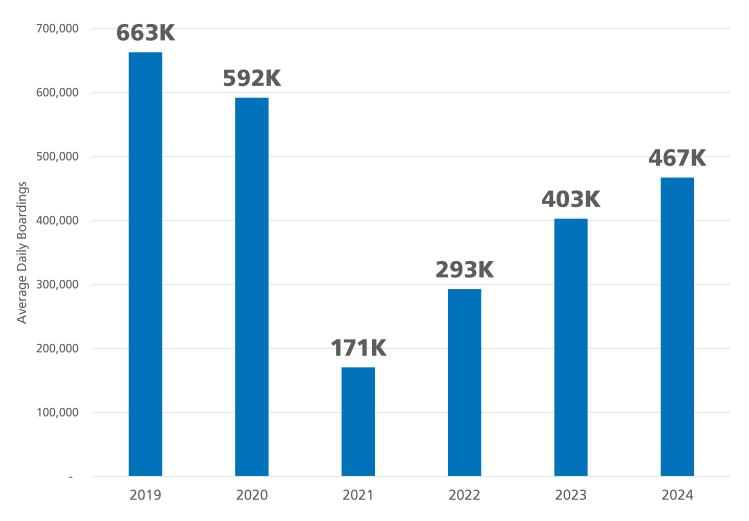
SFMTA Board of Directors May 7, 2024

Muni Service Update

- More people are riding Muni
- Driving the increase—
 Fast, Frequent, Reliable,
 Clean and Safe
 - In service quality
 - Precision service adjustments
 - Operator hiring



Q1 Average Weekday Boardings

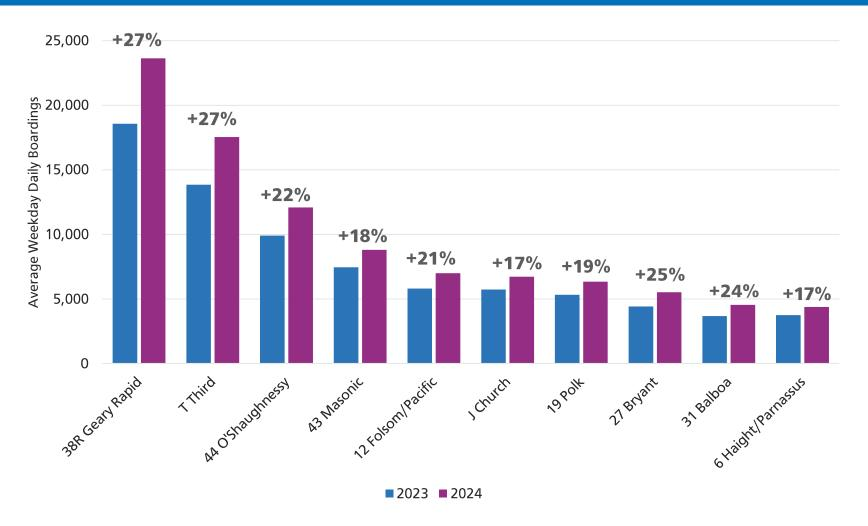


Weekday daily ridership is up 16% from Q1 last year, and up 3% from last quarter.

*Excludes historic and cable car service

Winter Ridership Changes

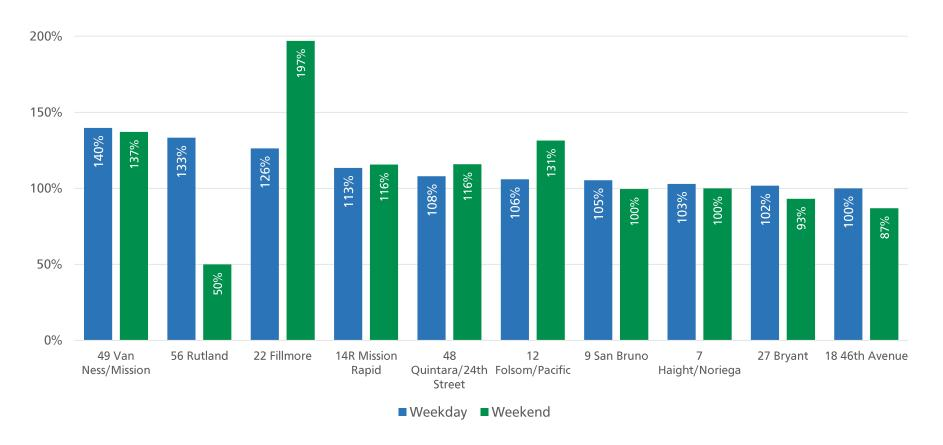
Routes with the highest Q1 ridership growth compared to Q1 last year





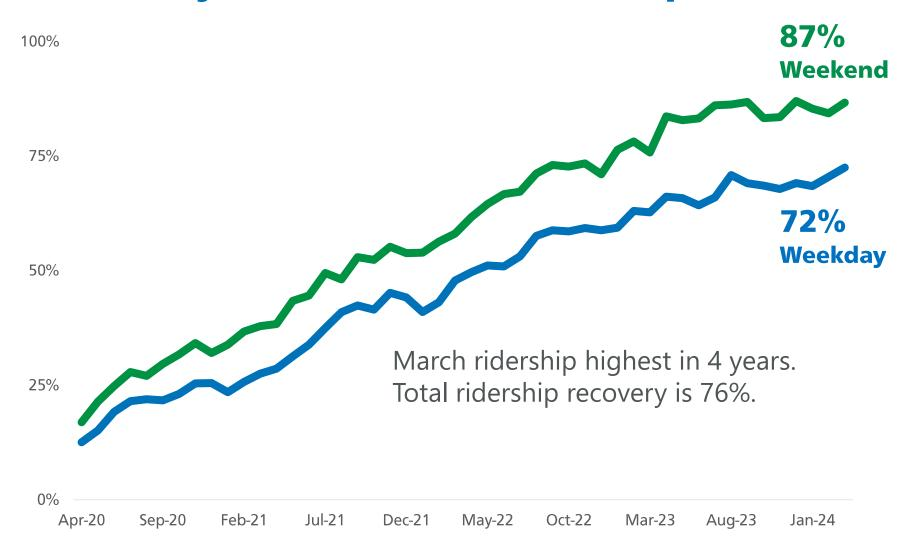
Top 10 Ridership Recovery Routes *March 2019 vs March 2024*

Lines connecting neighborhoods are seeing highest ridership recovery, particularly off-peak

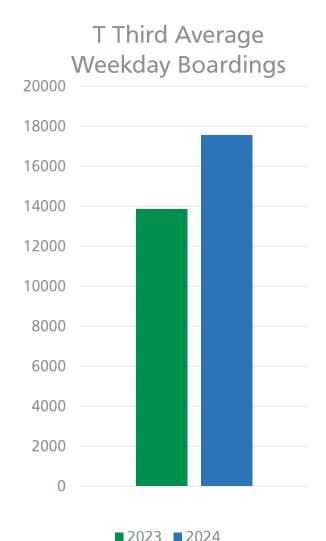


250%

Weekday and Weekend Ridership Trends



T Third Spotlight





Central Subway stations are helping drive ridership growth on the T Third:

- Yerba Buena / Moscone Center boardings up 26%
- Chinatown Rose Pak boardings up 25%
- Union Square / Market Street boardings up 9%

In Q1 2024, T Third ridership is up 27% from Q1 2023

SFMTA



Muni is Reliable

Historic bests for Muni service reliability achieved by:

- Minimizing customer waits with headway management that spaces buses and trains evenly
- Proactive maintenance
 - Using data to keep our system running and fix things before they break
 - Giving time for efficient subway maintenance with Fix It! Weeks quarterly that close service early for work
- New vehicles that have fewer maintenance issues and breakdowns
- Focusing resources on lines serving Muni Service Equity Strategy neighborhoods

Service Planning Transformation



Plan for 100% Service Delivery

- Wholly rebuilt service plan throughout pandemic
- Right-sized to schedule only what we can deliver 100%



Prioritize equity when making tradeoffs

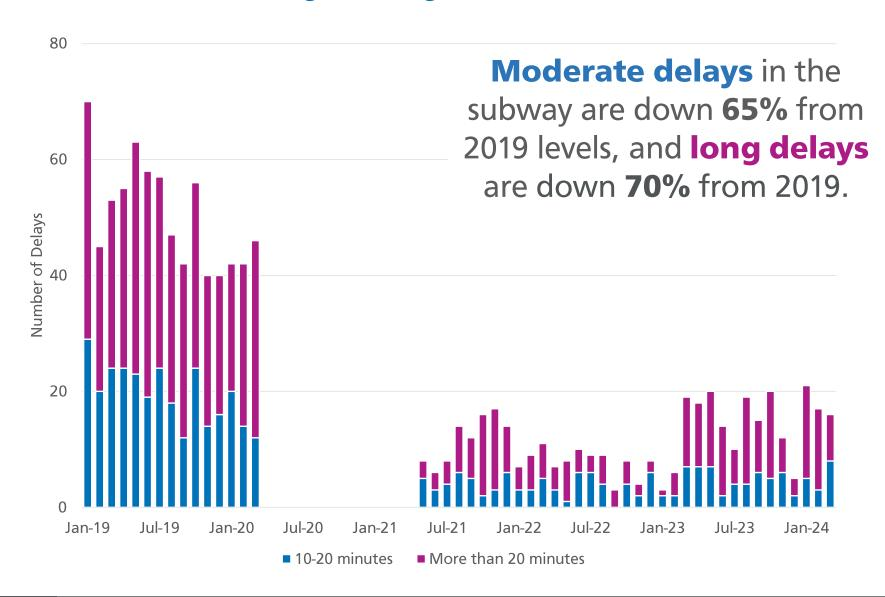
- Adopted data-driven Service Equity Strategy
- Equity communities receive proportional or more service



Measure outcomes and adjust

- Increased service change frequency, analytics
- Measure crowding in more precise increments

Subway Delay Reductions



Post-January 20 Changes - Weekdays

Routes with increased frequency

Percent of Trips with Crowding for Both Directions at 15 min Increments

			0600 AM Peak (6am-9am)									1400	School	(2pm	-4pm)										
				6	5			7	7			8	3		82	14			1	5			1	6	
Route	Frequency Change	Month	0-15 Min	15-30 Min	30-45 Min	45-60 Min	0-15 Min	15-30 Min	30-45 Min	45-60 Min	0-15 Min	15-30 Min	30-45 Min	45-60 Min	15-30 Min	30-45 Min	45-60 Min	0-15 Min	15-30 Min	30-45 Min	45-60 Min	0-15 Min	15-30 Min	30-45 Min	45-60 Min
24 Divisadero	Added trips in the AM and PM in peak direction only (+1 veh AM only)	Aug 2023 Sep 2023 Jan 2024 Feb 2024 Mar 2024	0% 0% 0% 0% 0%	0% 0% 0% 0% 0%	0% 0% 0% 0%	7% 7% 0% 0% 0%	9% 21% 4% 0% 0%	9% 24% 7% 10% 19%	12% 25% 8% 6% 8%	11% 5% 6% 7% 11%	5% 6% 3% 2% 4%	4% 2% 2% 8% 5%	2% 0% 0% 3% 2%	2% 10% 2% 2% 10%	0% 0% 0% 0%	3% 3% 4% 5% 7%	2% 8% 12% 10% 2%	0% 10% 11% 6% 7%	6% 16% 16% 32% 33%	25% 38% 17% 8% 11%	16% 16% 9% 14% 8%	9% 28% 11% 7% 15%	1% 2% 0% 2% 0%	7% 2% 3% 4% 5%	0% 7% 3% 2% 10%
29 Sunset	Added vehicles to increase service in the AM and PM peaks (+2 veh)	Aug 2023 Sep 2023 Jan 2024 Feb 2024 Mar 2024	0% 0% 0% 0% 0%	0% 0% 0% 0% 0%	0% 0% 0% 0% 0%	3% 0% 0% 0% 0%	20% 11% 5% 7% 5%	27% 47% 18% 18% 15%	22% 28% 30% 27% 23%	21% 33% 13% 20% 18%	15% 34% 8% 12% 8%	9% 10% 11% 10% 8%	3% 2% 1% 6% 5%	2% 0% 4% 5% 2%	16% 23% 12% 19% 20%	19% 33% 11% 17% 21%	19% 30% 20% 18% 11%	14% 37% 12% 10% 15%	18% 28% 14% 20% 24%	28% 49% 30% 43% 41%	28% 42% 18% 23% 20%	18% 24% 17% 13% 16%	8% 22% 9% 6% 7%	9% 5% 2% 5% 9%	4% 10% 3% 10% 12%
38R Geary Rapid	Added trips in the AM and PM in peak direction only	Aug 2023 Sep 2023 Jan 2024 Feb 2024 Mar 2024	0% 0% 0% 0% 0%	0% 0% 0% 0% 0%	0% 0% 0% 0% 0%	0% 1% 0% 0% 0%	0% 2% 1% 3% 4%	3% 6% 8% 1% 2%	3% 9% 5% 5% 4%	13% 27% 18% 19% 22%	12% 13% 15% 17% 22%	16% 15% 16% 17% 16%	1% 4% 5% 6% 7%	0% 1% 0% 2% 7%	1% 1% 0% 1% 2%	1% 1% 1% 1% 1% 2%	4% 5% 8% 9% 5%	1% 5% 2% 5% 4%	3% 2% 1% 5% 5%	8% 17% 11% 15% 17%	9% 11% 10% 9% 15%	6% 7% 4% 6% 11%	2% 4% 5% 6% 10%	8% 11% 13% 16% 20%	14% 18% 11% 10% 14%
44 O'Shaugh- nessy	Added vehicles to increase service in the AM and PM peaks (+1 veh)	Aug 2023 Sep 2023 Jan 2024 Feb 2024 Mar 2024	0% 0% 0% 0% 0%	0% 0% 0% 0% 0%	4% 5% 2% 0% 0%	18% 24% 4% 2% 2%	23% 21% 10% 5% 3%	20% 28% 30% 26% 30%	30% 49% 16% 27% 23%	20% 41% 23% 10% 19%	14% 21% 18% 29% 27%	2% 5% 7% 12% 35%	1% 5% 8% 14% 4%	2% 8% 9% 5% 2%	9% 12% 4% 5% 15%	3% 10% 4% 2% 13%	0% 8% 3% 5% 15%	16% 27% 12% 6% 16%	21% 7% 7% 22% 23%	28% 38% 23% 19% 21%	32% 56% 35% 31% 23%	13% 32% 24% 40% 42%	15% 23% 17% 9% 10%	4% 14% 11% 7% 5%	14% 7% 11% 5% 17%
48 Quintara- 24 th St	Added vehicles to increase peak service in the AM and PM peaks (+1 veh)	Aug 2023 Sep 2023 Jan 2024 Feb 2024 Mar 2024	0% 0% 0% 0% 0%	0% 0% 0% 0% 0%	0% 0% 0% 0% 0%	0% 0% 0% 0% 0%	3% 2% 2% 10% 10%	0% 13% 5% 5% 8%	23% 21% 18% 24% 10%	33% 61% 23% 32% 52%	27% 44% 15% 26% 34%	18% 27% 26% 28% 32%	2% 7% 9% 5% 14%	0% 2% 2% 5% 0%	2% 5% 2% 2% 10%	0% 8% 9% 10% 13%	17% 23% 11% 25% 24%	13% 15% 9% 20% 10%	17% 14% 13% 16% 18%	13% 34% 16% 34% 22%	15% 26% 19% 22% 17%	16% 20% 18% 8% 10%	11% 25% 4% 8% 8%	4% 5% 0% 0% 5%	9% 10% 2% 0% 5%
49 Van Ness- Mission	Added trips in the AM and PM in peak direction only	Aug 2023 Sep 2023 Jan 2024 Feb 2024 Mar 2024	0% 0% 0% 0% 0%	0% 0% 0% 0% 0%	2% 5% 1% 0%	7% 5% 2% 0% 1%	3% 13% 8% 4% 7%	22% 30% 12% 10% 11%	25% 40% 29% 28% 27%	8% 21% 20% 29% 28%	6% 28% 23% 23% 32%	8% 8% 6% 9% 7%	5% 6% 5% 7% 7%	1% 1% 0% 2% 0%	11% 15% 8% 8% 13%	13% 17% 15% 18% 16%	6% 16% 10% 10% 5%	3% 5% 5% 7% 15%	6% 11% 9% 4% 3%	4% 9% 6% 5% 11%	20% 41% 31% 36% 43%	24% 31% 21% 24% 20%	12% 13% 14% 8% 16%	16% 22% 15% 8% 8%	7% 14% 7% 4% 6%

Post-January 20 Changes – Weekdays

Routes with decreased frequency

- 5 Fulton: Over 10% change in percent of crowded trips on 5 Fulton during morning peak since making January 20 service change
- No significant change in crowding on other routes between fall and January 20 changes

	Per	cent of T	rips	with	Crov	vding	g for	Both	n Dire	ctio	ns							
	Frequency	NO 1.000	0600 AM Peak (6am-9am)			09	000 Mid	l-Day (9	9am-2pı	n)	1400 School (2pm-4pm)		1600 PM Peak (4pm-7pm)				00 Ever	
Route	Change	Month	6	7	8	9	10	11	12	13	14	15	16	17	18	19	20	21
5 Fulton	10 min to 12 min – combined 5 to 6 mins	Aug 2023 Sep 2023 Jan 2024 Feb 2024	0% 0% 0% 0%	1% 0% 1% 3%	11% 9% 14% 23%	0% 2% 2% 1%	0% 0% 0%	0% 0% 0%	3% 0% 0% 0%	1% 0% 0% 1%	1% 1% 0% 0%	2% 4% 2% 2%	5% 5% 2% 3%	5% 6% 4% 8%	3% 3% 0% 1%	0% 0% 0%	0% 0% 0% 0%	2% 0% 0% 0%
	3 (0 0 1111113	Mar 2024	0%	1%	19%	3%	1%	0%	1%	0%	0%	3%	2%	9%	1%	0%	0%	0%
5 Fulton Rapid	10 min to 12 min – combined 5 to 6 mins	Aug 2023 Sep 2023 Jan 2024 Feb 2024 Mar 2024		0% 1% 1% 3% 3%	2% 3% 3% 3% 2%	0% 0% 0% 0%	0% 0% 0% 0% 0%	1% 0% 0% 1% 0%	2% 0% 0% 0% 0%	2% 0% 0% 0% 0%	2% 0% 0% 0% 0%	2% 0% 0% 1% 0%	0% 0% 1% 2% 1%	2% 2% 3% 5% 3%	0% 2% 0% 0% 0%	0% 3% 0% 0% 0%		
9 San Bruno	10 min to 12 min – combined 5 to 6 mins	Aug 2023 Sep 2023 Jan 2024 Feb 2024 Mar 2024	1% 1% 1% 0% 1%	0% 2% 1% 3% 1%	0% 0% 0% 2% 1%	0% 0% 0% 0%	0% 0% 0% 0% 0%	0% 0% 0% 1% 0%	0% 0% 0% 1% 0%	0% 0% 1% 2% 0%	0% 0% 0% 1% 0%	0% 0% 1% 1% 1%	0% 2% 2% 2% 1%	0% 0% 0% 0% 0%	0% 0% 1% 0% 0%	0% 0% 0% 0% 0%	0% 0% 0% 0% 0%	0% 0% 0% 0% 0%
9R San Bruno Rapid	No change – combined 5 to 6 mins	Aug 2023 Sep 2023 Jan 2024 Feb 2024 Mar 2024	0% 0% 0% 0%	0% 0% 1% 1%	0% 0% 0% 0% 0%	0% 0% 0% 0% 0%	0% 0% 0% 0%	0% 0% 0% 0%	0% 0% 0% 0% 0%	0% 0% 0% 0%	0% 0% 0% 0%	0% 0% 0% 1% 0%	0% 0% 0% 0%	0% 0% 0% 0%	0% 0% 0% 0%			
33 Ashbury-18 th Street	15 min to 20 min	Aug 2023 Sep 2023 Jan 2024 Feb 2024 Mar 2024	0% 0% 0% 0%	1% 0% 0% 0%	6% 4% 3% 4% 3%	0% 0% 1% 2% 1%	0% 1% 0% 0%	0% 1% 0% 1%	0% 0% 0% 1% 0%	0% 0% 0% 1%	3% 1% 2% 4% 7%	4% 9% 6% 10% 9%	1% 1% 2% 4% 2%	3% 1% 0% 1% 2%	1% 0% 0% 0%	0% 0% 0% 0%	0% 0% 0% 0%	1% 0% 0% 0%

Post-January 20 Changes - Weekends

Route with decreased frequency

No significant change in crowding

	Percent of Trips with Crowding for Both Directions																	
	Frequency	0600 AM Peak (6am-9am)			0900 Mid-Day (9am-2pm)					1400 School (2pm-4pm)		1600 PM Peak (4pm-7pm)			1900 Evening (7pm-10pm)			
Route	Change	Month	6	7	8	9	10	11	12	13	14	15	16	17	18	19	20	21
5 Fulton	9 min to 10 min	Aug 2023	0%	0%	0%	0%	2%	4%	9%	12%	11%	5%	2%	0%	0%	1%	4%	10%
5 Fulton	9 111111 to 10 111111	Sep 2023	0%	0%	0%	0%	0%	1%	2%	3%	3%	3%	2%	5%	5%	2%	0%	2%
		Jan 2024	0%	0%	0%	0%	0%	0%	0%	1%	1%	1%	0%	0%	0%	0%	0%	0%
		Feb 2024	0%	0%	0%	0%	0%	0%	0%	0%	1%	1%	3%	1%	0%	1%	0%	0%
		Mar 2024	0%	0%	0%	0%	0%	0%	0%	2%	1%	4%	2%	0%	0%	2%	0%	0%

Route with increased frequency

• Decrease in crowding in the afternoon

	Percent of Trips with Crowding for Both Directions																	
	Frequency	0600 AM Peak (6am-9am)			09	0900 Mid-Day (9am-2pm)				1400 School (2pm-4pm)		1600 PM Peak (4pm-7pm)			1900 Evening (7pm-10pm)			
Route	Change	Month	6	7	8	9	10	11	12	13	14	15	16	17	18	19	20	21
28 19 th Avenue	13 min to 12	Aug 2023	0%	0%	0%	1%	8%	14%	36%	42%	39%	44%	52%	22%	12%	3%	0%	7%
20 15 Avenue		Sep 2023	0%	0%	0%	0%	4%	4%	14%	18%	32%	34%	28%	14%	7%	1%	1%	0%
	min	Jan 2024	0%	0%	0%	0%	1%	0%	1%	4%	2%	6%	1%	3%	0%	0%	0%	0%
		Feb 2024	0%	0%	0%	1%	0%	3%	6%	9%	1%	14%	6%	1%	0%	0%	2%	0%
		Mar 2024	0%	0%	2%	0%	1%	3%	3%	9%	8%	11%	14%	3%	2%	1%	0%	0%

Post January 20th Crowding Changes

Highlight of Effective Change

Example: 24 Divisadero

Inbound, AM Peak 7-8am

Time Period	Fall 2 (Septembe	2023 r - October)	Winter 2024 (January 20 – February 17)						
Time renou	Headway	% of Trips Over Capacity	Headway	% of Trips Over Capacity					
7:00-7:15 am	15	53%	9	0%					
7:15-7:30 am	10.5	35%	9	15%					
7:30-7:45 am	10	49%	9	30%					
7:45-8:00 am	10	16%	9	18%					

January 20 Schedule Changes

- Increased peak frequencies from 10 to 9 mins
- Started peak frequencies 30 mins earlier at 6:45am

Most Crowded Routes

with over 10% of trips crowded in both directions

Weekdays

		Time Period / Hour											
Route	Month		6am 8		chool 4pm) 15	1600 Peak (16							
1 CALIFOR	Mar 2024	16%	17%			22%	28%						
2 SUTTER	Mar 2024		14%										
5 FULTON	Mar 2024		19%										
8 BAYSHO	Mar 2024			12%									
8AX BAYSH	Mar 2024	12%											
12 FOLSO	Mar 2024		16%										
14R MISSI	Mar 2024	10%											
18 46TH AV	Mar 2024				12%								
22 FILLMO	Mar 2024	13%			15%	20%	11%						
24 DIVISAD	Mar 2024				14%								
28 19TH AV	Mar 2024		13%	12%	27%								
28R 19TH A	Mar 2024				14%								
29 SUNSET	Mar 2024	15%		16%	26%	11%							
30 STOCKT	Mar 2024				10%								
38R GEAR	Mar 2024		14%		10%	14%	11%						
44 O'SHAU	Mar 2024	19%	16%	13%	21%	19%							
45 UNION	Mar 2024		16%			12%							
48 QUINTA	Mar 2024	19%	21%	15%	17%								
49 VAN NE	Mar 2024	19%	12%	10%	19%	13%	12%						

Weekends

			Time Period / Hour									
			0900 Mid	1400 S (2pm	1600 PM P							
Route	•	Month	10	14	15	16						
1 CALIFOR		Mar 2024	11%	12%								
22 FILLMO		Mar 2024			11%	11%						
28 19TH AV		Mar 2024			11%	14%						
49 VAN NE		Mar 2024			12%							

Summer Service Change Summary

Anticipated Effective Date: July 20, 2024



Addressing Summer Demand

- Service increases on lines with historic vehicles
 - F Market & Wharves

 Like summer 2023, adding
 supplemental bus service on
 Embarcadero on weekends
 - Historic promotional programming starting May 30

Additional vintage streetcar service (including Boat Tram)
Mondays and Sundays
Ferry Plaza to Pier 39

Additional vintage cable car service Hyde, Chinatown, Cable Car museum loop Thursdays through Saturdays

Summer Service Change Summary

Anticipated Effective Date: July 20, 2024

Addressing School Demand

- Adding trips on the 28 19th
 Avenue and 48 Quintara-24th
 Street during school periods to prepare for school demand
 - Note: Identifying efficiencies to offset these increases to remain cost-neutral is underway

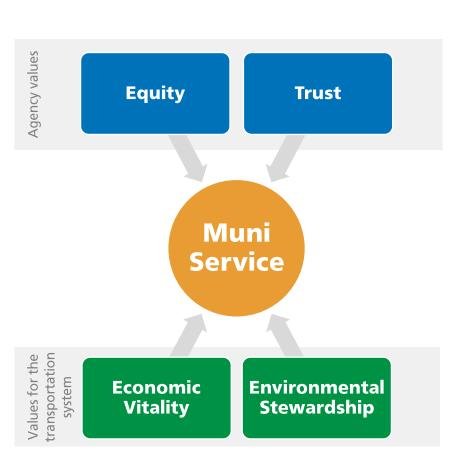
Project Integration

 Implementing remaining stop changes as part of the 29 Sunset Improvement Project and Safer Taylor Project



Muni Service Decision-Making Criteria

- Cost-neutral changes
- Neighborhoods identified by the Muni Service Equity Strategy
- Ridership demand (crowding) and frequency
- Minimum policy frequencies
- Access for people with disabilities and seniors
- Support economic recovery



Muni service criteria based on agency values

New Budget, new service evaluation process


- Use decision-making criteria including crowding data, customer input and feedback from Equity working group
- Identify service needs through the Biannual Service Evaluation process and Focus Line Workshops
- Apply Equity Strategy principles to respond and prioritize service changes
- Changes in FY25 and FY26 implemented 2-3 times per year



Service Improvements

Focus Line Workshops

- Operations teams identify priority routes every two weeks
- Conduct a review using a combination of data and in-service observations to identify performance issues
- Collaborate on effective solutions and strategize implementation across transit teams





Q1 Focus Lines

- 2 Sutter
- 5 Fulton
- 5R Fulton Rapid
- 12 Folsom/Pacific
- 14 Mission
- 14R Mission Rapid
- 22 Fillmore
- 43 Masonic

Up Next:

1 California, 7 Haight/Noriega, 9 San Bruno, 9R San Bruno Rapid, 38 Geary, 38R Geary Rapid



Engaging the Industry

- Sharing lessons learned, research needs, and engaging on best practices
- Recent examples include UITP site visit and UC Davis transit research symposium
- Currently helping LA with car-free Olympic planning with lessons learned from APEC



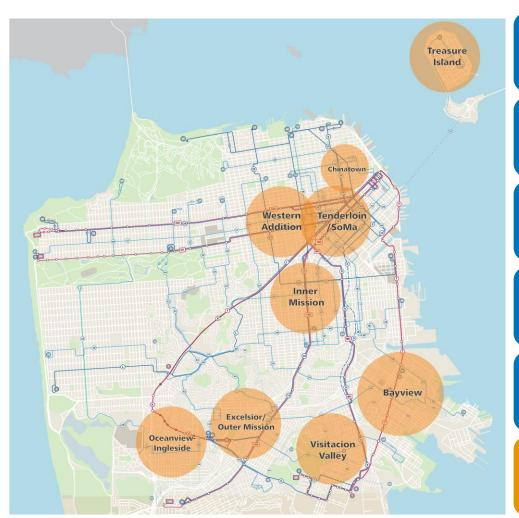
Upcoming Muni briefings



- Long term infrastructure needs
- E-bus pilot results
- Upcoming procurements
- Train Control Upgrade
 Project contracts
- Muni Forward updates



Muni Service Equity Strategy



Rooted in Muni Service Equity Policy

Builds on Title VI requirements

Neighborhood based approach with disability access addressed citywide

Policy developed in collaboration with transportation equity and affordable housing advocates

Ensures that investment in Muni system benefits people who rely on transit and need it most

Updated every two years and timed to inform the SFMTA's biennial budget