THIS PRINT COVERS CALENDAR ITEM NO.: 14

SAN FRANCISCO MUNICIPAL TRANSPORTATION AGENCY

DIVISION: Streets

BRIEF DESCRIPTION:

Adopting the 2021 San Francisco Municipal Transportation Agency's (SFMTA) 20-Year Capital Plan, a financially unconstrained summary and assessment of the SFMTA's anticipated Capital Needs required to reach the SFMTA's goals for the next 20 years.

SUMMARY:

- The Capital Plan is a summary of the SFMTA's anticipated Capital Needs for the upcoming 20 years from FY 2023 to FY 2042, which the agency estimates would cost approximately \$31.3 billion in 2020 dollars.
- A Capital Need is a concept included in the Capital Plan that has a planning-level description, timeframe to implement, and cost estimate. Identification of a Capital Need in the Capital Plan is a preliminary step in the project development lifecycle, but does not commit the agency to fund or approve a specific project or program.
- The Capital Plan is financially unconstrained, meaning that the identified Capital Needs are not limited by reasonably foreseeable revenues or resources.
- The Capital Plan contains an assessment of the Capital Needs to help inform capital investment priorities by assessing how they help move the City toward the "Values for the Transportation System."
- The Capital Plan contains "Capital Investment Packages," which highlight the key Capital Needs required to achieve specific outcomes over the next 20 years.

ENCLOSURES:

- 1. SFMTAB Resolution
- 2. 2021 SFMTA 20-Year Capital Plan

APPROVALS:		DATE
DIRECTOR	John John	November 11, 2021
SECRETARY_	dilm	November 11, 2021

ASSIGNED SFMTAB CALENDAR DATE: November 16, 2021

PAGE 2.

PURPOSE

Adopting the 2021 SFMTA 20-Year Capital Plan (Capital Plan), a financially unconstrained summary and assessment of the SFMTA's anticipated Capital Needs required to reach the SFMTA's goals for the next 20 years.

STRATEGIC PLAN GOALS AND TRANSIT FIRST POLICY PRINCIPLES

The item supports the following goals and objectives of the SFMTA Strategic Plan:

- Goal 1: Create a safer transportation experience for everyone.
 - Objective 1.1: Achieve Vision Zero by eliminating all traffic deaths.
 - Objective 1.2: Improve the safety of the transit system.
 - Objective 1.3: Improve security for transportation system users.
- Goal 2: Make transit and other sustainable modes of transportation the most attractive and preferred means of travel.
 - Objective 2.1: Improve transit service.
 - Objective 2.2: Enhance and expand use of the city's sustainable modes of transportation.
 - Objective 2.3: Manage congestion and parking demand to support the Transit First Policy.
- Goal 3: Improve the quality of life and environment in San Francisco and the region. Objective 3.1: Use agency programs and policies to advance San Francisco's commitment to equity.
 - Objective 3.2: Advance policies and decisions in support of sustainable transportation and land use principles.
 - Objective 3.4: Provide environmental stewardship to improve air quality, enhance resource efficiency, and address climate change.
- Goal 4: Create a workplace that delivers outstanding service.
 - Objective 4.2: Improve the safety, security, and functionality of SFMTA work environments.
 - Objective 4.3: Enhance customer service, public outreach, and engagement.
 - Objective 4.5: Increase the efficiency and effectiveness of business processes and project delivery through the implementation of best practices.

This item supports the following Transit First Policy Principles:

- 1. To ensure quality of life and economic health in San Francisco, the primary objective of the transportation system must be the safe and efficient movement of people and goods.
- 4. Transit-priority improvements, such as designated transit lanes and streets and improved signalization, shall be made to expedite the movement of public transit vehicles (including taxis and vanpools) and to improve pedestrian safety.
- 5. Pedestrian areas shall be enhanced wherever possible to improve the safety and

PAGE 3.

- comfort of pedestrians and to encourage travel by foot.
- 6. Bicycling shall be promoted by encouraging safe streets for riding, convenient access to transit, bicycle lanes, and secure bicycle parking.

DESCRIPTION

Overview of the SFMTA Capital Planning and Project Delivery Process

The SFMTA's 20-Year Capital Plan is the first step in the agency's capital planning and project delivery process, a multi-step process that identifies long-term needs for capital investments, develops projects to meet needs, matches funding to projects, and establishes near-term capital budgets. Updated every two years, the 20-Year Capital Plan is a financially unconstrained summary of the SFMTA's anticipated investment needs for the next 20 years. In this document, funding is not committed to any specific project. Instead, the Agency uses this planning effort as an opportunity to identify all capital investments that support its strategic goals and objectives. These investments include the replacement, renewal, improvement, expansion, or acquisition of capital assets. The Capital Plan does not include the costs for ongoing operations and maintenance related to these assets and infrastructure.

The Capital Needs outlined in this document are identified through the development of several Agency strategies, plans, and programs, as well as staff-identified needs to address potential safety issues and comply with City, State or federal mandates. Inclusion of a project or program in the 20-Year Capital Plan does not guarantee funding or approval. Collecting these Capital Needs into one document provides a clear and consistent starting point for the Agency to advocate for and secure federal, State, regional, and local funding.

Summary of 2021 Capital Needs

The 2021 Capital Needs derives from and updates the 2019 Capital Needs. Development of the 2021 Capital Needs included a comprehensive review of the 2019 Capital Needs, review of other planning documents, and input from the Capital Program managers and subject matter experts across the Agency. Based on this update, the SFMTA's Capital Needs have increased from \$30.6 billion in 2019 to \$31.3 billion in 2021, a 2.1% increase in current dollars.

Key updates include:

- All programs applied a 1.81% annual inflation rate to the 2019 figures.
- The Communications and IT program completed the following needs: On-Board Clipper Reader, Transportation On-Demand Platform / Internet of Things (IoT) Mesh Network Infrastructure, and High-Volume Cloud-Based Data Integration, Analytics, Reporting and Monitoring Platform.
- The Facility program increased the estimated costs for the Operator Convenience Stations Renewal Campaign, 1940 Harrison Street (Flynn) Facility Modernization, and Enforcement Headquarters Construction to better account for the total cost of the work, account for soft costs, and incorporate the battery-electric bus upgrade.

PAGE 4.

- The Fleet program increased the estimated cost for the Historic Vehicle Rehabilitation Program to include expanded investments in historic streetcars.
- The Transit Fixed Guideway program increased the estimated costs for the Cable Car Infrastructure State of Good Repair Program, Automatic Train Control System Wiring Replacement, and Train Control System Upgrade to better account for the total cost of work.
- The Transit Optimization and Expansion program added the Rail Expansion Capital Need to encompass three major rail expansion concepts and to replace formerly separate Capital Needs.

SFMTA Capital Programs

The SFMTA has established ten Capital Programs for each functional area of the Agency. Capital Needs are identified for each Capital Program. The table below provides a summary of the 2021 Capital Needs by Capital Program.

	Number of	2021 (Capital Needs
Capital Program	Capital Needs	(2020 dollars)	
Communications & IT	12	\$	203,900,000
Facility	24	\$	4,746,200,000
Fleet	13	\$	5,567,100,000
Parking	7	\$	693,800,000
Security	9	\$	567,000,000
Streets	9	\$	5,025,400,000
Taxi	6	\$	66,300,000
Traffic Signals & Signs	7	\$	1,514,700,000
Transit Fixed Guideway	12	\$	1,969,000,000
Transit Optimization & Expansion	14	\$	10,902,500,000
Grand Total	113	\$	31,255,900,000

Embedded within these ten Capital Programs are investments needed to improve accessibility, which allows the Agency to incorporate accessibility-related investments as part of projects from the start rather than as stand-alone projects or improvements added to the scope of projects at a later date.

The Capital Plan and corresponding Capital Programs do not include non-capital programs such as operations and maintenance work.

Capital Needs Assessment

Building upon previous Capital Plans, the 2021 SFMTA 20-Year Capital Plan contains an assessment of how the SFMTA's Capital Needs align with the "Values for the Transportation System" (Values) in its Strategic Plan. The Values are a clear and actionable set of statements

PAGE 5.

that the SFMTA will use to inform decisions on how to allocate its limited resources, including to deliver the SFMTA Strategic Plan, the 20-year Capital Plan, and the 5-year Capital Improvement Program. For each Value, staff, with the consultation of several stakeholders, identified indicators to highlight the unique reasons why the SFMTA invests in a Capital Need. For example, for the Safety Value, staff identified "Street Safety," "Transit System Safety," "Workplace Safety," and "Security" as the four indicators of Capital Needs that help advance the Safety Value. The assessment informs how the SFMTA will prioritize its capital investments and how the Agency communicates its key initiatives through the Capital Investment Packages.

Strategic Plan Values used as Capital Plan Criteria

- Equity
- Accessibility
- Safety
- Inclusivity
- Economic Vitality
- Service Quality
- Resiliency
- Environmental Stewardship
- Livability
- Climate Action
- Trust
- Accountability
- Transparency

Capital Investment Packages Summary

The Capital Plan includes five Capital Investment Packages, which highlight the types of investments the SFMTA needs to make to achieve specific outcomes over the next 20 years. These Capital Investment Packages are based on the key recommendations of ConnectSF, a multi-agency collaborative process to build an effective, equitable, and sustainable transportation system for San Francisco's future. Each package includes a policy goal and objective and a list of key Capital Needs for the respective package. For example, the "Make Streets Safer" Package includes Capital Needs from the Streets, Signals and Signs, and Transit Optimization programs, and supports the Values of Equity, Safety, and Accessibility, among others.

The collection of Capital Investment Packages is not meant to be exhaustive; it is meant to highlight the key investments that the SFMTA would require to make progress toward its goals. Additionally, these packages are interdependent. In order for the SFMTA to expand its network, it must first make the existing transportation system work, including upgrading its facilities and transit fleet, make streets safer, and make the transportation system universally accessible.

The Capital Investment Packages to be included in the Capital Plan are:

Make Streets Safer

PAGE 6.

- Make the Transportation System Universally Accessible
- Make the Transportation System Work
 - Facilities Modernization
 - o Transit Modernization
 - System Electrification
 - Walking and Biking Network
- Renew and Modernize the Rail System
- Build the Five-minute Network and Expand the Rail Network

STAKEHOLDER ENGAGEMENT

Staff engaged several stakeholders, including transportation advocacy groups, equity-focused community groups, the SFMTA Citizens' Advisory Council, and the SFMTA Policy and Governance Committee. Comments spanned recommendations to prioritize specific values in the Capital Plan criteria as well as general recommendations for improving the capital planning and project delivery process. Staff used the feedback to inform development of the Capital Plan. Here is a summary of what the SFMTA heard from its stakeholders:

- Make transit reliability a top-level value in the Capital Plan criteria and indicators, recognizing that the Charter specifies this as a key criterion for evaluating the agency's performance.
- Prioritize safety and access in capital projects, like traffic calming and mid-block crosswalks.
- Equity for seniors and people with disabilities is important, in addition to people of color.
- Prioritize pedestrian projects, as they help advance many of the Agency's values, such as Equity, Trust, Safety, Livability, and Economic Vitality, which are often cut entirely or at the bottom of priorities.
- To increase livability, fund intracity transit across neighborhoods and provide more neighborhood service that can navigate through the hilly neighborhoods.
- When a Capital Need becomes a project, increase accountability to address financial and construction impacts.

ALTERNATIVES CONSIDERED

The agency's Capital Plan and Program Policies call for the development of the 20-Year Capital Plan every two years. The Capital Plan is needed to inform other local and regional planning efforts, including the SFMTA 5-Year Capital Improvement Program, the Regional Transportation Plan (Plan Bay Area), the San Francisco Transportation Plan, and potential transportation revenue measures. Updating the Capital Plan is critical to ensuring transparency and accuracy in the Agency's coordination with its local and regional partners.

The Capital Plan is one of the tools the SFMTA uses to be responsible stewards of public funds and be more transparent in the capital planning and project delivery process through collaboration, better communication, and accountability across divisions. Without the Capital

PAGE 7.

Plan, the SFMTA would have to develop Capital Needs for each long-range plan individually. The Capital Plan allows the SFMTA to look at its long-range capital investments holistically, so that the SFMTA can make more data-driven, coordinated, and effective capital planning decisions.

FUNDING IMPACT

The Capital Plan is a financially unconstrained plan, meaning that the identified Capital Needs are not limited to reasonably foreseeable revenues, and does not commit the SFMTA to fund or implement specific projects. Additional Board action is required before funding is committed to specific projects identified in the Capital Plan.

ENVIRONMENTAL REVIEW

On July 7, 2021, the SFMTA, under authority delegated by the Planning Department, determined that the 2021 SFMTA 20-Year Capital Plan is not a "project" under the California Environmental Quality Act (CEQA) pursuant to Title 14 of the California Code of Regulations, Sections 15060(c) and 15378(b).

A copy of the CEQA determination is on file with the Secretary to the SFMTA Board of Directors and is incorporated herein by reference.

OTHER APPROVALS RECEIVED OR STILL REQUIRED

None.

The City Attorney's Office has reviewed this report.

RECOMMENDATION

SFMTA staff recommends that the SFMTA Board of Directors adopt the 2021 SFMTA 20-Year Capital Plan, a financially unconstrained summary and assessment of the SFMTA's anticipated Capital Needs required to reach the SFMTA's goals for the next 20 years.

SAN FRANCISCO MUNICIPAL TRANSPORTATION AGENCY BOARD OF DIRECTORS

RESOLUTION No.	

WHEREAS, The Capital Plan is a summary of the SFMTA's anticipated Capital Needs for the upcoming 20 years, from FY 2023 to FY 2042, which the Agency estimates would cost approximately \$31.3 billion in 2020 dollars; and,

WHEREAS, A Capital Need is a concept included in the Capital Plan that has a planning-level description, timeframe to implement, and cost estimate; identification of a Capital Need in the Capital Plan is a required step in the SFMTA project development lifecycle, but does not commit the SFMTA to fund or approve a specific project or program; and,

WHEREAS, The Capital Plan is financially unconstrained, meaning that the identified Capital Needs are not limited by reasonably foreseeable revenues or resources; and,

WHEREAS, The Capital Plan contains an assessment of the Capital Needs by evaluating how they help move the City toward the "Values for the Transportation System," a clear and actionable set of statements which the SFMTA will use to inform decisions on how to allocate its limited resources in delivering capital projects; and,

WHEREAS; The Capital Investment Packages contained in the Capital Plan highlight the key Capital Needs required to achieve specific outcomes over the next 20 years; and,

WHEREAS, On July 7, 2021, under authority delegated by the Planning Department, the SFMTA determined that the 2021 SFMTA 20-Year Capital Plan is not a "project" under the California Environmental Quality Act (CEQA) pursuant to Title 14 of the California Code of Regulations, Sections 15060(c) and 15378(b); and,

WHEREAS, A copy of the CEQA determination is on file with the Secretary to the SFMTA Board of Directors, and is incorporated herein by reference; now, therefore be it

RESOLVED, That the San Francisco Municipal Transportation Agency Board of Directors adopts the 2021 SFMTA 20-Year Capital Plan, a financially unconstrained summary and assessment of the SFMTA's anticipated Capital Needs required to reach the SFMTA's goals for the next 20 years.

I certify that the foregoing resolution was adopted by the San Francisco Municipal Transportation Agency Board of Directors at its meeting of November 16, 2021.

Secretary to the Board of Directors
San Francisco Municipal Transportation Agency



San Francisco Municipal Transportation Agency





Contents

The SFMTA by the Numbers4			
Capital Plan by the Numbers6			
Introduction7			
About the SFMTA8			
The SFMTA Capital Planning and Project Delivery Process			
Long-term Capital Planning: The 20-Year Capital Plan9			
Near-Term Capital Planning: 5-Year Capital Improvement Program (CIP) & 2-Year Capital Budget12			
Cross-Functional Coordination			
Capital Needs Summary 14			
Summary of the 2019 Capital Needs vs. 2021 Capital Needs			
2021 Updates from the 2019 Capital Plan15			
Capital Needs Assessment Process16			
Values for the Transportation System 17			
Assessment Framework and Process			
Community Outreach and Engagement19			
Criteria and Indicators			
Next Steps23			
Capital Investment Packages25			
Make Streets Safer26			
Make the Transportation System Universally Accessible28			
Make the Transportation System Work - Facilities Modernization30			
Make the Transportation System Work - Transit Modernization32			
Make the Transportation System Work - System Electrification34			
Make the Transportation System Work - Walking and Biking Network			
Renew and Modernize the Rail System38			
Build the Five-minute Network and Expand the Rail Network			

. 4	2021 Capital Needs and Assessment	43
. 6	Capital Need Characteristics	44
. 7	Communications & Information Technology	
. 8	Capital Program	46
	Facility Capital Program	
. 9	Fleet Capital Program	64
0	Parking Capital Program	72
9	Security Capital Program	76
	Streets Capital Program	82
12	Taxi Capital Program	88
12	Traffic Signals & Signs Capital Program	92
14	Transit Fixed Guideway Capital Program	96
1.1	Transit Optimization & Expansion Capital Program1	02
14	Capital Needs Assessment Matrix 1	
15	Communications & Information Technology	10
16 17	Capital Program	110
18	Facility Capital Program	114
19	Fleet Capital Program1	124
19	Parking Capital Program1	28
23	Security Capital Program1	30
25 25	Streets Capital Program1	34
23 26	Taxi Capital Program1	38
20	Traffic Signals & Signs Capital Program1	40
28	Transit Fixed Guideway Capital Program	42
	Transit Optimization & Expansion Capital	
30	Program1	46
	Appendix 1	54
32	Inputs to the Capital Plan1	54
34	Relationship to Local and Regional Programs1	55
	Capital Need Cost Estimates Scopes 1	56
36 38	SFMTA Leadership1	66

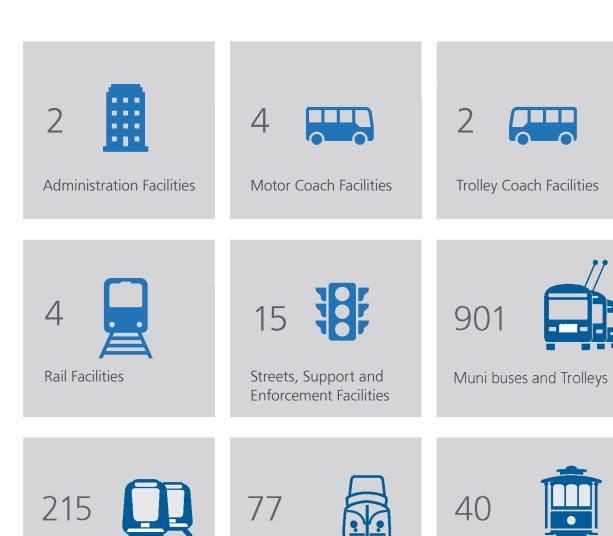
The SFMTA by the Numbers

149 Breda; 66 LRV4

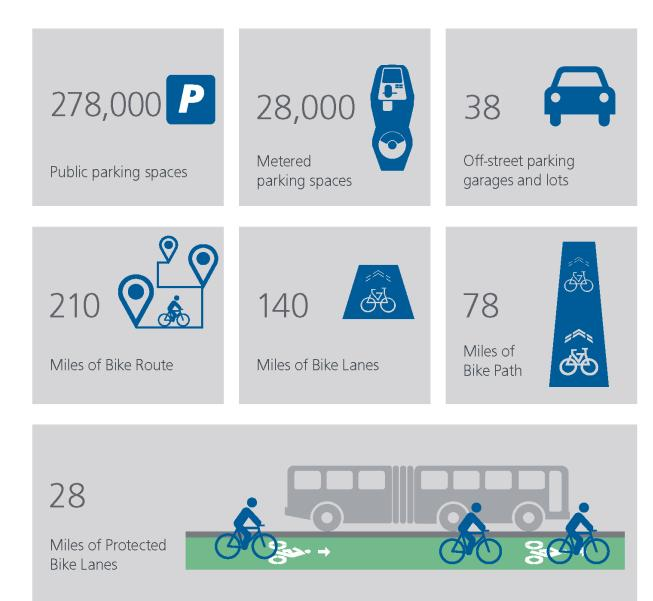
1,247

Signalized

intersections









Capital Plan by the Numbers

20-Year

Horizon from FY 2023 to FY 2042

5

Capital Investment Packages

Values for the Transportation System, including...

24
Indicators of our
Values

113
Capital Needs, across...

10 Capital Programs

\$31.3 B in Capital Needs over

the next 20 years, including...

\$11.7 B

in Capital Needs that primarily *restore* the transportation system

\$9.0 B in Capital Needs that primarily *enhance* the transportation system

> \$10.6 B in Capital Needs that primarily *expand* the transportation system

Introduction

Before the San Francisco Municipal Transportation Agency (SFMTA) invests in bike lanes, upgrades its transit fleet, or makes accessibility improvements, each project goes through a comprehensive process to assess and prioritize Capital Needs. This process starts with defining the SFMTA's investments first by its Values for the Transportation System so that, in times like today, the SFMTA can make more well-informed decisions when prioritizing future investments. That decision starts with the SFMTA 20-Year Capital Plan.

The SFMTA 20-Year Capital Plan (Capital Plan) is an assessment of all the Capital Needs identified to meet the SFMTA's Strategic Plan goals over the next 20 years. The Capital Plan is financially unconstrained, meaning that it identifies Capital Needs for which funding has not yet been identified, and the needs identified do not need to fit within specific financial limits. Updated every two years, the Capital Plan consolidates Capital Needs, which have a description, duration, and cost estimate but not a scope, schedule, or budget, developed through other planning efforts. Building upon previous Capital Plans, this Capital Plan contains an assessment of the Capital Needs to help establish capital investment priorities by assessing how they help move the City toward the Values for the Transportation System (Values). The SFMTA then uses the Capital Plan as one of many inputs to help prioritize capital investments in the 5-Year Capital Improvement Program, the 2-Year Capital Budget, and other local and regional plans and programs like the potential regional transportation revenue measure.

All the work in the Capital Plan translates to real, tangible capital investments that the SFMTA uses for both short-term and long-term decision-making. For example, previous Capital Plans prioritized Muni

Forward Capital Needs because it aligns with our Values, including Safety and Service Quality. Last year, amid the budget shortfall, we saw how quickly and effectively the SFMTA can respond to a rapidly changing transportation landscape that the COVID-19 pandemic brought us and the resulting short-term capital investments, like the Temporary Emergency Transit Lanes program or the Slow Streets program, from the SFMTA Transportation Recovery Plan. The previous work in the Capital Plan helped us make those hard trade-offs in the Transportation Recovery Plan by looking holistically at our investments.



Like previous Capital Plans, the 2021 SFMTA 20-Year Capital Plan is where our Capital Needs meet our values so the SFMTA can be accountable and transparent to the public. This document further details the role of the Capital Plan in the SFMTA; provides a summary, assessment, and analysis of the \$31.3 billion in Capital Needs over the next 20-years; and presents Capital Needs packages based on critical functions of the agency in order to reach the SFMTA's strategic goals and values.

About the SFMTA

Who We Are

The San Francisco Municipal Transportation Agency (SFMTA) is the department of the City and County of San Francisco responsible for the management of all ground transportation in the City. The SFMTA was established in 1999 when Proposition E amended the City Charter to merge the San Francisco Municipal Railway (Muni) with the Department of Parking and Traffic (DPT), followed by the Taxi Commission in 2007. This integrated approach allowed the organization to manage the streets more effectively, as well as advance the City's Transit First policy. The SFMTA is governed by a Board of Directors who are appointed by the Mayor and confirmed by the San Francisco Board of Supervisors. The SFMTA Board provides policy oversight for the Agency, reviewing and approving its budget, contracts, fees, fines, and fare changes ensuring representation of the public interest.

What We Do

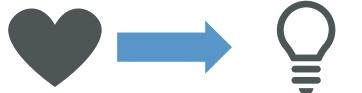
The SFMTA oversees the Municipal Railway (Muni) public transit system, as well as bicycling, paratransit,

parking, traffic, pedestrian infrastructure, curb management, taxis, shuttles, and shared mobility. Today, Muni is the eighth largest provider of transit passenger trips in the nation with a diverse fleet of vehicles – hybrid bus, trolley bus, light rail, historic streetcar, and cable car. The SFMTA also manages paratransit service for people unable to use other forms of transit, regulates taxi companies and commuter shuttles, oversees both on and off-street public parking; plans, installs and maintains traffic signage, and bike and pedestrian facilities.

The SFMTA provides long-range forecasts for the Agency's fleets and facilities, public rights-of-way, and review expected transportation needs of proposed land-use development with private developers and other partners. The SFMTA also partners with City and regional agencies to work toward long-term transportation, housing, and equity goals. Through these various functions, SFMTA actions affect every person who lives, works in, or visits the City. The SFMTA also contributes to regional efforts to attain California's climate and sustainability goals and support our quality of life and economic vitality.



The SFMTA Capital Planning and Project **Delivery Process**







Strategic Plan

- Values for the Transportation
- Agency Values define our investments

Capital Plan

- 20-year horizon
- Funding not committed
- Broadly-defined investments with description, timeframe & cost estimate

Capital Improvement Program

- 5-year horizon
- At least 90% funding committed
- Specific projects with defined scope, schedule & budget

Long-term Capital Planning: The 20-Year Capital Plan

The SFMTA's 20-Year Capital Plan is the first step in the agency's capital planning and project delivery process, a multi-step process that identifies long-term needs for capital investments, develops projects to meet needs, matches funding to projects, and establishes near-term capital budgets. Updated every two years, the 20-Year Capital Plan is a financially unconstrained summary of the SFMTA's anticipated investment needs for the next 20 years. In this document, funding is not committed to any specific project. Instead, the agency uses this planning effort as an opportunity to identify all capital investments that support its strategic goals and objectives. These investments include the replacement,

renewal, improvement, expansion, or acquisition of capital assets. The Capital Plan does not include the costs for ongoing operations and maintenance related to those assets and infrastructure.

The Capital Needs outlined in this document are identified through the development of several agency strategies, plans, and programs, as well as staffidentified needs to address potential safety issues and comply with city, state or federal mandates. Inclusion of a project or program in the 20-Year Capital Plan does not guarantee funding or approval. Collecting these Capital Needs into one document provides a clear and consistent starting point for the agency to advocate for and secure federal, state, regional, and local funding.



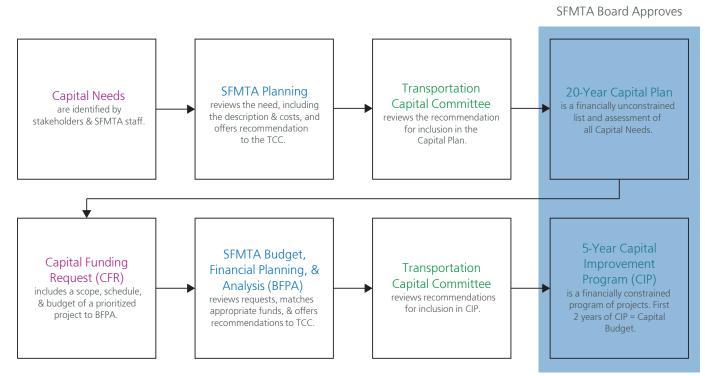
Inputs to the Capital Plan include: ConnectSF, SFMTA Strategic Plan, 2019 Bike Program Report, 2017 SFMTA Facilities Framework, SFMTA State of Good Repair Report, Vision Zero Action Strategy, Muni Forward Implementation Network, and SFMTA Bus Fleet Management Plan, among other plans and strategy documents. Please see the Appendix for descriptions of the inputs to the Capital Plan.

The Capital Plan is used to inform transportation funding priorities for the City and County of San Francisco, including the City and County of San Francisco's Capital Plan, the San Francisco Transportation Plan, Plan Bay Area, a potential regional transportation measure, and a potential federal transportation funding bill. Please see the Appendix for descriptions of the outputs of the Capital Plan.

The Capital Plan is one of the tools the SFMTA uses to be responsible stewards of public funds and be more transparent in the capital planning and capital project delivery process through collaboration, better communication, and accountability across staff units. Without the Capital Plan, the SFMTA would have to develop Capital Needs for each long-range plan individually. The Capital Plan allows the SFMTA to look at its long-range capital investments holistically so that the SFMTA can make more data-driven, coordinated, and effective capital planning decisions.

The Capital Plan has five main purposes:

- Provide a pathway to meet our strategic goals by defining long-range Capital Needs.
- 2 Inform local and regional plans by advocating for our long-range Capital Needs.
- Help coordinate the implementation of SFMTA plans, programs, and strategies by summarizing our Capital Needs in one place.
- Inform development of the 5-Year CIP by providing a comprehensive list of potential capital investment needs and how they help achieve our transportation goals.
- Create accountability and build trust with different stakeholders by communicating our long-term Capital Needs comprehensively.



Near-Term Capital Planning: 5-Year Capital Improvement Program (CIP) & 2-Year Capital Budget

All projects seeking capital funding must be included in the 20-Year Capital Plan to be eligible for inclusion in the financially constrained 5-Year Capital Improvement Program (CIP). Whereas the 20-Year Capital Plan includes all potential capital investments, referred to as Capital Needs, the 5-Year CIP identifies which projects are planned to be initiated in the next five years, along with projected funding sources, budgets, and schedules for those projects. Once included in the CIP, those investments will not be included in the next cycle of the 20-Year Capital Plan. Both the 20-Year Capital Plan and 5-Year CIP are dynamic documents that may be changed or adjusted as needs arise or conditions change.

The 2-Year Capital Budget represents a list of capital projects that have been approved by the SFMTA Board for implementation. The 2-Year Capital Budget is largely based on the first two years of the 5-Year CIP and must have full funding plans. The 2-Year Capital Budget must be approved by the SFMTA Board by April of each even-numbered year.

Cross-Functional Coordination

Given the diverse functions of the SFMTA, the agency established ten Capital Programs to categorize the capital investments and ensure all needs are addressed. Representatives from each of the ten programs convene regularly at the Transportation Capital Committee to manage the Capital Program.

Transportation Capital Committee

The Transportation Capital Committee (TCC) is an internal, cross-divisional, staff-led body responsible for approving, amending, and implementing the 20-Year Capital Plan, the 5-Year CIP, and the 2-Year Capital Budget. Representatives of each of the SFMTA's ten Capital Program areas meet once a month to review and formally confirm the addition of new capital projects to the 20-Year Capital Plan or CIP, as well as discuss any changes to the scope, schedule, and budget of existing projects. Additionally, the TCC administers the agencywide Project Integration Process to promote intra-agency collaboration between Capital Programs as capital projects are first defining their scope of work. Through

the documentation of these discussions and updates, the TCC ensures transparency into the SFMTA's funding decisions.

SFMTA Capital Programs

The ten Capital Programs allow for each functional area of the SFMTA to identify its Capital Needs and better coordinate across the agency.

Communications & Information Technology (IT)
 12 Capital Needs totaling \$204 million

This program supports the planning, design and implementation of IT infrastructure projects across the city, from Wi-Fi and telephony systems at SFMTA worksites, to the fiber network that provides the internal communication backbone of the Muni Metro system.

Facility

24 Capital Needs totaling \$4,746 million

This program supports the modernization and expansion of agency facilities to make them safer, more efficient, and able to accommodate both fleet expansion and the planned transition to an all battery-electric fleet. The Capital Needs identified in this program will also ensure that all SFMTA employees have a safe, comfortable and optimal working environment.

Flee

13 Capital Needs totaling \$5,567 million

This program plans for the rehabilitation or replacement of vehicles as they near the end of their useful life, avoiding costly repairs and service interruptions caused by vehicle failures. This program also includes the expansion of the fleet that helps alleviate overcrowding and expand service, as well as procure new vehicles to transition to an all battery-electric fleet.

Parking

13 Capital Needs totaling \$5,667 million

This program supports the planning, design, rehabilitation, and construction to support the operation of public parking garages, as well as the street infrastructure and facilities related to public parking.

Security

9 Capital Needs totaling \$567 million

This program plans, designs, and implements

security initiatives, including in case of a natural disaster, terrorist attack, or other emergency situations.

Streets

9 Capital Needs totaling \$5,025 million

This program brings together pedestrian, bicycle, traffic calming, and school-related projects into an integrated list of investments to make city streets safe and enjoyable places to travel for all modes. It also includes investments in infrastructure for regulated, shared mobility options in the city.

Taxi

6 Capital Needs totaling \$66 million

This program plans, designs, and implements improvements to the taxi system and that provide a better customer experience for all taxi users.

Traffic Signals and Signs 7 Capital Needs totaling \$1,515 million

This program provides for upgrading, replacing, and constructing new traffic signals and signal infrastructure to improve safety and manage traffic congestion.

Transit Fixed Guideway 12 Capital Needs totaling \$1,989 million


This program helps maintain, replace, and enhance Muni's fixed guideway systems, including light rail, trolley coach, historic streetcar, and cable car lines. This includes investments in track replacement, maintenance of Muni's overhead wires and substations, and the train control system.

Transit Optimization and Expansion 14 Capital Needs totaling \$10,903 million

This program of projects improves reliability, increases capacity, and increases the safety and comfort of Muni transit service.

Embedded within these ten Capital Programs are investments needed to improve accessibility. Including these needs across existing Capital Needs allows the agency to incorporate accessibility-related investments as part of projects from the start rather than as standalone projects or improvements added to the scope of projects at a later date.

The Capital Plan and corresponding Capital Programs do not include non-capital programs such as operations and maintenance work.

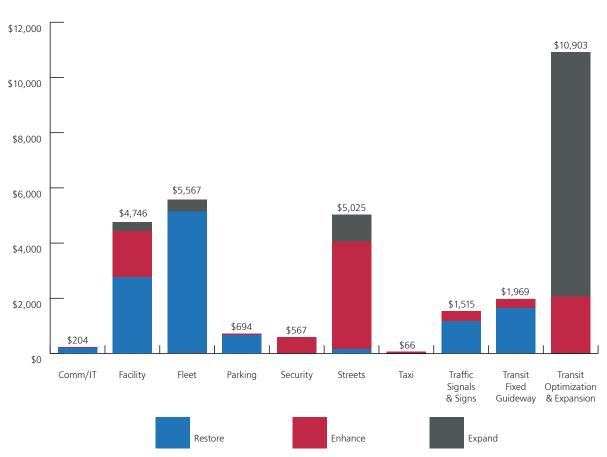


Capital Needs Summary

Summary of the 2019 Capital Needs vs. 2021 Capital Needs

Capital Program	2019 Total Capital Needs	2021 Total Capital Needs	Percent Change
Communications & IT	\$217,800,000	\$203,900,000	-6.4%
Facility	\$4,598,600,000	\$4,746,200,000	3.2%
Fleet	\$5,418,900,000	\$5,567,100,000	2.7%
Parking	\$680,600,000	\$693,800,000	1.9%
Security	\$556,800,000	\$567,000,000	1.8%
Streets	\$4,936,100,000	\$5,025,400,000	1.8%
Taxi	\$65,100,000	\$66,300,000	1.9%
Traffic Signals & Signs	\$1,487,800,000	\$1,514,700,000	1.8%
Transit Fixed Guideway	\$1,790,800,000	\$1,969,000,000	9.9%
Transit Optimization & Expansion	\$10,859,500,000	\$10,902,500,000	0.4%
Grand Total	\$30,611,900,000	\$31,255,900,000	

TOTAL COST (IN \$ MILLIONS) OF CAPITAL NEEDS BY CAPITAL PROGRAM



2021 Updates from the 2019 Capital Plan

The Capital Plan covers the agency's Capital Needs over the next 20 years based on what we currently know and can reasonably predict. The 2021 Capital Needs derives from and updates the 2019 Capital Needs. Development of the 2021 Capital Needs included a comprehensive review of the 2019 Capital Needs, review of other planning documents, and input from the Capital Program Managers and subject matter experts across the agency.

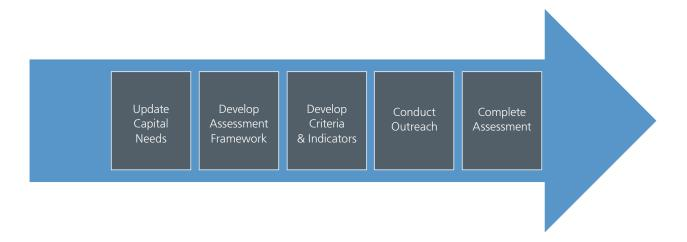
Overall, there was not a significant change in the 2021 Capital Needs. Based upon this update, the SFMTA's Capital Needs have increased from \$30.6 billion in 2019 to \$31.3 billion in 2021, a 2.1% increase in nominal dollars. For Key updates include:

- All programs applied a 1.81% annual inflation rate to the 2019 figures.
- The Communications and IT program addressed the following needs: On-Board Clipper Reader, Transportation On-Demand Platform / Internet of Things (IoT) Mesh Network Infrastructure, and High-Volume Cloud-Based Data Integration, Analytics, Reporting and Monitoring Platform.
- The Facility program increased the estimated cost for Operator Convenience Stations Renewal Campaign by approximately \$200,000 to account for a gap in current funding, increased the estimated cost for 1940 Harrison Street (Flynn) Facility Modernization by \$50,000,000 to add costs for the battery-electric bus upgrade, and increased the estimated cost for Enforcement Headquarters Construction by \$16,500,000 to account for additions to construction costs, rent for a temporary building, environmental review, and moving costs.

- The Fleet program increased the estimated cost for Historic Vehicle Rehabilitation (Program) by \$52,100,000 to include expanded investments in historic streetcars reflected in the 2019 Historic Streetcar Action Plan.
- The Transit Fixed Guideway program increased the estimated cost for Cable Car Infrastructure State of Good Repair (Program) by \$15,300,000 to account for an increase in the cost of work; increased the estimated cost for Automatic Train Control System Wiring Replacement by \$36,000,000 to incorporate additional years in operation not accounted for plus soft costs; and increased the estimated cost for Train Control System Upgrade by \$139,100,000 to reflect increased planning, design, and construction cost for facilities, supporting technology, and system integration and to better account for the total cost of work.
- The Transit Optimization and Expansion program added the Rail Expansion Capital Need, which includes three major rail expansion concepts from the ConnectSF Transit Strategy: Geary Rail (connecting to the regional Link21 program), Central Subway Phase 3, and Caltrain System (including Downtown Extension (DTX) and Bayview Station). Rail Expansion replaces formerly separate needs of the Muni Subway Expansion Project, Geary Rail Transit, Geneva Avenue Light Rail Transit Extension, Geneva/Harney Avenue Bus Rapid Transit, and T-Third Phase 3 to Fisherman's Wharf. The estimated cost for these concepts was not ready at time of publication of the 2021 20-Year Capital Plan.

15

Capital Needs Assessment Process



Building upon previous Capital Plans, the 2021 SFMTA 20-Year Capital Plan contains an assessment of how the SFMTA's Capital Needs move the SFMTA toward its values. The SFMTA has Values for the Transportation System (Values), including Equity, Safety, and Climate Action. The Values are a clear and actionable set of statements that the SFMTA will use to inform decisions on how to best allocate its limited resources, including to deliver the SFMTA Strategic Plan, the 20-year Capital Plan, and the 5-year Capital Improvement Program. The Capital Needs assessment allows the SFMTA to assess its Capital Needs before they become a project. The objective of the Capital Needs assessment is to not only highlight the unique reasons for how the SFMTA's Capital Needs move the city toward its values, but also

to be a useful tool for making hard trade-offs in decision making and help the SFMTA be more accountable and transparent to the public.

The Capital Plan is where the agency's Capital Needs and values meet. SFMTA staff have defined Capital Plan criteria and indicators based on the Values for the Transportation System to help the SFMTA answer the question, "To what degree does a specific Capital Need advance the Agency toward a specific Value?". For each criterion, there are corresponding indicators that support toward that criterion. The following section outlines the Values for the Transportation System, a summary of the Assessment Framework and Process, and Community Outreach and Engagement.

To what degree does a specific Capital Need Capital Values advance the Needs SFMTA toward a specific Value?

Values for the Transportation System

4

IRUST

The Values for the Transportation System, developed as part of the SFMTA Strategic Plan, are statements that are used to inform decision-making about how to best allocate the SFMTA's limited resources in order to uphold the highest public good. They are straight-forward and actionable, linked with clear performance metrics, and help the SFMTA assess the degree to which the SFMTA succeeds or fails at meeting the Values.



Resiliency : A transportation system prepared for rapid economic, environmental and social change.

Environmental Stewardship: Protection of the environment and improving the quality ENVIRONMENTAL STEWARDSHIP of life in San Francisco.

Livability: Implementation of the Transit First Policy to make getting around by Muni, walking and biking easy.

> **Climate Action**: Implementation of policies and infrastructure to protect communities and reduce carbon emissions.

Trust: Strengthening the social and cultural connections of the city and building confidence in the agency.

Accountability: Responsible stewardship of public funds through efficient provision of projects and services that meet the needs of the public.



Assessment Framework and Process

The Capital Plan assessment allows the SFMTA to answer the question, "To what degree does a specific Capital Need advance the SFMTA toward a specific Value?". For each Value, staff, with the consultation of several stakeholders, identified indicators to highlight the unique reasons why the SFMTA invests in a Capital Need. For example, for the Safety Value, staff identified Street Safety, Transit System Safety, Workplace Safety, and Security as the four indicators of Capital Needs that help advance the Value of Safety. Using these indicators of our values, staff assessed each Capital Need based on if it has a primary impact, a secondary impact, or little to no impact to advancing a given Value:

- **"Primary impact":** The Capital Need *directly affects* and is a *direct reason* to invest in the Capital Need. For example: Sign Infrastructure State of Good Repair has a primary impact to advancing the Value of Safety; there is a direct nexus between investing in the Capital Need and the outcome of safety as one of its primary purposes is to increase safety.
- "Secondary impact": The Capital Need indirectly induces and is not a primary reason to invest in the Capital Need. For example: Sign Infrastructure State of Good Repair has a secondary impact to advancing the Value of Trust; there is an indirect nexus between investing in the Capital Need and the outcome of trust, but that is not its primary purpose.
- **"Little to no impact":** The Capital Need affects the value *little to none*. For example: Sign Infrastructure State of Good Repair has little to no impact on advancing the Value of Transparency. Although Transparency is important, Sign Infrastructure State of Good Repair does not make the City more transparent.



Community Outreach and Engagement

Staff engaged several stakeholders, including transportation advocacy groups, equity-focused community groups, the SFMTA Citizens' Advisory Council, and the SFMTA Policy and Governance Committee to better understand how to assess the intersection of the SFMTA's Capital Needs to its Values. As previously described, one or more indicators were identified for each Value. The indicators were the focus of outreach to inform the assessment approach.

Comments spanned recommendations to prioritize specific Values for the Transportation System in the Capital Plan criteria as well as general recommendations for improving the capital planning and project delivery process. Staff used the feedback to inform development of the Capital Plan. Here is a short summary of what the SFMTA heard from its stakeholders:

What we heard	How we incorporated it or will incorporate it
Make transit reliability a top-level value in the Capital Plan criteria and indicators, recognizing that the Charter specifies this as a key criterion for evaluating the agency's performance.	Consistent with the Transit-First Policy and the SFMTA Strategic Plan, transit reliability is an indicator for the Values of Economic Vitality and Service Quality. It also contributes to the Values of Livability and Climate Action.
Prioritize safety and access in capital projects, like traffic calming and mid-block crosswalks.	Consistent with the Vision Zero Policy, Safety is a top priority for the city and will be reflected in the upcoming 5-year Capital Improvement Program.
Equity is important to people with disabilities and seniors, in addition to people of color.	Access for people with disabilities and seniors is reflected in the Value of Accessibility and will also be reflected in the upcoming 5-year Capital Improvement Program.
Prioritize pedestrian projects, as they help advance many of the Agency's values, such as Equity, Trust, Safety, Livability, and Economic Vitality, which are often cut entirely or at the bottom of priorities.	We added specific references to pedestrian Capital Needs in the description of the indicators of our values. The Capital Plan highlights the importance of pedestrian capital projects as it crosses all of our values. This information will be reflected in the upcoming 5-year Capital Improvement Program.
To increase livability, fund intracity transit across neighborhoods and provide more neighborhood service that can navigate through the hilly neighborhoods.	Capital Needs related to intracity transit across neighborhoods and neighborhood transit services are in the Capital Plan and will be used for decision-making in the 5-year Capital Improvement Program.
When a Capital Need becomes a project, increase accountability to address financial and construction impacts.	Staff will increase collaboration, communication, and accountability throughout the capital planning and project delivery process.

19

Criteria and Indicators

20

Staff used the following Capital Plan criteria and indicators of the Values to assess the Capital Needs.

		Criteria	Indicators
EQUITY		Equity : Correction of racial and social inequities and prioritization of those with the most need.	Progress toward racial and social equity for historically marginalized communities, specifically based on race
	3	Accessibility: Transportation services and programs that are accessible to all, particularly people with disabilities and older adults, and actively work to eliminate any barriers that limit mobility choices.	Improvements to access for people with disabilities (Examples: accessibility improvements, paratransit)
	A	Safety : Streets and mobility free from injury and harm.	 Improvements to street safety (Examples: all Vision Zero needs) Improvements to transit system safety Improvements to workplace safety (Examples: facilities needs specifically designed to reduce injuries) Improvements to security (Examples: Capital Needs that address system user vulnerabilities)
		Inclusivity : Community engagement to understand needs and shape agency priorities.	 Improvements to public outreach capabilities (Examples: communications tools, accessible communications) Improvements to community engagement capabilities (Examples: public outreach tools)
ECONOMIC VITALITY		Economic Vitality : Reliable transportation that support the city and its economic recovery, and a street system that maximizes the movement of people and goods.	 Improvements to transit reliability and ridership (Example: transit-only lanes) Increased active transportation mode share (Examples: bicycle and pedestrian infrastructure) Increased curb productivity and parking occupancy and turnover (Examples: parking meters, parking garages) Increased taxi trips (Examples: taxi stands, ramp taxis, taxi rebate program, commuter shuttle stops)
		Service Quality : Convenient and safe transit and other services that deliver a positive customer experience.	 Improvements to user experience and universal design for accessibility (Convenient, reliable, fast, accessible, safe, comfortable, affordable, and fun) Improvements to transit delivery and performance (Examples: transit Capital Needs that improve performance of transit system)
	<u>\$</u>	Resiliency : A transportation system prepared for rapid economic, environmental and social change.	 Improvements to environmental resiliency (Examples: sea level rise and flood prevention, earthquake, and fire protection) Improvements to reliability and durability of capital assets (Examples: transit fleet State of Good Repair)

		Criteria	Indicators
ENVIRONMENTAL STEWARDSHIP	7	Environmental Stewardship : Protection of the environment and improving the quality of life in San Francisco.	Reduction of resource consumption, including zero waste, renewable energy, and water conservation (Examples: facilities needs that specifically reduce environmental impacts)
	50	Livability : Implementation of the Transit First Policy to make getting around by Muni, walking and biking easy.	Promotion of Transit First, including transit, walking, bicycling, taxis, and paratransit
	policies and infrastructure	Climate Action : Implementation of policies and infrastructure to protect	Mode shift toward Transit First (Example: enhance and expand transit, walk, bicycle, and taxis Capital Needs)
ENVI	42	communities and reduce carbon emissions.	Electrification of the transportation system (Example: including non-revenue, revenue, and private vehicles)
TRUST	Trust: Strengthening the social and cultural connections of the city and building confidence in the agency.	cultural connections of the city and	Improvements to the public realm that support social and cultural connectivity (Examples: mixed-use housing, recreational facilities, pedestrian infrastructure, public space)
		Facilitation of spatial connectivity (Examples: transit, bicycle, and pedestrian infrastructure)	
		Accountability : Responsible stewardship of public funds through efficient provision of projects and services that meet the needs of the public.	Employee tools and workplace improvements that aid capital project delivery
	<u>lılı.</u>	Transparency : Clear communications with the public about the agency data, performance and decision -making processes.	Improvements to data reporting, performance tracking, and decision-making tools (Examples: software tools)

environmental and social change.

• Improvements to reliability and durability of capital assets (Examples: transit fleet State of Good Repair)



Next Steps

The Capital Plan is one of the first places for the SFMTA to increase collaboration, communication, and accountability throughout the capital planning and project delivery process. Over the next two years, staff will work with agency leadership, the Transportation Capital Committee, capital project managers, and other agency staff. This includes:

- Continuing to evolve the 20-Year Capital Plan and 5-Year Capital Improvement Program to incorporate the Vision Zero policy, Transit First policies, and equity and accessibility into the decision-making process.
- Better accounting of how we close the gaps of Capital Needs, showing year-to-year change of our Capital Needs, and analyzing how our actual capital spending meets our plans and projected budget.
- Continuing to build in flexibility into our capital budget as needs change and acknowledging we can do more with less, as we've shown with our response to the COVID-19 pandemic in the Transportation Recovery Plan.



Capital Investment Packages

The Capital Plan includes five conceptual Capital Investment Packages which highlight the types of investments the SFMTA needs to make to achieve specific outcomes over the next 20 years. These Capital Investment Packages are based on the key recommendations of ConnectSF, a multi-agency collaborative process to build an effective, equitable, and sustainable transportation system for San Francisco's future.

The five Capital Investment Packages include: Make Streets Safer, Make the Transportation System Universally Accessible, Make the Transportation System Work, Renew and Modernize the Rail System, and Build the Five-minute Network and Expand the Rail Network. Each package includes a policy goal and objective, a list of corresponding Values, and a list of key Capital Needs for the respective package. For example, the Make Streets Safer Package includes Capital Needs from the Streets, Signals and Signs, and Transit Optimization programs and supports the Values of Equity, Safety, and Accessibility, among others.

The collection of Capital Investment Packages is not meant to be exhaustive; it is meant to highlight the key investments that the SFMTA would require to make progress toward its goals. Additionally, these packages are interdependent. In order for the SFMTA to expand its network, it must first make the existing transportation system work, including upgrading its facilities and transit fleet, make streets safer, and make the transportation system universally accessible.



MAKE STREETS SAFER



MAKE THE TRANSPORATION
SYSTEM UNIVERSALLY ACCESSIBLE



MAKE THE TRANSPORTATION SYSTEM WORK

- FACILITIES MODERNIZATION
- TRANSIT MODERNIZATION
- SYSTEM ELECTRIFICATION
- WALKING AND BIKING NETWORK



RENEW AND MODERNIZE THE RAIL SYSTEM



BUILD THE FIVE-MINUTE NETWORK
AND EXPAND THE RAIL NETWORK

Make Streets Safer

Why it matters

The City and County of San Francisco adopted Vision Zero as a policy in 2014, committing to build better and safer streets, educate the public on traffic safety, enforce traffic laws, and adopt policy changes that save lives. The goal is to create a culture that prioritizes traffic safety and to ensure that mistakes on our roadways don't result in serious injuries or death. The result of this collaborative, citywide effort will be safer, more livable streets as we work to eliminate traffic fatalities and reduce severe injuries.

The Make Streets Safer package supports the continuation and expansion of corridor-based work, such as the Vision Zero Quick-Build program. Quick-Build projects often include the construction of protected bicycle facilities and re-purpose travel lanes to create calmer, safer, more livable streets.

The package also supports the agency's programmatic work such as upgrading the city's traffic signal hardware to ensure signals are timed for slower vehicle progression speeds, provide more time for pedestrians to cross the street, and are equipped with Leading Pedestrian Intervals. Additionally, the Make Streets Safer package includes other intersection upgrades such as high visibility crosswalks, painted safety zones, daylighting, left turn traffic calming, and ADA curb ramps.

Values for the Transportation System

The Makes Street Safer package supports the following Values for the Transportation System:































Capital Needs

Eliminating traffic fatalities and reducing severe injuries is central to the focus of making streets safer. Creating safer streets requires a holistic approach, but a chief strategy is calming traffic and vehicle speeds through street engineering and design. Additionally, making transit and active transportation options more attractive to shift trips to safer, more sustainable modes is a key Vision Zero strategy.

There are several key investments that are needed to ensure San Francisco takes a proactive approach to eliminate fatalities and reduce injuries from traffic crashes. Investments in the city's protected bicycle lane network, transit only lanes, and pedestrian realm are all key to making trips on those modes safer and more convenient. In addition, ensuring existing signals are in good condition, new signals are constructed, and proactive traffic calming is continued will slow vehicle speeds and reduce conflicts between road users.

Key investments in this package include:

Protected Bike Lane Network (CN-ST02)

Pedestrian Safety (CN-ST05)

Traffic Calming (CN-ST07)

Signal Infrastructure State of Good Repair (Program) (CN-SG02)

New Signals & Signs (Program) (CN-SG05)

Transit Only Red Lane Replacement (CN-SG07)

Bicycle Network State of Good Repair (Program) (CN-

Sign Infrastructure State of Good Repair (Program) (CN-SG03)

Traffic Management State of Good Repair (Program) (CN-SG04)

Pedestrian Walkability and Neighborhood Enhancements (CN-ST06)

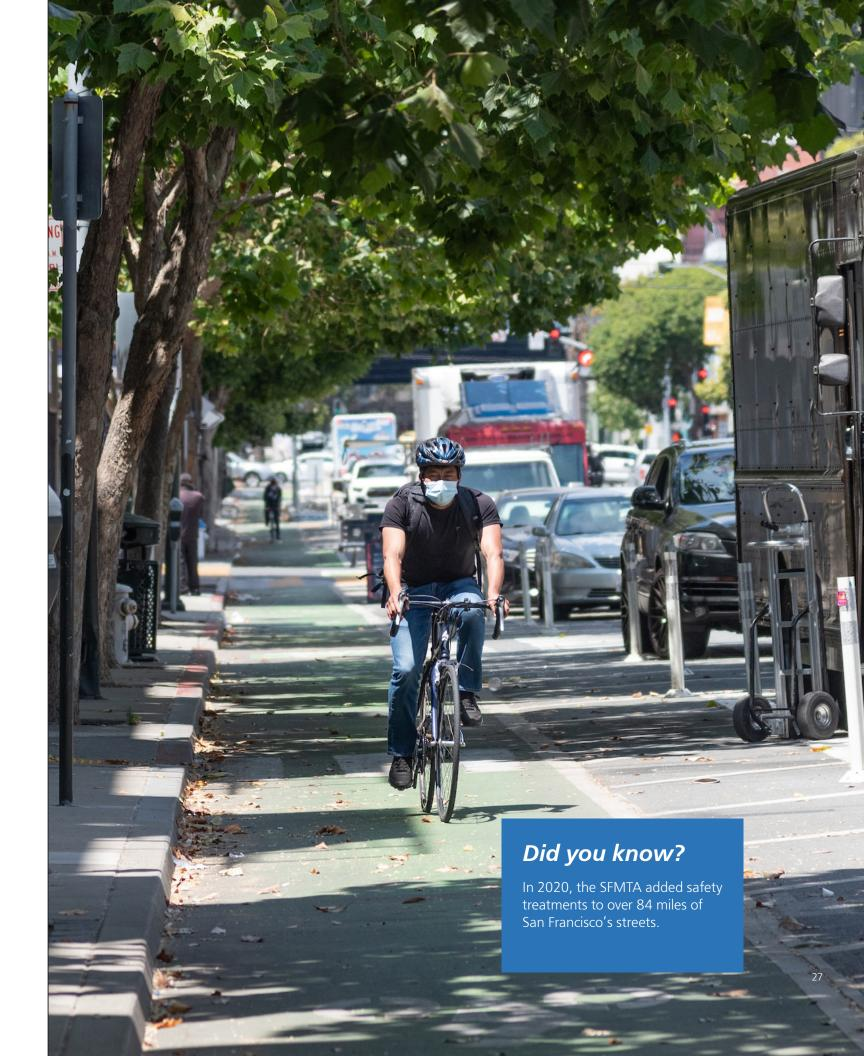
Automated Photo Traffic Enforcement (CN-SG01)

Muni Forward Capital Projects (CN-TO08)

Accessible Stop Spot Improvement Program (CN-TO12)

Transit Stop Boarding Islands and Features (Program) (CN-TO13)

Neighborway Network (CN-ST03)



Make the Transportation System Universally Accessible

Why it matters

The Accessible Services Program at SFMTA provides a dedicated focus on the needs of seniors and individuals with disabilities to ensure access to all transportation modes in San Francisco. The program provides accessibility expertise to ensure that all functions of the agency; transit, paratransit, pedestrian, bike, parking and other regulated mobility services, such as powered e-scooters, bikeshare, and ride-hailing, are accessible to seniors and people with disabilities. The program works to:

- Ensure that the Muni fixed route system is fully accessible and usable by people with disabilities and seniors.
- Design streets and sidewalks with the everyday lives of seniors and people with disabilities in mind.
- Oversee the administration of the city's paratransit program through a contract with Transdev to provide more than 700,000 annual van and taxi rides to approximately 14,000 eligible individuals with disabilities.
- Provide technical expertise on Muni, bicycle, pedestrian, mobility services (E-scooters, shuttles, TNCs) and parking projects to ensure accessibility and compliance with the Americans with Disabilities Act.

The Capital Needs included in the Make the Transportation System Universally Accessible investment package reflect our efforts in these areas.

Values for the Transportation System

The Make the Transportation System Universally Accessible package supports the following Values for the Transportation System:













Quality













Accountability Tran

Capital Needs

The SFMTA procures vehicles for use by paratransit service providers to provide a reliable accessible fleet and reduce contract operating costs, using federal capital dollars effectively. Establishing a permanent paratransit facility will ensure continuity for the Paratransit program and ease deadhead costs such as those currently accrued from the contractor's leased facility in Brisbane. It is imperative that the Paratransit program have an operating facility available for the long-term viability of the program, commercial space for Paratransit operations and maintenance is very difficult for potential paratransit providers to lease in or near San Francisco.

Did you know?

Many paratransit vans have moving memorials on the door dedicated to advocates who tirelessly worked to ensure that paratransit services meet the needs of people with disabilities and helped to make the system one of the best in the country.

Taxis complement the city's transit services by providing trips for people who are unable to use transit for some or all of the trips they wish to make. Providing incentives to increase the number of wheelchair accessible taxis and dedicated space through increasing the number of taxi stands can increase mobility for disabled San Franciscans.

The city's robust rail network provides quick and frequent service to many parts of the city. Increasing the opportunity for people with disabilities to access the rail system by adding accessible light rail stops and increasing the number of elevators at Muni Metro stations will allow more San Franciscans to benefit from the transit improvements in the Renew and Modernize the Rail System package.

Key investments in this package include:

Paratransit Fleet Replacement (Program) (CN-FT10)

SFMTA Facility Elevator Rehabilitation Program (CN-FC17)

Paratransit Facility (CN-FC20)

Increase Taxi Stands (CN-TA02)

Accessible Light Rail Stops (Program) (CN-TO11)

Muni Metro Elevator Expansion (CN-FC19)

Paratransit Fleet Expansion (Program) (CN-FT11)

Accessible Taxi Rebate Program (CN-TA01)



Make the Transportation System Work -Facilities Modernization

Why it matters

The SFMTA facilities that support its capital investments and daily operations need to be maintained, updated, and modernized. Many Muni transit yards were built decades ago, are too small to accommodate our fleet and do not meet current seismic safety standards, slowing down bus repairs. Updating transit yards can help support reliable Muni service, modern maintenance and cleaning, technology for electric buses, and enable frontline staff to safely and efficiently do their jobs.

Values for the Transportation System

The Facilities Modernization package supports the following Values for the Transportation System:

























Capital Needs

1201 Mason (Cable Car Barn) Rehabilitation (CN-FC03)

2301 Stockton (Kirkland) Facility Modernization (CN-FC08)

2500 Mariposa (Potrero) Facility Modernization (CN-FC09)

949 Presidio (Presidio) Facility Modernization (CN-FC10)

1940 Harrison Street (Flynn) Facility Modernization (CN-FC11)

SFMTA Facility Condition Assessment Campaign (CN-FC01)

1095 Indiana (Woods) Facility Modernization (CN-FC16)

Interim Trolley Coach Facility (CN-FC23)



Make the Transportation System Work -Transit Modernization

Why it matters

San Franciscans deserve a transit system that works well. Strategically increasing service for riders who depend on it the most and making the physical changes that enable new or better transit options are a critical part of a thriving and equitable community and mitigating the impacts of climate change.

The Transit Modernization package reflects the ConnectSF Transit Strategy to provide better, more effective transportation for all through two of its four recommended strategies:

- 1. Make the system work better with aggressive maintenance and restoration
- 2. Increase speed, reliability, and capacity for a modern rail system

Staying ahead of congestion and responding to the changing mobility needs of all of our riders means we must strengthen our current system by repairing and replacing our most heavily used infrastructure and vehicles while addressing our multi-year state of good repair backlog. We also need to make improvements in the street to support a fast, frequent transit network that provides quick, convenient, and equitable access to all parts of San Francisco.

Values for the Transportation System

The Transit Modernization package supports the following Values for the Transportation System:

























Key investments for the Transit Modernization package include major capital programs like Muni Forward, Muni Metro Modernization, and replacement of our fleet and major components of our Fixed Guideway Network:

Muni Forward, including, but not limited to:

Muni Forward Capital Projects (CN-TO08)

Muni Forward next generation and Five-minute Network (CN-TO17)

Transit Only Red Lane Replacement (CN-SG07)

Transit Stop Boarding Islands and Features (Program) (CN-TO13)

Bus and Rail Mid-life Overhauls and Replacements, including, but not limited to:

Motor and Trolley Coach Midlife Overhaul (Program) (CN-FT06)

Motor Coach Replacement (Program) (CN-FT07)

Light Rail Vehicle Midlife Overhauls (CN-FT03)

Light Rail Vehicle Replacement (Program) (CN-FT04)

Train Control and Transit Signal Priority, including, but not limited to:

Train Control System Upgrade (CN-TF09)

Transit Signal Priority (CN-TO18)

Fixed Guideway System Improvement, including, but not limited to:

J-Line (CN-TF02)

K & M-Lines (CN-TF03)

N-Line Rail Replacement between Arguello/Carl and La Playa (CN-TF04)

Signal Infrastructure State of Good Repair (Program) (CN-SG02)

Rail State of Good Repair (Program) (CN-TF05)

Subway System State of Good Repair (SOGR)

Overhead and Traction Power System Rehabilitation (Program) (CN-TF10)

Substation State of Good Repair (CN-TF11)















Make the Transportation System Work -System Electrification

Why it matters

Transportation accounts for nearly half of all greenhouse gas emissions in San Francisco. To reduce these greenhouse gas emissions and fight climate change, San Francisco, a Transit-First City, must prioritize public transit, bicycling, and walking. To further reduce and eventually eliminate remaining transportation emissions to meet its goal of net zero greenhouse gas emissions outlined in the San Francisco Climate Action Plan, it must electrify the transportation system, including public transit, private automobiles, and taxis.

The SFMTA plans to have an all-electric fleet (outlined in the Zero-Emission Bus Rollout Plan) and adopt a holistic approach on fleet and facilities. This helps the SFMTA reach the Innovative Clean Transit (ICT) regulation of the California Air Resources Board (CARB), which requires all transit agencies in California to operate 100% zeroemission buses (ZEBs) by 2040.

Additionally, the SFMTA plans to accelerate the adoption of zero-emission vehicles and other electric mobility options by expanding publicly available electric vehicle charging across the city that is financially and geographically accessible to low-income families and renters, as well as expand its Taxi Clean Fuel and All Electric Rebate Program. These capital investments are part of a suite of programs and policies that seek to increase the efficiency and accessibility of low-carbon and electric mobility options.

Did you know?

The SFMTA has the largest electric trolley bus fleet in the United States, and it's almost entirely greenhouse gas emissions-free from the city's hydroelectric Hetch Hetchy Water and Power System.



Values for the Transportation System

The Make the Transportation System Work - System Electrification package supports the following Values for the Transportation System:













Service

















Capital Needs

While public transit accounts for nearly a quarter of all trips in San Francisco, it only accounts for 3% of all transportation-related greenhouse gas emissions in San Francisco, with less than 2% of transportation-related emissions from Muni. The SFMTA seeks to further accomplish the goals of the San Francisco Climate Action Plan to reduce its greenhouse gas emissions in part through its Zero Emission Bus Rollout Plan. By investing in electric buses and improving the reliability and speed of Muni service, the SFMTA is helping to get cars off the road and make San Francisco more sustainable.

The Capital Needs in the System Electrification package highlight the need for significant capital investments to the SFMTA's fleet and facilities. For its fleet, the SFMTA has begun procuring battery-electric buses as it transitions from hybrid buses to an all-electric transit

fleet starting in Fiscal Year 2027. An initial test program will help the SFMTA better understand how to operate electric buses in a rapidly evolving battery technology landscape. In its facilities, the SFMTA will need to make significant capital improvements or complete rebuilds to the SFMTA's six rubber tire transit yards to accommodate its updated fleet. These improvements will require an increase in the electrical supply, enhancements and expansions to electrical equipment, and the installation of gantries, chargers, dispensers, and other components, and cloud-based subscription services for charger management, yard management, and smart charging.

Key investments in this package include:

Battery Electric Buses (BEBs)

Motor Coach Replacement (Program) (CN-

Overhead Charging Infrastructure

eBus Facilities Conversion (CN-FC22)

Rubber Tire Transit Facilities

2301 Stockton (Kirkland) Facility Modernization (CN-FC08)

2500 Mariposa (Potrero) Facility Modernization (CN-FC09)

949 Presidio (Presidio) Facility Modernization (CN-FC10)

1940 Harrison Street (Flynn) Facility Modernization (CN-FC11)

1095 Indiana (Woods) Facility Modernization (CN-FC16)

Public Electric Vehicle Charging Stations

Electric Vehicle Charging Stations (CN-PK01)

Make the Transportation System Work -Walking and Biking Network

Why it matters

Most trips in San Francisco are less than 3 miles, making biking and walking great options for many trips. The SFMTA envisions a comprehensive network of streets and paths where anyone can feel safe walking, biking, or rolling around their neighborhood and across town. During the COVID-19 pandemic, the SFMTA guickly made more space for more people to walk and bike around the city, supporting socially distant recreation and well-being. Now it is time to fill gaps in this network and improve many existing bike streets to create a comfortable network across the city.

The SFMTA is building a Walking and Biking Network to support all types of trips:

- In neighborhoods, the SFMTA is implementing shared, low-speed streets that provide space to exercise, visit local commercial districts, and socialize.
- On streets with more traffic and higher speeds, the SFMTA is implementing physically separated bike lanes to prioritize safety and comfort and build the best traditional bike network possible.
- Around transit and commercial areas, the SFMTA is creating mobility hubs by upgrading transit stops and providing bike and scooter share, secure bike parking, and protected bike lanes.
- Near parks, the SFMTA will invest in recreational and regional bike connections, including a trail from the Bay Bridge bike path to Treasure Island, access to Twin Peaks, and the Bay Trail along the eastern waterfront.

Values for the Transportation System

The Walking and Biking Network package supports the following Values for the Transportation System:



























Capital Needs

Key investments in this package include:

Bicycle and Shared Mobility Parking (Program) (CN-ST01)

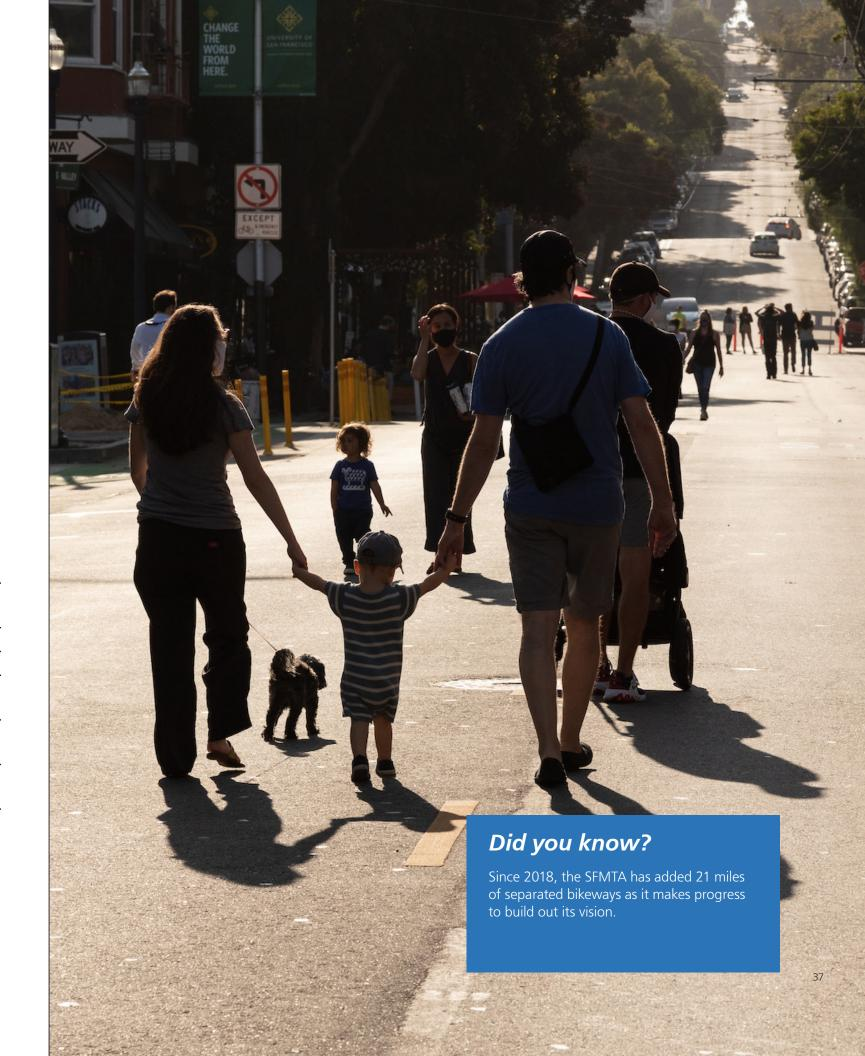
Protected Bike Lane Network (CN-ST02)

Neighborway Network (CN-ST03)

Bicycle Network State of Good Repair (Program) (CN-ST04)

Pedestrian Walkability and Neighborhood Enhancements (CN-ST06)

Scooter and Shared Mobility Infrastructure (CN-ST09)



Renew and Modernize the Rail System

Why it matters

The SFMTA light rail system, Muni Metro, is the backbone of the City's current and future transportation system. Prior to the COVID-19 pandemic, hundreds of thousands of people traveled to, through, and out of San Francisco's downtown core, pushing the capacity of existing transportation infrastructure to and beyond its limits. With all lines in Muni Metro converging in the Market Street Tunnel, it is imperative SFMTA make critical investments in the subway over the next ten years to expand capacity, improve performance, bring major components into a state of good repair and deliver 21st century service to the SFMTA's customers.

The Renew and Modernize the Rail System package will make our system work better by strengthening and replacing our most heavily used infrastructure and renewing and modernizing the SFMTA's rail system by simultaneously enhancing and expanding critical components of the system that will make it possible for us to reduce travel time, improve reliability, and increase capacity for a modern rail network.

Values for the Transportation System

The Renew and Modernize the Rail System package supports the following Values for the Transportation System:

























Capital Needs

The Renew and Modernize the Rail System package includes approximately \$1 billion in capital investments over the next ten years. At the heart of this package is the Train Control Upgrade Program which will replace the SFMTA's obsolete train control system with stateof-the-art communication-based train control (CBTC). The modern technology included in a CBTC system improves system reliability and reduces the frequency of train control-related acute delays. A new CBTC system is vital to increase the capacity of the subway, improve safety, enable shorter, more consistent trips, and provide the flexibility to support future service demands and expansion.

A suite of subway improvements will be required to compliment the Train Control Upgrade Program and to bolster reliability, support our operations and provide our customers a safe, comfortable, and modern transit experience. These improvements include, but are not limited to, enhancing rail stations (for example, lighting, ventilation, wayfinding and access improvements), repairing and replacing key mechanical systems (for example, electrical equipment, fire life safety, etc.), replacing track, upgrading components of the traction power system, upgrading subway intrusions and security measures, and supporting technology upgrades. Together, the investments made in the Renew and Modernize the Rail System package will not only ensure the system is prepared to get Muni's riders where they need to go but will also lay the foundation for a resilient system for years to come.

Did you know?

Prior to the COVID-19 pandemic, Muni Metro had approximately 170,000 average weekday boardings.

The SFMTA is in the process of refining the 10-year investment strategy for the subway. As projects are identified and prioritized, they will address improvements and enhancements within the needs below.

Key investments in this package include:

Subway Station Rehabilitation Campaign (CN-FC14)

Rail State of Good Repair (Program) (CN-TF05)

Subway System State of Good Repair (SOGR) (CN-TF07)

Overhead and Traction Power System Rehabilitation (Program) (CN-TF10)

Substation State of Good Repair (CN-TF11)

Operator Convenience Stations Renewal Campaign (CN-FC04)

Muni Metro Station Escalator Rehabilitation Program (CN-FC18)

Automatic Train Control System Wiring Replacement (CN-TF08)

Train Control System Upgrade (CN-TF09)

Muni Metro Station Enhancements (CN-TF06)

Muni Metro Subway Enhancements (CN-TO16)

3-car trains in the Muni Metro Tunnel and on the N Judah (CN-TO15)

Subway Tunnel Intrusion Detection and Deterrence Measures (CN-SC05)

Threat and Vulnerability Assessment (TVA) and Implementation (CN-SC01)

Subway Flooding Prevention, Preparedness, and Mitigation (CN-SC07)

Build the Five-minute Network and Expand the Rail Network

Why it matters

The Build the Five-minute Network and Expand the Rail Network package reflects the ConnectSF Transit Strategy to provide better, more effective transportation for all through two of its four recommended strategies:

- 1. Build a five-minute network for reliable transit service city-wide
- 2. Build more rail where bus service won't be able to meet demand

A fast, frequent network of transit routes that run every five minutes (or better) would bring riders to all major destinations in the city. In locations where buses struggle to keep up with demand, we will need new rail lines because trains can carry significantly more people than buses, both locally and through the region. This will make travel better and allow us to serve a growing number of riders over time. Together these investments maximize the capacity and reliability of our existing system, while equipping us with the resources to meet future growth and demand.

Values for the Transportation System

The Build the Five-minute Network and Expand the Rail Network package supports the following Values for the Transportation System:

































Capital Needs

Key investments for the Build the Five-minute Network and Expand the Rail Network package:

Muni Forward next generation and Fiveminute Network (CN-TO17)

Rail Expansion (CN-TO01)

3-car trains in the Muni Metro Tunnel and on the N Judah (CN-TO15)

Light Rail Vehicle Fleet Expansion (CN-FT05)

Motor Coach Expansion (Program) (CN-FT08)

Better Market Street (CN-TO02)

Raised or protected trackways on Muni Metro light rail surface lines (CN-TO14)

Paratransit Fleet Expansion (Program) (CN-

Historic Street Car Expansion (CN-TO03)

Geary Boulevard Improvement Project (CN-TO04)

Bayshore Multimodal Facility (CN-TO09)





2021 Capital Needs and Assessment



COMMUNICATIONS & INFORMATION TECHNOLOGY CAPITAL PROGRAM



FACILITY CAPITAL PROGRAM



FLEET CAPITAL PROGRAM



PARKING CAPITAL PROGRAM



SECURITY CAPITAL PROGRAM



STREETS CAPITAL PROGRAM



TAXI CAPITAL PROGRAM



TRAFFIC SIGNALS & SIGNS CAPITAL PROGRAM



TRANSIT FIXED GUIDEWAY CAPITAL PROGRAM



TRANSIT OPTIMIZATION & EXPANSION CAPITAL PROGRAM

Capital Need Characteristics

Investment Type

The SFMTA's Capital Needs are categorized into three investment types: Restore, Enhance, and Expand.

Restore

Includes investments to replace existing assets that are beyond their useful life or normal replacement cycle (such as the Motor Coach Replacement Program). It also features investments that rehabilitate or renovate existing assets to continue the use of the asset, such as major improvements to an asset that extend the useful life (such as the 949 Presidio [Presidio] Facility Modernization).

• Enhance

Includes enhancements to the functionality or quality of SFMTA assets without adding to the total assets owned and operated by the SFMTA (such as Pedestrian Safety). This would include investments that upgrade systems or enhance the features of an existing asset.

Expand

Includes expansion or acquisition of additional assets that the SFMTA will own and operate as well as investments that augment and increase capacity of the existing system (such as the Light Rail Vehicle Fleet Expansion).

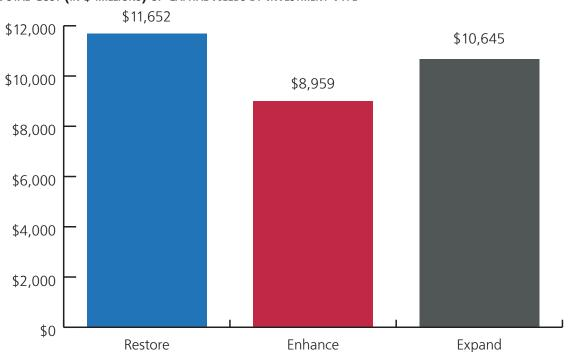
Timeframe

The period of time that the SFMTA currently plans on initiating the project delivery process for this Capital Need. Timeframes include short-term (by FY 2028), medium-term (by FY 2033), and longer-term (by FY 2042). For programmatic Capital Needs, individual projects may be initiated throughout the 20-year timeframe covered by the Capital Plan.

Cost information and calculation methodology

Cost information and calculation methodology for the Capital Needs are listed in the appendix.







Communications & Information Technology Capital Program

State of Good Repair of Management Info Systems (MIS), Information Technology (IT), and Network Systems

Capital Need ID CN-CI01

Estimated Cost \$174.5M

Timeframe FY 2023 FY 2028 FY 2033

Investment Type Restore

Description State of good repair of MIS/IT/Network Systems. Provides for the replacement of various existing Communications/Information Technology assets, including SCADA, Bus On-Board Video, and the Incident Management/Tracking system.

Justification Providing for the timely replacement of these systems supports a safe and reliable transit system.























50



Climate Action





Transparency

Disaster Recover/Continuity plan

Capital Need ID CN-CI03

Investment Type Restore

Description Planning and implementation of an IT server site to provide operations in the event of a disaster. This would be approached in two phases, implement and test key systems, then expand the site to support all systems. High Availability is not covered by this site and is already addressed with the agency's existing infrastructure.

Estimated Cost \$3.0M



Justification The SFMTA currently uses Azaure for disaster recovery. SFMTA plans to uses specialized consultant to develop Disaster recovery plan in the event of a disaster that renders both of its primary data centers inoperable it would not be able to operate any of its IT systems in any capacity. A Disaster Recovery site is required to enable the operation of key systems in the event of a disaster.



















Legend

- Primary impact toward advancing the Value for the Transportation System
- Secondary impact toward advancing the Value for the Transportation System
- Little to no impact toward advancing the Value for the Transportation System

Phase 2 Radio Project – platform consolidation

Capital Need ID CN-CI06

Estimated Cost \$1.5M

Timeframe FY 2023 FY 2028 FY 2033

Investment Type Enhance

Description The first phase of the computer-aided dispatch/ automatic vehicle location (CAD/AVL) system, commonly known as the radio system, was completed in Spring 2019. A second phase is needed to consolidate additional vehicle networks. This would utilize the new CAD/AVL system as a unifying technology platform to provide a single network and technology interface on all vehicles. This is important to ensure future technologies onboard vehicles are compatible with one-another, reduce overall network communications costs and deploy future technologies that would utilize communications and networking through the CAD/AVL. 2. Implementing system improvements "detour" and "headway" modes to support multiple modes of service plan changes.

Justification There are currently 11 networks and antennas on vehicles, which limits compatibility and expansion of systems. This will enable the consolidation of systems resulting in cost savings and expansion of future systems will be more cost effective with a single network on vehicles. This will provide more flexibility in service planning and support additional functions to accommodate multiple modes for service plans.















Timeframe

FY 2023 FY 2028 FY 2033



FY 2042

Environmental

Stewardship



Estimated Cost \$2.5M

Accountability



Transparency

Customer Service Platform Project

Capital Need ID CN-CI07

Investment Type Enhance

Description Integrate all customer touchpoints and support all mobility permits, fare media, etc. ii. Create supporting business flows and digital transactions to support customer service in parking, taxi, commuter shuttle, traffic, transit, bike and pedestrian requests.

Justification This integration is needed to consolidate systems and applications currently supported in multiple platforms and streamline system management.



















Livability



Climate Action

Accountability







Climate Action

Trust

Accountability

Communications & Information Technology Capital Program

Citation and Parking Permits Program

Capital Need ID CN-CI08

Estimated Cost \$2.5M

Timeframe FY 2023 FY 2028 FY 2033

Investment Type Enhance

Description Replace current permit system contracted out to Conduent. Three projects include payment plans for citations, residential and other permit parking, and administrative review.

Justification Customization and cost saving from contracting out the system support

































Transparency

Trapeze Program

Capital Need ID CN-Cl09 **Investment Type** Enhance **Estimated Cost \$8.0M**

Timeframe



Description Implement new Trapeze modules. - Trapeze Timekeeping rules: Construct Improvement to timekeeping rules to comply with new MOU agreement and automate existing Manual activities.

- Absence management and workers comp reporting: Develop an interface between worker's comp management and Transit operating management systems to assist department to obtain latest information of actual worker's comp claims.

- Sign-in terminal: Install and design Trapeze Ops Sign in terminal allowing Transit to streamline communication to each operator at start of their shift.
- Yard management: Improve daily maintenance and operations of transit revenue vehicles.

Justification Application Enhancement based on Transit needs to improve daily operations for transit operators and revenue vehicle management

















Legend

- Primary impact toward advancing the Value for the Transportation System
- Secondary impact toward advancing the Value for the Transportation System
- **Little to no impact** toward advancing the Value for the Transportation System

On-Premise SharePoint Upgrade

Capital Need ID CN-CI10

Estimated Cost \$1.2M



Investment Type Enhance

to SharePoint 2019

Description Migration from SharePoint 2010 and 2013 **Justification** Support for 2010 and 2013 will no longer be supported.















Environmental



Accountability

Justification To update existing outdated and

projects in the City's right-of-way.

insufficient system and support new and ongoing

Transparency

Digital Street Infrastructure Project

Capital Need ID CN-CI11

Stewardship

Estimated Cost \$6.1M



Investment Type Enhance

Description Digitize street and right-of-way infrastructure, regulations and assets in a geographic information / infrastructure design system that supports planning, public outreach and implementation of rightof-way improvements. Re-engineer existing planning and change process to allow greater community insight and collaboration.

Create data models to facilitate capturing assets and events. Create analytic data models supporting analysis and reporting.



Environmental

Stewardship





















Climate Action





Accountability



Trust

Accountability

Communications & Information Technology Capital Program

Project and Fund Management System Replacement

Capital Need ID CN-Cl12

Estimated Cost \$0.5M

Timeframe FY 2023 FY 2028 FY 2033 FY 2042

Investment Type Enhance

Description Replace existing CPCS applications with new system that meets the agency's need to support project delivery

Justification Replace current applications with ones that better meet the needs of client and integrate with **Peoplesoft**























Climate Action





Transparency

Network Infrastructure Replacement

Capital Need ID CN-CI13 **Investment Type** Restore

Description Update and replacement of core networking infrastructure to ensure we can deliver the performance and redundancy this agency needs.

Estimated Cost \$2.0M



ПП

Service Quality



Justification Network connectivity is a critical IT service that is essential to SFMTA operations. Our Network core has not been refreshed in many years and a lot of the equipment is approaching end of life. We also need to redesign our network to handle the new demands and to deliver the resiliency this agency must have to support our operations.



Environmental



Livability













Legend

- Primary impact toward advancing the Value for the Transportation System
- Secondary impact toward advancing the Value for the Transportation System
- Little to no impact toward advancing the Value for the Transportation System

Video Camera Refresh

Capital Need ID CN-CI14

Estimated Cost \$1.5M

Timeframe FY 2023 FY 2028 FY 2033 FY 2042

Investment Type Restore

Description Replace outdated surveillance infrastructure at various MTA facilities. Over the years various purchases were made to buy security cameras and much of this equipment is past its useful life. This project will be focused on upgrading the oldest equipment in around 15 locations and about 500 cameras.

Justification During our video modernization project, we have identified a list of sites that have very old surveillance equipment. These sites are using predominantly analog cameras and we want to switch them over to modern IP based cameras for better integration and in most cases higher resolution.











Estimated Cost \$0.5M









Environmental Stewardship



Transparency

Cybersecurity Modernization

Capital Need ID CN-CI15

Investment Type Restore

Description Modernization of cybersecurity infrastructure. Cybersecurity threats keep evolving and there is a need to update key infrastructure like our firewalls to keep current.

FY 2023 FY 2028 FY 2033 **Justification** Cybersecurity threats keep evolving and we need to update key infrastructure like our

Timeframe

firewalls to keep current. Part of this project will also include a detailed risk assessment, so we make sure we are investing in the right places to secure critical infrastructure.







Climate Action





Accountability







Accessibility

Livability





Inclusivity

Economic Vitality



Accountability

Service Quality





Facility Capital Program

SFMTA Facility Condition Assessment Campaign

Capital Need ID CN-FC01

Estimated Cost \$203.6M

Timeframe FY 2023 FY 2028 FY 2033

Investment Type Enhance

Description A series of facility safety improvement projects at all SFMTA facilities, as appropriate. Projects include work like recurring pigeon abatement, safety enhancements, emergency lighting, etc.

Justification These projects improve the safety of the work environment. Investments in safety infrastructure also assist in promoting a culture of safety.























Stewardship

Climate Action







Transparency

SFMTA Facility Fire Life Safety System Campaign

Capital Need ID CN-FC02 **Investment Type** Enhance

Description Implement Fire Safety Improvements at SFMTA Facilities, including new and additional fire protection (sprinklers, alarms, strobes, etc.) to bring buildings into compliance with fire safety regulations.

Estimated Cost \$20.4M



Justification Remain in compliance with safety regulations.

















Service Quality



- Primary impact toward advancing the Value for the Transportation System
- Secondary impact toward advancing the Value for the Transportation System Little to no impact toward advancing the Value for the Transportation System

Description Rehabilitate core and shell and major

of the Cable Car Barn, including full overhaul of the

electrical system. This historic building houses the full cable car maintenance and operations function, including running repair of vehicles, cable and winding machines, and the Cable Car Museum, which is open to

building systems and complete full tenant improvement

1201 Mason (Cable Car Barn) Rehabilitation

Capital Need ID CN-FC03 **Investment Type** Restore

Estimated Cost \$207.9M

Timeframe

FY 2023 FY 2028 FY 2033

FY 2042

Justification Maintaining existing cable car facility and fixed equipment in a state of good repair will help ensure safe and reliable transit service.

the public.















Justification This project will improve and enhance

employee facilities, leading to healthier working



environments.

Accountability



Transparency

Operator Convenience Stations Renewal Campaign

Capital Need ID CN-FC04 **Investment Type** Restore

Environmental

Stewardship

Estimated Cost \$12.9M



Description Includes major rehabilitation, preservation, and improvement of 25 existing restroom facilities at 6 locations, including Operations Central Control (OCC), subway stations, etc. and construction of new operator restrooms.

Most were built between the 1980s and early 2000s. Some are nearing the end of their estimated 33 year lifespan. A few are historic - with very old outside facades and newer interiors (Taraval and Judah are two examples)









Inclusivity







Environmental

Livability



Climate Action





Environmental Stewardship

Equity

Livability

Climate Action

Trust

Accountability

Facility Capital Program

601 25th Street (Muni Metro East) Expansion Project Phase I and Phase II

Capital Need ID CN-FC05

Estimated Cost \$122.2M

Timeframe FY 2023 FY 2028 FY 2033 FY 2042

Investment Type Expand

Description Expand the Muni Metro Rail Facility into the currently undeveloped 4 acres to the east of the existing yard, for future light rail vehicle storage, and interim bus maintenance and storage use prior to delivery of the expanded light rail vehicle fleet. Project includes site prep, powered gates and fencing, site lighting, public address system, and traction power/ overhead catenary systems.

Justification Facilities for transit operations, paratransit, SSD shops, etc. are located on short-term leased property and it is in the strategic interest of SFMTA to secure long-term or permanent locations for these activities. The continued growth of transit results in a similar challenge as SFMTA has a need for long-term or permanent locations for transit operations facilities.



















Environmental Stewardship





Climate Action



Transparency

Real Property Acquisition for SFMTA Facilities

Capital Need ID CN-FC06 **Investment Type** Expand

Description Acquisition of real estate property (purchase or long-term lease) for needed Facilities expansion / relocation. This would include using funds to acquire real estate on existing leases where SFMTA holds a "right of first refusal" if the property is to be sold, or a "purchase option" as part of a lease, or other similar contract language.

Estimated Cost \$96.7M





Justification Facilities for transit operations, paratransit, SSD shops, etc. are located on short-term leased property and it is in the strategic interest of SFMTA to secure long-term or permanent locations for these activities. The continued growth of transit results in a similar challenge as SFMTA has a need for long-term or permanent locations for transit operations facilities.







Livability







Accountability









- Primary impact toward advancing the Value for the Transportation System
- Secondary impact toward advancing the Value for the Transportation System
- Little to no impact toward advancing the Value for the Transportation System

SFMTA Real Estate Capital (Joint-Use Development)

Capital Need ID CN-FC07

Investment Type Expand

Description The SFMTA has numerous sites in San Francisco that would be appropriate for joint-use development for housing or commercial purposes; however up front capital is sometimes needed for predevelopment and site preparation, or for a capital contribution for concurrent SFMTA operations on-site.

Estimated Cost \$20.4M



Justification Fully utilizing existing SFMTA properties provides resources to operate and maintain the Muni















Accountability



Service Quality



FY 2042

Transparency

2301 Stockton (Kirkland) Facility Modernization

Capital Need ID CN-FC08

Environmental

Stewardship

Estimated Cost \$99.8M Investment Type Restore



Description Complete rebuild of the Kirkland Division, including addition of full maintenance capacity at the division and improvements to accommodate the change of the bus fleet to battery-electric vehicles.

3

Accessibility

Justification The division facility is over 60 years old and is obsolete and needs to be replaced. It is too small and is located among non-conforming interests. The resulting improvements will provide safer and healthier working conditions and will ensure that the transportation system is more efficient. Efficient and properly designed facilities are key to maintaining the Muni Fleet in a state of good repair.



Environmental





Climate Action









Environmental Stewardship







Economic Vitality

Accountability

Service Quality



2500 Mariposa (Potrero) Facility Modernization

Capital Need ID CN-FC09

Estimated Cost \$407.2M

Timeframe FY 2023 FY 2028 FY 2033

Investment Type Restore

Description Complete rebuild of the Potrero Division - fleet moves to pivot facility to remain in service while rebuild is underway. Three-level structured bus facility to serve 213 buses, centralize and streamline operator training, and centralize Muni street operations. Also includes renovations to accommodate the change of the bus fleet to all battery-electric vehicles. Project reference concept also includes joint development of street level commercial uses and up to 575 residential units.

Justification The division facility is over 100 years old and is obsolete and needs to be replaced. The resulting improvements will provide safer and healthier working conditions and will ensure that the transportation system is more efficient. Efficient and properly designed facilities are key to maintaining the Muni Fleet in a state of good repair.

















Timeframe

FY 2023 FY 2028 FY 2033



Environmental Stewardship

00

Climate Action

Estimated Cost \$372.6M



Transparency

949 Presidio (Presidio) Facility Modernization

Capital Need ID CN-FC10 **Investment Type** Restore

Description Complete rebuild of the Presidio Division fleet moves to interim facility while rebuild is underway. Two-level structured bus facility with basement currently includes a PW street cleaning unit in the program. Also includes improvements to accommodate the change of the bus fleet to all battery-electric vehicles. Project early concepts are looking into potential for joint development, especially on southern (Geary Blvd) frontage of the site.

Justification The division facility is over 100 years old and is obsolete and needs to be replaced. The resulting improvements will provide safer and healthier working conditions and will ensure that the transportation system is more efficient. Efficient and properly designed facilities are key to maintaining the Muni Fleet in a state of good repair.



Environmental





00

Livability



Climate Action



Accountability









- Primary impact toward advancing the Value for the Transportation System
- Secondary impact toward advancing the Value for the Transportation System
- Little to no impact toward advancing the Value for the Transportation System

1940 Harrison Street (Flynn) Facility Modernization

Capital Need ID CN-FC11

Estimated Cost \$74.4M

Timeframe

FY 2023 FY 2028 FY 2033

FY 2042

Investment Type Restore

Description The scope of the proposed Flynn Bus Maintenance Facility Renovation project includes: lift upgrades for all in-ground lifts and hoists, roof improvements, exhaust fan upgrades, mechanical and HVAC replacement, air and diesel equipment replacement including air compressors, generators and fire pumps. Also includes improvements to accommodate the change of the bus fleet to all batteryelectric vehicles.

Justification Other than the new Islais Creek Bus Maintenance Facility, the Flynn Facility is the only location that the SFMTA can store and maintain 60 ft. motor coaches. The fleet is currently growing, and this facility needs to be modernized to maintain the new and growing fleet.















Accountability





Service Quality

Transparency

Rubber Tire Division Wash Rack Replacement (Sustainability - Water)

Capital Need ID CN-FC12

Environmental

Stewardship

Estimated Cost \$20.4M **Investment Type** Enhance



Description Provides new updated wash racks for two Rubber Tire Transit Divisions. Wash racks will be able to handle standard and/or articulated motor coaches depending on the division in which they are installed. Project includes water reclamation system and paving.

Justification This project will result in cleaner buses, with the potential of improving customer satisfaction. It will also improve the working environment by providing more effective and modernized equipment that reduces water resource consumption and efficiently utilizes necessary cleaning chemicals.





















Livability

Trust

Accountability



Enforcement Headquarters Construction at 1200 15th Street

Capital Need ID CN-FC13

Estimated Cost \$49.1M

Timeframe FY 2023 FY 2028 FY 2033

Investment Type Enhance

Description Makes necessary improvements to a new headquarters for the Sustainable Streets Enforcement Sub-Division.

Justification Improves coordination for the Security, Investigations and Enforcement (SIE) Group, and ends the short-term lease of their current facilities. Provides adequate space for SIE group job functions.

















Environmental Stewardship













Subway Station Rehabilitation Campaign

Capital Need ID CN-FC14 **Investment Type** Restore

Description Provides for ongoing rehabilitation and improvement projects in the Metro Subway stations. It includes rehabilitation of substructure, superstructure, Heating, Ventilating, and Air Conditioning (HVAC) systems, electrical systems, plumbing systems, restrooms, as well as painting and platform edge detection tile replacement.

Estimated Cost \$1,544.3M





Justification Well-maintained subway station facilities will reduce the risk of safety hazards due to deteriorating systems. Timely replacement of assets allows for consistent and efficient station operations, i.e., replaces old systems with energy-efficient ones.























Accountability



- Primary impact toward advancing the Value for the Transportation System
- Secondary impact toward advancing the Value for the Transportation System
- Little to no impact toward advancing the Value for the Transportation System

Solar Panel Installation at Multiple SFMTA Facilities (Sustainability - Power)

Capital Need ID CN-FC15

Estimated Cost \$15.6M

Timeframe

FY 2023 FY 2028 FY 2033 FY 2042

Investment Type Enhance

Description Installation of solar panels at the MME and Green, Facilities. Each facility has open, clear roof space where solar panels could be installed. The resulting electrical generation could be used to power each facility and excess energy could be returned to the power grid.

Justification This project will improve energy efficiency and would result in cost savings. It would also support the agency's sustainability goals by reducing SFMTA's use of non-renewable resources.

















Environmental

Stewardship

Accountability



1095 Indiana (Woods) Facility Modernization

Capital Need ID CN-FC16

Estimated Cost \$407.2M **Investment Type** Enhance



Description Complete rebuild of the Woods Division, including relocation of the fleet to a temporary facility to enable construction. The new bus facility would be a structured operations and maintenance facility with improvements to accommodate the change of the bus fleet to battery-electric vehicles. The SFMTA would purpose potential for consolidation of other SFMTA uses (i.e. paratransit, potentially) and opportunities for housing on the site.

Justification The division facility is over 60 years old and maintenance capacity is limited to 40' vehicles. The layout is awkward and significant investment will be required to transition to battery-electric vehicles. Rebuilding the site to a modern standard if more cost effective for the SFMTA and provides safer and healthier working conditions. Efficient and properly designed facilities are key to maintaining the Muni Fleet in a state of good repair.



















50 Livability

Environmental Stewardship

Climate Action

Trust

Accountability

SFMTA Facility Elevator Rehabilitation Program

Capital Need ID CN-FC17

Estimated Cost \$93.3M

Timeframe FY 2023 FY 2028 FY 2033

Investment Type Enhance

Description This need focuses on elevators within SFMTA operations and maintenance facilities and supporting shops and includes replacement of several components that are most prone to failure, including door operators, landing doors, cab doors, door tracks, sills and sill angles, thus extending their useful life and improving reliability. These upgrades are especially necessary for ensuring accessibility for seniors and people with disabilities.

Justification The Capital Need will improve the reliability of station elevators and ensure consistent and safe access to stations for persons with disabilities.























Climate Action



Transparency

Muni Metro Station Escalator Rehabilitation Program

Capital Need ID CN-FC18 **Investment Type** Restore

Description This need focuses on escalators within SFMTA Muni Metro transit stations, which will be rehabilitated or replaced to conform with current building codes and incorporate modern safety features. Capital Need includes the escalators that have not been

Estimated Cost \$34.8M



Justification The project will improve the reliability of station escalators and ensure consistent and safe access to stations for persons with disabilities.



completed or funded.















- Primary impact toward advancing the Value for the Transportation System
- Secondary impact toward advancing the Value for the Transportation System
- **Little to no impact** toward advancing the Value for the Transportation System

Muni Metro Elevator Expansion

Capital Need ID CN-FC19

Estimated Cost \$40.7M

Timeframe FY 2023 FY 2028 FY 2033

Investment Type Expand

Description This need focuses on elevators within SFMTA Muni Metro stations. Install new ADA compliant street and platform elevators at Muni Metro stations with level changes, including shared BART/Metro stations. Initially, elevators would be installed at stations that currently only provide one elevator, or where a fully ADA compliant elevator is not available. The full buildout would provide at least one ADA-compliant elevator at every Muni Metro access point.

Justification The new elevators will ensure consistent and fully ADA compliant access to the underground Metro stations for people with mobility impairments and others needing the elevator for access to the stations.













Timeframe

FY 2023 FY 2028 FY 2033



Environmental

Stewardship





Paratransit Facility

Capital Need ID CN-FC20

Estimated Cost \$137.4M **Investment Type** Enhance

Description Build a paratransit facility on property owned or long-term leased by the City of San Francisco. The current cost estimate assumes the facility would share a location with a separately operated new or renovated SFMTA transit division.

Justification Build a paratransit facility that would be leased to a paratransit service provider. The purpose behind building a facility of this type is to ensure paratransit service is met in SF, which may be problem if available spaces for leasing are not present at a future























Climate Action





Climate Action

time.

Trust

Accountability

1 South Van Ness (SFMTA Headquarters)

Capital Need ID CN-FC21

Estimated Cost \$6.8M

Timeframe FY 2023 FY 2028 FY 2033

Investment Type Enhance

Description Perform tenant improvements at 1 SVN replacing carpets and workstations to increase capacity and space use with existing square footage. Includes modernization conference and meeting room technology and other minor improvements to conference spaces.

Justification The SFMTA has increased staff at 1 SVN (SFMTA Headquarters), however the Agency is working to optimize existing square footage, rather than purchase or lease additional space in the downtown

















Environmental



Climate Action





Transparency

eBus Facilities Conversion

Capital Need ID CN-FC22 **Investment Type** Enhance Estimated Cost \$712.7M







Description Convert all SFMTA rubber tire maintenance and operations facilities from existing fleet propulsion technology to battery electric buses. This conversion need includes Woods, Islais Creek, and Flynn, and short-term improvements to Kirkland prior to its full rebuild. This conversion need also includes off-site improvements to the SFMTA power supply to accommodate this transition. Presidio and Potrero are excluded because conversion of these facilities is included in complete rebuild projects (otherwise listed in this Capital Plan).

Justification In May 2018, the SFMTA Board adopted a Zero Emission Vehicle Policy Resolution. Per the ZEV Policy, the SFMTA will begin procuring zero emission buses starting in 2025, with a goal of achieving a 100% battery electric vehicle fleet by 2035. The SFMTA is also mandated to pursue conversion to Zero Emissions buses by California Air Resources Board.























- Primary impact toward advancing the Value for the Transportation System
- Secondary impact toward advancing the Value for the Transportation System
- **Little to no impact** toward advancing the Value for the Transportation System

Interim Trolley Coach Facility

Capital Need ID CN-FC23

Estimated Cost \$35.6M

Timeframe FY 2023 FY 2028 FY 2033

Investment Type Expand

Description Improve the existing bus acceptance facility and storage yard at 1399 Marin to serve as an interim trolley maintenance facility to accommodate fleets from Potrero and Presidio during major facility rebuild.

Justification To enable rebuild of obsolete and deficient facilities but maintain SFMTA's Muni service, the SFMTA needs to complete interim improvements at other sites to accommodate displaced fleets.















Economic Vitality

Accountability

Transparency

Regulated Mobility Inspection Facility

Capital Need ID CN-FC24 **Investment Type** Expand

Environmental

Stewardship

Estimated Cost \$10.2M



Description Setup and establish an inspection facility for Taxi, Commuter Shuttle, Private Transit Vehicle, Shared Mobility, Regulated Mobility Vehicles or Devices. Justification Improve public safety by inspecting each vehicle and shared mobility device introduced, involved in an incident, in response to complaints, and on a regular basis. This will require space, infrastructure, and equipment to handle such inspections.



























Climate Action

Accountability

Environmental Stewardship

Climate Action

Trust

Accountability

Cable Car Vehicle Rehabilitation (Program)

Capital Need ID CN-FT01

Estimated Cost \$42.4M



Investment Type Restore

Description This program consists of the accelerated, phased overhaul and reconstruction of the 40 vehicle Cable Car fleet. Given the cultural significance and historical importance of the Cable Car system and Fleet, it is a priority to ensure that the Cable Cars' condition is consistent with the City's pride in our fleet. The expected life of a rebuilt Cable Car is approximately 20 years, with a minor rehabilitation every 5-7 years. This program includes major rehabilitation of 17 Powell Cars and 11 California Cars to like-new condition, and mid-life rehabilitation of 10 Powell Cars and 2 California Cars. This program will ensure the availability of funding for staff and materials to complete needed rehabilitation on a rolling 5-7 year basis.

Justification This program will maintain a high level of system reliability, safety, and productivity, providing quality service to this top tourist attraction.





















50

Climate Action







Transparency

Historic Vehicle Rehabilitation (Program)

Capital Need ID CN-FT02 **Investment Type** Restore

Description The program consists of the systematic rehabilitation of 45 historic streetcar vehicles, featuring an end of life rehab (to like-new condition). A rehab is needed every 15 to 20 years. It includes rehab or replacement of the brake interlock system, backup master controller, electrical system, propulsion, and other systems as well as complete body repair, fare box and radio replacement, and ADA updates.

Estimated Cost \$165.1M





Justification This program will maintain a high level of system reliability, safety, and productivity, providing quality service to patrons. It is necessary to keep the cars in operation since they are not replaced.

















Economic Vitality

- Primary impact toward advancing the Value for the Transportation System
- Secondary impact toward advancing the Value for the Transportation System
- **Little to no impact** toward advancing the Value for the Transportation System

Light Rail Vehicle Midlife Overhauls

Capital Need ID CN-FT03

Estimated Cost \$537.6M



FY 2023 FY 2028 FY 2033

Investment Type Restore

Description Includes the systematic midlife rehabilitation and overhaul of all 264 Siemens light-rail vehicles. This program includes heating ventilating and air conditioning (HVAC), brakes, couplers, pantograph, propulsion, doors, car body, seats, and cab. These figures include cars from the 45-car expansion.

Justification Mid-life overhauls are required to ensure that the vehicles can operate for their full useful lives of















Timeframe

FY 2023 FY 2028 FY 2033





Transparency

Light Rail Vehicle Replacement (Program)

Capital Need ID CN-FT04

Environmental

Stewardship

Estimated Cost \$754.4M **Investment Type** Restore

Description Includes replacement of the entire fleet of Breda light rail vehicles when they reach the end of their useful life, with 151 new light rail vehicles (LRVs) that meet the operational and capacity needs of the Metro light rail system. Replacement every 25 years.

Justification This project will provide for the modernization of the existing light rail vehicle (LRV) fleet and will also allow for greater speed, reliability, and comfort.































Transparency

Environmental Stewardship

Climate Action

Trust

Accountability

Transparency

Light Rail Vehicle Fleet Expansion

Capital Need ID CN-FT05

Estimated Cost \$207.9M

Timeframe FY 2023 FY 2028 FY 2033

Investment Type Expand

Description Includes the purchase of 45 expansion light rail vehicles to meet anticipated population growth and increased service demand. 20 Vehicle LRV option starting in FY2028

Justification This project will provide for increased service along existing and under construction light rail lines. Expansion of the light rail fleet with modern vehicles should allow for greater speed, reliability and comfort.



















Environmental Stewardship

50

Climate Action





Timeframe

FY 2023 FY 2028 FY 2033

Transparency

Motor and Trolley Coach Midlife Overhaul (Program)

Estimated Cost \$923.1M

Capital Need ID CN-FT06 **Investment Type** Restore

Description Provides for the systematic mid-life overhaul of all 894 vehicles in the motor and trolley coach fleets and new vehicles from confirmed future expansion. The program includes rehabilitation and replacement of engines; transmissions; differentials; suspension systems; wheelchair lifts; passenger and driver seats; glass; and body repair and paint.

Justification The primary focus of this program is to maintain the motor and trolley coach fleet in a state of good repair by replacing key components midway through the vehicle's useful life. Mid-life rehabilitation of the fleets ensure that the vehicles operate in a safe and secure manner, reducing safety hazards and vandalism. In addition, this rehabilitation program will allow each vehicle to reach its full useful life before needing to be replaced. Timely rehabilitation of the motor coach and trollev fleet reduces the number of

Trolley- 368 overhauls; Motor Coach- 1,389 overhauls

breakdowns and improves service reliability.



















Transparency

- Primary impact toward advancing the Value for the Transportation System
- Secondary impact toward advancing the Value for the Transportation System
- **Little to no impact** toward advancing the Value for the Transportation System

Motor Coach Replacement (Program)

Capital Need ID CN-FT07

Estimated Cost \$1,901.9M

Timeframe FY 2023 FY 2028 FY 2033

Investment Type Restore

Description Entails the replacement of 564 (616) standard and articulated motor coaches with battery electric buses after 2025. This program seeks to replace the existing fleet and future confirmed expansion vehicles to a state of good repair, replacing old equipment with the latest and most advanced zeroemissions technology available. Replacement every 12 years. Potential further expansion of 110 additional coaches would also require one replacement cycle.

Justification The new coaches will offer greater reliability and safety with enhanced transmission-based brake retarders, composite materials, slip resistant flooring, and better mirrors. As a result, this project will improve agency safety and security, as well as improved transit reliability, on-time efficiency, and customer satisfaction. Replacement vehicles purchased: 66 30-foot vehicles; 657 40-foot vehicles; and 436 60foot vehicles.









Estimated Cost \$234.4M









Environmental

Stewardship



Accountability

Timeframe

Transparency

Motor Coach Expansion (Program)

Capital Need ID CN-FT08

Investment Type Expand **Description** Expansion of the motor coach fleet,

both in number of vehicles and vehicle capacity, to accommodate projected growth. Expansion after 2018 may include up to 110 additional motor coaches to a total of 674. These expansion vehicles would include those needed to provide expanded service to planned major developments (Parkmerced, Treasure Island, Hunters Point/Candlestick Point Shipyard).

Justification The expansion of the motor coach fleet is needed to meet projected ridership demand. In addition, new fleet procurements will help meet operational needs for larger capacity vehicles and help meet zero emissions targets. Expansion vehicles purchased: 53 40-foot vehicles and 106 60-foot vehicles.










































Climate Action

Trust

Accountability

Trolley Coach Replacement (Program)

Capital Need ID CN-FT09

Estimated Cost \$498.3M

Timeframe FY 2023 FY 2028 FY 2033

Investment Type Restore

Description Trolley coach replacement will be informed by SFMTA's Battery Electric Bus (BEB) Pilot Program. The goal of the BEB pilot program is to evaluate bus performance, reliability, maintainability, and operability in our unique operating environment and determine how the BEB compares with our existing Hybrid and Trolley buses. The Trolley buses are considered zero-emission and there are no regulations explicitly banning their use. The market demand for trolley buses is limited in North America and as a result, currently only one manufacturer is producing trolley buses. The SFMTA will use the experience gained in the pilot program to develop SFMTA's future procurement strategy to realize the SFMTA's goal of a 100% zero-emission buses.

Justification Timely replacement of trolley coach vehicles reduces the number of incidents and breakdowns from vehicle deterioration and age, contributing to greater reliability and a cleaner and more comfortable experience for the customer and employee. Replacement vehicles purchased: 204 40-foot vehicles and 102 60-foot vehicles.



















Environmental

Stewardship





Climate Action



Transparency

Paratransit Fleet Replacement (Program)

Capital Need ID CN-FT10 **Investment Type** Restore

and twelve seated passengers.

Environmental

Estimated Cost \$80.7M

Timeframe



Justification This project will replace the current fleet of vehicles used to deliver ADA and non-ADA paratransit service (e.g. paratransit taxi & group van service), providing for newer, modern vehicles and better access for persons with disabilities who are unable to access the fixed route transit system.



















- **Primary impact** toward advancing the Value for the Transportation System
- Secondary impact toward advancing the Value for the Transportation System
- **Little to no impact** toward advancing the Value for the Transportation System

Paratransit Fleet Expansion (Program)

Capital Need ID CN-FT11

Estimated Cost \$2.6M

Timeframe FY 2023 FY 2028 FY 2033 FY 2042

Investment Type Expand

Description Expansion in the number of vehicles in the Paratransit Fleet to accommodate expected growth in service demand. Starting in 2023, five Type A vans will be purchased every five years through 2039.

Justification This project will expand the current fleet of vehicles used to deliver ADA and non-ADA paratransit service (e.g. paratransit taxi & group van service), providing more vehicles and better access for persons with disabilities who are unable to access the fixed route transit system.















Environmental Stewardship

Economic Vitality



Transparency

Non-Revenue Vehicle Replacement (Program)

Capital Need ID CN-FT12

Estimated Cost \$110.8M Investment Type Restore



Description Consists of the purchase and replacement of non-revenue vehicles, such as specialized maintenance vehicles, as well as light and heavy duty trucks and sedans that are used throughout the agency. This project will replace existing non-revenue vehicles at the end of their useful life. This program assumes vehicle upgrades as the City transitions to a zero-emissions fleet. This program also aligns with expected changes air emissions standards.

Justification On-time replacement or upgrade of non-revenue vehicles ensures that employees can effectively support the operations of the transportation system and efficiently access locations where there are service incidents and perform corrective measures. Many vehicles have significantly exceeded their useful lives and their current condition presents challenges for maintaining effective operations.





50

Livability

Description The routine, scheduled replacement of

large Type B cutaway vans with Type A vans every five

years. The capacity of the new Type A cutaway vans will

be the same as the Type B vans, at two wheelchair users



Climate Action



Accountability









Accessibility

Stewardship







Inclusivity











Replacement of Other On-Board Equipment

Capital Need ID CN-FT13

Estimated Cost \$107.9M

Timeframe FY 2023 FY 2028 FY 2033

Investment Type Restore

Description Replacement of on-board monitoring and control equipment. Includes replacement of CCTV, automatic passenger counters, radio, and on-board ATCS equipment. Replacement required every five to six years when not provided with a new vehicle.

Justification Replacement of on-board equipment is required to maintain safe and efficient operations. The equipment does not last as long as the vehicles on which it is placed.























Climate Action





Accountability

Transparency

- **Primary impact** toward advancing the Value for the Transportation System
- **Secondary impact** toward advancing the Value for the Transportation System
- **Little to no impact** toward advancing the Value for the Transportation System

Parking Capital Program

Electric Vehicle Charging Stations

Capital Need ID CN-PK01

Estimated Cost \$5.1M

Timeframe FY 2023 FY 2028 FY 2033

Investment Type Enhance

Description Upgrade and expand upon the portfolio of EV chargers in city-owned garages. The current portfolio of about 50 chargers has reached the end of its useful life and is no longer supported by the vendor with replacement parts as of 12/31/2018.

Justification Upgrading existing Level 2 EV chargers and adding additional Level 2 and DC fast chargers will address the growing public demand for EV charging and support the SFMTA's and the city's sustainability goals. Also, the hardware has a five-year life expectancy, and should therefore be replaced four times over a 20-year span.





















Environmental Stewardship

OC OC Livability







Transparency

Implement Parking, Loading, Bicyclist, Pedestrian and Other Mobility Mode **Movement and Stopping Detection Technology**

Capital Need ID CN-PK02

Estimated Cost \$29.5M

Timeframe FY 2023 FY 2028 FY 2033



Investment Type Enhance

Description Implement detection technology to measure parking occupancy, loading zone usage, double parking, bicyclist movements and counts, pedestrian movements counts, and other mobility mode user movements and counts. This data will support demand-responsive meter rate adjustments, analysis of requested parking regulation changes, curb management, bicycle and pedestrian planning, engineering, Vision Zero initiatives, and transparency in decision-making.

Justification Improving parking availability, curb management, and bicycle/pedestrian/safety project implementation will help make our streets safer and more efficient.



72















Service Quality





- Primary impact toward advancing the Value for the Transportation System
- Secondary impact toward advancing the Value for the Transportation System
- Little to no impact toward advancing the Value for the Transportation System

Parking Facilities State of Good Repair (Program)

Capital Need ID CN-PK03

Estimated Cost \$366.5M

Timeframe FY 2023 FY 2028 FY 2033

Investment Type Restore

Description Restoration of 38 parking facilities that provide nearly 15,000 parking spaces, 90,000 sq. ft. of retail space and generate over \$90M in annual gross revenues. Includes major rehabilitation, preservation, and improvement of existing parking facilities to enhance parking infrastructure and improve parking management. Implements improvements to elevators, parking decks/drive aisles, energy efficient lighting, and mechanical systems (e.g., HVAC, sump pumps), CCTV surveillance systems, and bike parking as well as compliance with ADA regulations and various Planning, Building and Fire Codes.

Justification When completed, this project will extend the useful life of major revenue-generating assets, enhance safety of public facilities, as well as help provide better services for those bicycling, carpooling and carsharing.















Environmental

Stewardship



Transparency

Timeframe

FY 2023 FY 2028 FY 2033

Parking Meters State of Good Repair (Program)

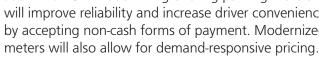
Estimated Cost \$120.6M

Capital Need ID CN-PK04

Investment Type Restore

Description Replaces and modernizes equipment for all 27,000 metered parking spaces. All on-street parking meters were replaced in 2014. This estimate accounts for three additional replacements within the next 20 years. Assumes expansion of number of meters during replacements.

Justification Modernizing existing parking meters will improve reliability and increase driver convenience by accepting non-cash forms of payment. Modernized

































Environmental Stewardship

Climate Action

Trust

Accountability

Parking Capital Program

Parking Access Revenue Control System

Capital Need ID CN-PK05

Estimated Cost \$45.8M

Timeframe FY 2023 FY 2028 FY 2033

Investment Type Restore

Description Upgrade of the Parking Access and Revenue Control Systems (PARCS) software, hardware, ticket dispensers, gate arms, registers, ticket acceptors, ticket readers, and pay stations at 20 SFMTA off-street parking garages.

Justification The PARCS equipment is currently being replaced, to be completed in 2020. The equipment has a 5-7 year expected life, therefore it will need to be replaced about three times over a 20 year span.





















Environmental Stewardship





Climate Action







Transparency

Parking Facility Structural and Seismic Upgrades

Capital Need ID CN-PK06

Investment Type Restore





integrity of existing parking structures increases the resiliency of the facilities in the event of a natural disaster.



74





Livability













- Primary impact toward advancing the Value for the Transportation System
- Secondary impact toward advancing the Value for the Transportation System Little to no impact toward advancing the Value for the Transportation System

HDTV Monitoring Cameras for Off-Street Metered Parking Lots

Capital Need ID CN-PK07

Investment Type Enhance

Description SFMTA's 19 metered off-street parking lots throughout commercial corridors in the city are unstaffed. Monitoring cameras will allow SFMTA staff to more efficiently monitor lot operations and provide HD video to assist MTA, PW and PD in following up on security and maintenance issues.

Estimated Cost \$4.1M



Justification Oversight of the metered lot portfolio currently requires staff to periodically drive around the city to complete inspections. Installation of HD cameras, connected via proprietary city fiber-optic cable back to the MTA Parking Command Center at the TMC will significantly enhance staff's efficiency and effectiveness in managing lot operations.

















FY 2042

Environmental

Stewardship





Accountability



Description Most of SFMTA's parking structures are at least 20 years old (oldest garage was built in 1941). Performing a structural analysis to assess the integrity of the SFMTA garages is the first and necessary step to ensure the viability of SFMTA parking assets. The second step is to implement structural and seismic upgrades, where needed.

Estimated Cost \$122.2M

Justification Improving the seismic and structural



Environmental















Climate Action

Security Capital Program

Threat and Vulnerability Assessment (TVA) and Implementation

Capital Need ID CN-SC01

Estimated Cost \$68.2M

Timeframe FY 2023 FY 2028 FY 2033 FY 2042

Investment Type Enhance

Description This capital need addresses two major elements of threat and vulnerability assessment which includes review and mitigation implementation. Capital need CN-SC01 funds biennial or "as-needed" emergency management and security reviews of major threats and vulnerabilities to SFMTA's critical infrastructure, assets, and facilities. Based on these reviews or other sources (such as incident and exercise after-action reports), the capital need covers the implementation of high-priority mitigation and preparedness projects to protect critical SFMTA facilities, assets, and infrastructure. Project represented by this capital need address natural, manmade, or cyber-security threats of the SFMTA with an emphasis on Rail Transit Security.

Justification Improves safety and security for employees and customers by planning for and implementing solutions to reduce impacts of natural, manmade, or cybersecurity disasters. The annual reviews and strategies developed from these reviews ensure the Agency meets its regulatory requirements.























Climate Action



Transparency

Incident Management Planning and Response

Capital Need ID CN-SC02 **Investment Type** Enhance

emergency management exercises

Environmental

Description Fund continuous upgrades of emergency communications equipment (satellite phones, radios) and supplies for SFMTA Divisions; interagency common operating picture operations; post-disaster damage and safety assessment. The exact projects are driven by afteraction reports from incident response activations and/or

Estimated Cost \$4.8M



Justification Improves the Agency's emergency response capabilities while complying with regulations.





Livability



Climate Action











Accountability



Transparency

- **Primary impact** toward advancing the Value for the Transportation System
- Secondary impact toward advancing the Value for the Transportation System
- Little to no impact toward advancing the Value for the Transportation System

Surveillance, Access Control, and Security System Enhancements

Capital Need ID CN-SC03

Estimated Cost \$15.3M



Investment Type Enhance

Description Annual high-priority security enhancement measures such as perimeter security enhancements, surveillance equipment, video analytics and monitoring, employee security access control, equipment, signs, training manuals, and cyber security systems.

Justification Maintains the security of SFMTA facilities as mandated by regulations.

















Economic Vitality Service Quality

Environmental Stewardship

Accountability

Transparency

Technology In Transportation Emergency Management

Capital Need ID CN-SC04

Estimated Cost \$25.7M **Investment Type** Enhance



Description Implementation of technology projects from industry best practices to enhance rail system security and employee/customer protection during normal operations as well as to augment response capabilities for all-hazard disasters on the rail system. Systems include emergency command vehicles; disaster, evacuation, and recovery modeling systems; portable digital message boards; intelligent traffic signal management system, and redundant and interoperable communication systems.

Justification Enhances the transportation operations and emergency management capabilities of SFMTA.



Environmental

Stewardship



Livability





Climate Action











Accountability



Security Capital Program

Subway Tunnel Intrusion Detection and Deterrence Measures

Capital Need ID CN-SC05

Estimated Cost \$302.6M

Timeframe FY 2023 FY 2028 FY 2033

Investment Type Enhance

Description This capital need funds the procurement, installation, and staff training of an upgraded videobased alert system in our subway that actively monitors and detects intrusions into secured areas. This system would monitor our subway stations, tunnels, platforms, and trackside protection assets. This capital need also funds security enhancements related to more traditional methods of intrusion detection and deterrence such as CCTV upgrades/expansion, site hardening, trackside protection reinforcement, lighting, alarms, and upgraded sensors.

Justification This capital need reduces the potential service disruption and protects SFMTA passengers and employees while complying with regulatory requirements. Intentional or unintentional intrusion into our network has been identified as an issue which poses not only a safety and security risk, but a risk to the overall service delivery of the organization.











Estimated Cost \$101.8M















Climate Action



Transparency

Capital Need ID CN-SC06

Justification The SF Lifelines Council is a private/public partnership sponsored by the San Francisco Office of Resilience and Recovery. The purpose of the Council is to focus on post-disaster reconstruction and recovery efforts. The "Interdependency Study" identified Market Street Corridor where many major components of many lifeline systems are collocated and interdependent. The corridor also represents an areas of Very High to Moderate risks of liquefaction. The study recommends coordinating post-disaster action plans in coordination with partner Lifeline Council members. SFMTA would work closely with other City agencies as well as BART







Livability















Economic Vitality

Service Quality

Timeframe

FY 2023 FY 2028 FY 2033

Market Street Natural Hazard Mitigation

Investment Type Enhance

Description Implementation of the San Francisco Lifelines Council's recommendations outlined in the San Francisco Lifelines Council Interdependency Study to mitigate risks from natural hazards to SFMTA infrastructure assets above and below Market Street. Mitigation recommendations primarily are concerned with earthquake, but also recognize the significant impact of earthquake related flooding and fire as well as long-term needs for mitigation due to sea level rise and climate changes. These mitigation strategies include but are not limited to subway, surface rail, electric sub-station, and trolley bus related infrastructure.



Environmental

Accessibility



Climate Action





and other regional transit partners.







Accountability

- Primary impact toward advancing the Value for the Transportation System
- Secondary impact toward advancing the Value for the Transportation System
- Little to no impact toward advancing the Value for the Transportation System

Subway Flooding Prevention, Preparedness, and Mitigation

Estimated Cost \$26.3M

Capital Need ID CN-SC07

Investment Type Enhance

Description Conduct an all-hazard review of the SFMTA subways to prevent, prepare, and mitigate risks, primarily of flooding. A systemwide review is needed every 5 to 10 years.

Justification Maintains the integrity of SFMTA assets and prevents service disruption in the event of major natural disasters.

Timeframe

FY 2023 FY 2028 FY 2033











Estimated Cost \$6.9M









FY 2042

Environmental Stewardship







Continuity of Operations

Capital Need ID CN-SC08 **Investment Type** Enhance

Description Implement measures to ensure that the SFMTA would continue its essential functions after a major disaster. One example would be to set up and/or maintain alternate site(s) for the Department Operation Center for coordinating rail and bus operations in a post-disaster situation. Similar needs also exist for

other essential SFMTA functions should the SFMTA

headquarters become inaccessible for safe operations.

Justification Maintains essential SFMTA operations in

the event of a major disaster.

FY 2023 FY 2028 FY 2033

Timeframe



Environmental

Stewardship



Livability







Trust











Transparency

Security Capital Program

Traffic Signal Battery Backup System

Capital Need ID CN-SC09

Estimated Cost \$15.5M

Timeframe FY 2023 FY 2028 FY 2033

Investment Type Enhance

Description Replacement or expansion of traffic signal battery backup system installed in FY17 or earlier. The useful life of the current backup system is about five years at this time.

Justification Maintains traffic safety after a major power outage or natural/manmade disaster. Costs are offset by the otherwise need for PCOs staffing intersections and controlling traffic.























Climate Action





Transparency

- **Primary impact** toward advancing the Value for the Transportation System
- **Secondary impact** toward advancing the Value for the Transportation System
- **Little to no impact** toward advancing the Value for the Transportation System

Streets Capital Program

Bicycle and Shared Mobility Parking (Program)

Capital Need ID CN-ST01

Estimated Cost \$32.4M



Investment Type Expand

Description Includes the installation of 1,000 bicycle racks per year (e.g., sidewalk racks, on-street racks); wheel stops; bollards: corrals and other measures to facilitate parking for personal bicycles and other shared mobility options at various locations throughout San Francisco. Also includes the installation of 7 bicycle parking stations, one every three years, which are self-service or attended facilities that have controlled access for secure storage of a bicycle; and the installation of 160 bicycle lockers, 8 per year. Secure bicycle lockers provide flexible, shared use, on-demand bicycle parking options.

Justification These facility improvements serve the entire system through the provision of safe, convenient bicycle parking so that cyclists can access desired land uses at the end of their trips. These facilities serve the entire system by providing for bicycle storage needs, making bicycle transportation a safer, more viable, attractive mode in San Francisco.











Estimated Cost \$733.0M













50









Transparency

Timeframe

FY 2023 FY 2028 FY 2033

Protected Bike Lane Network

Capital Need ID CN-ST02 **Investment Type** Expand

Description Add new protected bike lanes and upgrade existing Class II bike lanes to physically protected facilities to create a safer citywide bicycle network of protected bike lanes suitable for a wide range of users. Specific protected bike lane infrastructure includes transit boarding islands to provide protection from bus passenger loading and buffer paint and traffic delineators. Additionally, implementation of concrete barriers to separate traffic from people bicycling, and signal and sign upgrades improves safety and increases ease of bicycling.

Justification Protected bike lanes improve safety and add to the comfort of bicyclists, making San Francisco's bicycle infrastructure more accessible to a wider range of users. This will help the SFMTA achieve the strategic goal of creating a safer transportation experience for everyone and assist in meeting the Vision Zero goal.



















- Primary impact toward advancing the Value for the Transportation System
- Secondary impact toward advancing the Value for the Transportation System
- **Little to no impact** toward advancing the Value for the Transportation System

Neighborway Network

Capital Need ID CN-ST03

Estimated Cost \$230.1M

Timeframe FY 2023 FY 2028 FY 2033

Investment Type Expand

Description Provide a network of safe and comfortable local streets to connect people walking and biking to schools, parks and other local destinations. Specific improvements include new traffic signals and signs to facilitate bicycle travel, and concrete infrastructure like islands, speed humps, and traffic circles to slow down vehicle speed.

Justification Neighborways reduce the speed and amount of automobile traffic on local streets thereby improving user safety and comfort, promoting the residential character of streets and making them more accessible to bicyclists. These facilities will help the City achieve the Vision Zero goal.















Timeframe

FY 2023 FY 2028 FY 2033



FY 2042

Environmental

Stewardship





Bicycle Network State of Good Repair (Program)

Estimated Cost \$149.7M

Capital Need ID CN-ST04

Investment Type Restore

Description Replace signs, striping, green pavement, bike signals, and other bicycle facilities. Includes Spot Improvement upgrades to ensure that bicycle facilities are upgraded to meet evolving best practices.

Justification Rehabilitates the bicycle network, improves safety and comfort, encourages bicycling and maintains the network in a State-of-Good-Repair. These investments contribute to meeting the Bicycle Program goals.





















Environmental

00 Livability

Climate Action

Accountability





Climate Action

Trust

Accountability

Streets Capital Program

Pedestrian Safety

Capital Need ID CN-ST05

Estimated Cost \$1,544.5M

Timeframe FY 2023 FY 2028 FY 2033

Investment Type Enhance

Description Pedestrian Core Projects will implement the key infrastructure needed to meet the City's Vision Zero goals, using proven pedestrian countermeasures at the highest need locations. The work will be guided on the City's high injury network, and range from intersection improvements such as bulb-outs to major corridor transformations, it additionally includes the costs to maintain existing safety infrastructure such as paint and signage in good condition. This reflects the need to improve 130 miles of San Francisco streets for Vision Zero.

Justification Implementing these projects are the cornerstone of the City's Vision Zero program. The focus in this category on the highest need streets will makes streets safer, more accessible, and more comfortable for all users, specifically vulnerable citizens - seniors, people with disabilities, and children, who are more likely to be severely injured if involved in collisions. The goal of this programming is to fund the needed engineering improvements to get to zero traffic fatalities annually. The projects will reduce injuries and collisions City-wide, but especially in high-risk communities such as the Tenderloin and South of Market.





















50

Climate Action







Transparency

Timeframe

FY 2023 FY 2028 FY 2033

Pedestrian Walkability and Neighborhood Enhancements

Estimated Cost \$2,234.7M

Capital Need ID CN-ST06 **Investment Type** Enhance

Description This category enhances the existing pedestrian environment and builds on the pedestrian safety projects by focusing on improving streets to make them more walkable. Projects include walkability improvements on neighborhood connections, such as wider sidewalks and green infrastructure, especially where people already walk. It further builds on local neighborhood corridors to promote walking and economic development, tapping into economic potential. Lastly, this category targets infrastructure deficiencieslocations where there are not high injuries but there are major impediments or barriers to walking, such as highway underpasses, rail crossings or lack of sidewalks in areas experiencing (and targeted for) new growth. This assumes that these improvements are needed on all streets, citywide.

Justification In addition to safety, the SFMTA is committed to making walking a preferred mode choice. The focus on this category is to make key streets more walkable to increase the number of trips made by walking in the City. This is through improving existing streets where people walk, improving local neighborhood shopping corridors and reducing the number of infrastructure real or perceived barriers to walking.























- **Primary impact** toward advancing the Value for the Transportation System
- Secondary impact toward advancing the Value for the Transportation System
- **Little to no impact** toward advancing the Value for the Transportation System

Traffic Calming

Capital Need ID CN-ST07

Investment Type Enhance

Description The Traffic Calming Program responds to neighborhood concerns about traffic safety on local streets across San Francisco. Special traffic calming programs additionally address schools, seniors and people with disabilities, populations that have disparately poor outcomes when involved in a traffic collision. Traffic calming devices such as speed humps, pedestrian bulb-outs, traffic circles, median islands are considered and installed at various locations in the city. Some of the more intensive traffic calming projects may include features such as chicanes, traffic diverters, signalized pedestrian crosswalks and street closures. Program is comprised of Application-Based Residential Traffic Calming, and Proactive Residential Area Improvement sub-programs.



and cycling for all school aged children in San Francisco.

Timeframe











Estimated Cost \$90.9M





Timeframe

FY 2023 FY 2028 FY 2033



Environmental Stewardship



Climate Action



Transparency

Commuter Shuttle Stop and Infrastructure Improvements

Estimated Cost \$8.1M

Capital Need ID CN-ST08

Investment Type Enhance

Description Provide funding for the creation and improvement of existing commuter shuttle and private transit vehicle stops, along with associated pedestrian amenities.

Justification Create dedicated CIP program to better track restricted permit fees moved to Capital Programs.





















00 Livability

Climate Action

Accountability

Climate Action

Accountability

Transparency

Streets Capital Program

Scooter and Shared Mobility Infrastructure

Capital Need ID CN-ST09

Estimated Cost \$2.0M

Timeframe FY 2023 FY 2028 FY 2033 FY 2042

Investment Type Enhance

Description Provide funding for the creation and improvement of existing scooter and shared mobility designated parking areas and racks. This would also provide for proportional shared costs of the installation of bike lanes and infrastructure.

Justification Create dedicated CIP program to better track restricted permit fees moved to Capital Programs.





















00



Climate Action



Transparency

- **Primary impact** toward advancing the Value for the Transportation System
- **Secondary impact** toward advancing the Value for the Transportation System
- **Little to no impact** toward advancing the Value for the Transportation System

Taxi Capital Program

Accessible Taxi Rebate Program

Capital Need ID CN-TA01

Estimated Cost \$10.7M

Timeframe FY 2023 FY 2028 FY 2033

Investment Type Expand

Description Establish a rebate program for new purpose built accessible vehicles purchased by companies or medallion holders to incentivize the purchase of wheelchair accessible vehicles. This program will subsidize costs for one of the more expensive vehicle types in the taxicab fleet which provides arguably one of the most important services. Greater incentives may be provided to operators willing to purchase alternative fuel accessible vehicles.

Justification Improve mobility options for those unable to use other transportation options for some or all trips. The MTA views transportation vehicles as capital investments, the need to offer accessible vehicles therefore is a capital expense as is needed for capital expense to assist the purchase and availability of accessible vehicles.

















Environmental Stewardship



50

Climate Action



Transparency

Increase Taxi Stands

Capital Need ID CN-TA02 **Investment Type** Enhance

Description In an effort to increase service to the outer city, additional taxi stands will be established around major hail hubs to better manage and direct taxi flow and utilization. This will also fund major refurbishments of existing taxi stands and improve wayfinding to such stands.

Estimated Cost \$5.4M



Justification Taxi stands establish locations so that





00

Livability



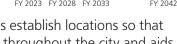












taxis can be easier found throughout the city and aids in movement throughout the city for individuals or groups who chose, or require, taxis as their travel mode.



Environmental





Climate Action









- Primary impact toward advancing the Value for the Transportation System
- Secondary impact toward advancing the Value for the Transportation System
- **Little to no impact** toward advancing the Value for the Transportation System

Taxi Clean Fuel and All Electric Rebate Program

Capital Need ID CN-TA03

Investment Type Enhance

Description Rebate program to incentivize the purchase of clean fuel and eventually all electric and equivalent (such as hydrogen) vehicles. Greater incentives are provided to operators willing to purchase the cleanest vehicles available. This may also include electrification infrastructure improvements.

Estimated Cost \$37.9M



FY 2023 FY 2028 FY 2033

Justification In an effort to make a 100% green taxi fleet; the SFMTA offers drivers a rebate incentive for the purchase of a clean fuel vehicle. This incentive is given to offset the increased costs of purchasing a non-clean fuel vehicle.

















Environmental

Stewardship

Accountability



Taxi and Regulated Mobility Management System

Capital Need ID CN-TA04 **Investment Type** Expand **Estimated Cost \$4.6M**



Description Provide funding for the creation and implementation of a permit and fleet management system for taxicabs and regulated mobility vehicles. This system would include the ability to monitor vehicle location, affiliation, insurance and inspection status. There will also be an interface that allows the system to integrate driver information from other databases which will allow staff to track driver history, complaints, and compliments as well as allow staff to issue real-time citations to drivers in the field. There will also be a function that allows drivers and companies to pay fees through various user interface portals.

Justification This project will help streamline taxicab and regulated mobility regulation management by allowing multiple functions to be managed in one database through one system. Currently there are numerous databases and paper files to track activity in the industry including vehicle management, and as the industry expands it is becoming increasingly difficult to manage the growth through paper files and various systems.



Environmental

Stewardship









Climate Action



Trust







Taxi Capital Program

Taxi Safety Camera Management System

Capital Need ID CN-TA05

Estimated Cost \$3.7M

Timeframe FY 2023 FY 2028 FY 2033 FY 2042

Investment Type Restore

Description Require taxicabs to upgrade their existing individually maintained on-board camera system to one standardized system that can be centrally managed by SFMTA to ensure video footage can be used for safety purposes, are properly preserved, and readily available.

Justification Currently, each vehicles may have a different on-board camera hardware, which is maintained by the vehicle owner or company. Video footage is manually pulled from the SD card upon request, which presents difficulties if the camera is not maintained, the card is not present, a request to provide video is refused, or there is significant delay in providing such footage. A management system selected and managed by SFMTA will allow better and faster access in response to complaints for enforcement for passenger and public safety.



















Environmental Stewardship

00



Climate Action



Accountability



Transparency

Paratransit Dispatch App

Capital Need ID CN-TA06 **Investment Type** Enhance

Description Create one standardized app platform for paratransit users to hail paratransit and accessible taxicab vehicles.

Estimated Cost \$4.1M

Timeframe



Justification Improve mobility options for those unable to use other transportation options for some or all trips. This is to serve an unmet need for an underserved population.



















50 Livability

Climate Action





- **Primary impact** toward advancing the Value for the Transportation System
- Secondary impact toward advancing the Value for the Transportation System
- **Little to no impact** toward advancing the Value for the Transportation System

90

Traffic Signals & Signs Capital Program

Automated Photo Traffic Enforcement

Capital Need ID CN-SG01 **Investment Type** Enhance **Estimated Cost \$9.2M**

Timeframe FY 2023 FY 2028 FY 2033

Description Provides for the replacement of photo enforcement for 23 existing approaches and adding an additional 10 approaches.

Justification Automated Photo Enforcement systems improve intersection safety by improving compliance, reducing the number of vehicle crashes. Established systems include red light photo and illegal turn enforcement. Others, like speed, require state legislature

























Climate Action





Signal Infrastructure State of Good Repair (Program)

Capital Need ID CN-SG02 **Investment Type** Restore

Estimated Cost \$1,083.3M

Timeframe







Description Encompass upgrades of existing traffic control devices, including modifications to existing signals that lack a pedestrian countdown feature, mast arms, 12" signals, battery backup systems, accessible pedestrian signals, wireless detectors, or related amenities. The project also includes the upgrade or replacement of signal equipment that is at the end of its useful life (50 years).

Justification Support the Vision Zero program by improving safety, including perceived safety, reducing the number of injuries through improved traffic control (e.g., where pedestrian countdown signals and signal visibility improvements are provided as part of a signal modification effort).





50

Livability



Climate Action













- Primary impact toward advancing the Value for the Transportation System
- Secondary impact toward advancing the Value for the Transportation System
- Little to no impact toward advancing the Value for the Transportation System

Sign Infrastructure State of Good Repair (Program)

Capital Need ID CN-SG03

Estimated Cost \$16.3M

Timeframe FY 2023 FY 2028 FY 2033

Investment Type Restore

Description Funded sign work in this category includes pavement marking installations and the graffiti program, where existing signs are replaced with signs that have higher reflectivity, and a coating that eases graffiti removal.

Justification Support the Vision Zero program by improving safety though improved visibility of pavement markings and traffic signs.

















FY 2042



Accountability

Transparency

Traffic Management State of Good Repair (Program)

Capital Need ID CN-SG04 **Investment Type** Restore

Environmental

Stewardship

Estimated Cost \$7.3M



Description This includes street paint marking/ striping, parking control curb painting.

Accessibility

Stewardship

Justification Maintaining existing infrastructure in a state of good repair will help ensure a safe and reliable street network.



Environmental









Accountability













Inclusivity









Traffic Signals & Signs Capital Program

New Signals & Signs (Program)

Capital Need ID CN-SG05

Estimated Cost \$112.0M

Timeframe FY 2023 FY 2028 FY 2033

Investment Type Enhance

Description Provides for installation of new traffic signals, signs, pavement markings and related traffic control hardware, with an emphasis on new locations. Over a 20-year period, this program anticipates installing a mix of 10 new signals and/or flashing beacons every other year and 1,500 new signs per year.

Justification Support the Vision Zero project to improve safety, including perceived safety, at crash or other problem locations. This project reduces vehicle delays, travel time and injuries by improved traffic control, often where STOP signs are inappropriate, i.e., due to traffic volumes, intersection configuration, and other such factors.





















Economic Vitality

Service Quality

Environmental Stewardship

00

Climate Action

Accountability

Transparency

SFgo (Program)

Capital Need ID CN-SG06 **Investment Type** Enhance

Description This citywide intelligent transportation management system gathers and analyzes real-time information on current transit and auto traffic flow and congestion; responds to changes in roadway conditions; provides transit priority and emergency vehicle preemption; disseminates real-time traveler and parking information to the public; facilitates the management of special events; and enhances day-to-day parking and traffic operations. It will significantly improve obsolete and deteriorating traffic signal communications facilities, and will implement a number of Intelligent Transportation System (ITS) technologies.

Estimated Cost \$236.0M





Justification The SFgo Program will expand and replace obsolete and deteriorating traffic signal communications facilities and provide real-time information on current transit and auto traffic to improve transit flow and reliability.



Environmental















Service Quality



Economic Vitality



Primary impact toward advancing the Value for the Transportation System Secondary impact toward advancing the Value for the Transportation System **Little to no impact** toward advancing the Value for the Transportation System

Transit Only Red Lane Replacement

Capital Need ID CN-SG07

Estimated Cost \$50.7M

Timeframe FY 2023 FY 2028 FY 2033 FY 2042

Investment Type Restore

Description This need covers the ongoing replacement and renewal costs of the SFMTA Transit Only Red Lanes. This assumes that 12 new miles of red lanes will be built every five years as well as a 20% contingency of cost escalation every five years.

Justification Transit Only Red Lanes improve transit travel time and reliability for Muni riders. Timely replacement of these transit only red lanes ensures that they may serve their intended purpose.



















Climate Action

Trust

Accountability

Transparency





00

Livability



Climate Action









Transit Fixed Guideway Capital Program

Cable Car Infrastructure State of Good Repair (Program)

Capital Need ID CN-TF01

Estimated Cost \$276.8M

Timeframe FY 2023 FY 2028 FY 2033

Investment Type Restore

Description Covers a wide variety of cable car infrastructure needs. Projects include: upgrades to the cable car barn; turntable rehabilitation at Powell and Market, Victoria Park, and Bay and Taylor; track switch replacement; safety upgrades; tangent track/slot replacement; depression beam replacement; crossover installation at Powell and Market; cable rewinder and holdback replacement; cable propulsion upgrade; and other projects as needed.

Justification To replace track work, machinery, and communications equipment improve overall safety and increase the likelihood of attaining operational performance standards by providing updated and modern equipment which cable cars utilize.



















Environmental Stewardship







Accountability

Transparency

J-Line

Capital Need ID CN-TF02

Investment Type Restore

Description Market & Church to 20Th St, 22nd to 30Th, and 30TH/Randall to Ocean/San Jose including boarding islands and special trackwork.

Estimated Cost \$193.4M



Justification The J-Line is an important part of the Muni transit network. The state of good repair of this railway ensures that trains may continue to run in a timely and efficient manner and provide maximum comfort for Muni customers.



Environmental



50

Livability



Climate Action









Transparency

- Primary impact toward advancing the Value for the Transportation System
- Secondary impact toward advancing the Value for the Transportation System
- **Little to no impact** toward advancing the Value for the Transportation System

K & M-Lines

Capital Need ID CN-TF03

Estimated Cost \$162.9M

Timeframe FY 2023 FY 2028 FY 2033

Investment Type Restore

Description One project is to replace approximately 1 mile of worn tangent track, trolley wire and trolley poles for the M-Line from Broad/ Plymouth to San Jose/Ocean including curved tracks located at San Jose/ Broad, San Jose/Farallones, San Jose/Mt. Vernon & Niagara; single crossovers at San Jose/Niagara and at Broad/Plymouth; turnouts at San Jose/Ocean(1), San Jose/Seneca(1), San Jose at Cameron Beach Yard (2); updating 4 low level boarding islands and 1 key stop; construct 1 new key stop; and new street lighting, traffic signals, ADA improvements, water and sewer upgrades. The other project is to replace about a half mile of worn tangent track, trolley wire and trolley poles on West Portal Ave from Ulloa to 15th Ave. Updating 2 boarding islands and street lighting, traffic signals, ADA improvements, water and sewer upgrades will also be encompassed by this project. This scope may change if other locations become a higher priority to be addressed instead of those listed here as informed by ongoing inspection and analysis.

Justification The K- and M-Lines are an important part of the Muni transit network. The state of good repair of this railway ensures that trains may continue to run in a timely and efficient manner and provide maximum safety and comfort for Muni customers.

















Stewardship



Description This project is to replace 3.5 miles of worn tangent track, trolley wire and trolley poles for the N-Judah

LRV line west of Arguello and Carl. Replace special trackwork

including: Curved track located at Arguello/Carl, 9th/Irving,

Judah, 37th/Judah, 48th/Judah; Turn out track at 30th/Judah; Spur track at La Playa/Judah; Updating 26 boarding islands, street lighting, traffic signals, ADA improvements, water and sewer upgrades will also be encompassed by this project. This scope may change if other locations become a higher priority to be addressed instead of those listed here as informed by

9th/Judah, and La Playa/Judah; Single crossovers at 20th/



Climate Action



Transparency

N-Line Rail Replacement between Arguello/Carl and La Playa

Capital Need ID CN-TF04

ongoing inspection and analysis.

Estimated Cost \$264.7M **Investment Type** Restore



Justification The N-Line is an important part of the Muni transit network. The state of good repair of this railway ensures that trains may continue to run in a timely and efficient manner and provide maximum comfort for Muni customers, including perceived safety.











Accountability







3

Accessibility





Inclusivity









Transit Fixed Guideway Capital Program

Rail State of Good Repair (Program)

Capital Need ID CN-TF05

Estimated Cost \$213.8M

Timeframe FY 2023 FY 2028 FY 2033

Investment Type Restore

Description Provides for the phased design and replacement of the trackway and related systems serving the light rail lines. Projects under this program include rail replacement, rail grinding, switch machine replacement, special trackwork replacement, track fastener replacement, tunnel infrastructure repairs and replacement, train signal upgrades, other electrical and mechanical improvements, and other work required to maintain non-traction power rail infrastructure. This program includes construction projects and a proactive replace in kind program for smaller projects.

Justification The primary focus of this program is to maintain the light rail and cable car trackways in a state of good repair by replacing components that have reached the end of their useful life.

















Inclusivity



Environmental Stewardship

50

Climate Action

Accountability

Transparency

Muni Metro Station Enhancements

Capital Need ID CN-TF06 **Investment Type** Enhance

Description Provides for the replacement of existing signage (wayfinding, station identification, passenger information), new painting, lighting and seating, construction of 15 new station agent booths, and other state of good repair needs.

Estimated Cost \$40.7M





Justification This project will enhance the customer experience and address critical capital maintenance needs for stations.



Environmental



50

Livability



Climate Action











- Primary impact toward advancing the Value for the Transportation System
- Secondary impact toward advancing the Value for the Transportation System
- Little to no impact toward advancing the Value for the Transportation System

Subway System State of Good Repair (SOGR)

Capital Need ID CN-TF07

Estimated Cost \$90.1M

Timeframe FY 2023 FY 2028 FY 2033 FY 2042

Investment Type Restore

Description Subway systems such as lighting, equipment room upgrades, ventilations, architectural and structural upgrades, Fire Life safety equipment and emergency ventilation system

Justification N/A

















Environmental

Stewardship



Economic Vitality



Automatic Train Control System Wiring Replacement

Capital Need ID CN-TF08

Estimated Cost \$60.0M Investment Type Restore



Description Replacement of critical ATCS wiring components. This work includes replacement of ATCS VCC to SCS, axle counter wiring, and intrusion wiring. Wiring upgrades at Van Ness and MMT are occurring but Duboce, Castro, Embarcadero, Montgomery, Powell and Civic Center are still needed.

Accessibility

Stewardship

Justification A proper functioning ATCS is vital to the day-to-day operations of the San Francisco transit system. Without the ATCS trains in the Muni Metro Tunnel would be required to operate manually which increases travel time and reduces overall capacity of the Muni Metro Tunnel and the overall Muni System. Muni Metro travel time reliability is directly reliant on a functional ATCS.











Accountability





Environmental















Transit Fixed Guideway Capital Program

Train Control System Upgrade

Capital Need ID CN-TF09

Estimated Cost \$300.0M

Timeframe



Investment Type Enhance

Description Design, procure, and install a next generation communications-based train control system for the surface and/or the subway rail network.

Justification With new CBTC systems, the exact position of a train is known more accurately than with current signaling systems, resulting in a more efficient and safe way to manage LRV traffic. A new CBTC system will permit an increase in headways while maintaining or even improving safety. CBTCs can include high-resolution train location determination, independent from track circuits; continuous, high-capacity, bidirectional train-to-wayside data communications; and trainborne and wayside processors capable of implementing Automatic Train Protection (ATP) functions, as well as optional Automatic Train Operation (ATO) and Automatic Train Supervision (ATS) functions.

























Climate Action



Transparency

Overhead and Traction Power System Rehabilitation (Program)

Capital Need ID CN-TF10 **Investment Type** Restore

Description Provides for the rehabilitation, replacement, and improvement of all components of the existing Muni overhead catenary system (OCS) and traction power infrastructure to support electricallypowered trolley coaches, light rail vehicles, and historic streetcars. This includes overhead wires, support poles, switches, substations, feeders, related hardware, underground infrastructures, communications, power

Estimated Cost \$61.1M





Justification The primary focus of this program is to maintain the overhead system in a state of good repair by replacing components that have reached the end of their useful life.

cables, and SCADA.















- Primary impact toward advancing the Value for the Transportation System
- Secondary impact toward advancing the Value for the Transportation System
- **Little to no impact** toward advancing the Value for the Transportation System

Substation State of Good Repair

Capital Need ID CN-TF11

Estimated Cost \$228.1M

Timeframe FY 2023 FY 2028 FY 2033

Investment Type Restore

Description The substations of West Portal, Laguna Honda, Church, Civic Center, Carl, Bryant, Station J, Judah, Outer Mission, Taraval, and Downtown are close to or beyond their design lives.

Justification This program will update the aging traction power substation to improve the reliability of the system which is important in maintaining Muni rail service in a state of good repair in order to continue to serve our customers. The substations are a critical component of our system as they provide the power to operate the zero-emissions trolley and Light Rail systems.



















Stewardship





Transparency

Cameron Beach Reconstruction of trackwork including pull in and pull outs, and yard grading

Capital Need ID CN-TF12

Estimated Cost \$77.4M



Investment Type Restore

Description This project is intended to raise the elevations of the Cameron Beach Yard, involving major structural, foundation and earthwork; replacing the north and south ladder tracks, tangents tracks, track switches, frogs and closure rails. Traction power and worn OCS trolley wires, poles, foundations, special work, various other OCS components at the Cameron Beach Rail Yard will also be replaced to accommodate the new yard elevations.

Accessibility

Justification This work at the Cameron Beach yard is necessary to provide a more efficient path of travel for train accessing the facility supporting Muni rail service in a state of good repair.





















Inclusivity









Rail Expansion

Capital Need ID CN-TO01

Estimated Cost \$8,500M

Timeframe



Investment Type Expand

Description The City is currently involved in a city-led, multi-year process to envision, plan, and build a more effective, equitable, and sustainable transportation system for San Francisco's future called ConnectSF. In addition to the 5-minute network and Muni Metro Modernization, the ConnectSF Transit Strategy identifies large rail expansion concepts where smaller-scale transit investments are not adequate to meet projected demand. Transit investments include Geary Rail (connecting to the regional Link21 program), Central Subway Phase 3, and Caltrain System (including Downtown Extension (DTX) and Bayview Station).

Justification Rail expansion supports the City's goals in equity, climate action, safety, livability, and economic vitality, among others. Projects selected as part of the regional effort to improve rail service can move forwarded in a coordinated way to take advantage of regional concurrence in applying for discretionary federal capital monies.















Environmental Stewardship

00

Climate Action

Accountability

Transparency

Better Market Street

Capital Need ID CN-TO02 **Investment Type** Enhance Estimated Cost \$743.2M



Description Includes planning, conceptual engineering, environmental review, public outreach and construction of the Better Market Street Project. Scope will include enhancements to urban design of sidewalks and boarding islands, transit facilities and operations, pedestrian facilities (e.g., crosswalks), new traffic signals, and bicycle facilities. The project area is roughly bounded by blocks just north of Market St., Mission St., Octavia Blvd. and Steuart St.

Justification This project will improve safety and comfort, the quality of the public realm and optimize sustainable mobility modes (transit, walking and cycling), so that they are pleasant, reliable, efficient and comfortable for all users.



Environmental





00

Livability







Accountability

- Primary impact toward advancing the Value for the Transportation System
- Secondary impact toward advancing the Value for the Transportation System
- **Little to no impact** toward advancing the Value for the Transportation System

Historic Street Car Expansion

Capital Need ID CN-TO03

Estimated Cost \$97.1M

Timeframe FY 2023 FY 2028 FY 2033

Investment Type Expand

Description Consists of two separate projects. One project creates a northern terminal that consists of an independent E-Line track loop & terminal that allows for operational independence of the F-Line, including layovers, from E-Line service. The second project extends the current terminal west from Fisherman's Wharf to the Fort Mason Center through an abandoned railroad tunnel underneath Fort Mason. The E-Line would likely operate along this extension. The F-Line extension would cost approximately \$80M, and the E-Line track loop would cost approximately \$10M.

Justification A northern terminal is needed to provide the operational flexibility required for overlapping E-Line and F-Line services. A Fort Mason terminal provides access to Fort Mason and areas to the west, which have limited transit access options.

















Environmental

Stewardship







Geary Boulevard Improvement Project

Capital Need ID CN-TO04 **Investment Type** Expand

Estimated Cost \$244.3M



Description The Geary Boulevard Improvement Project would implement transit and safety improvements along Geary Boulevard between Stanyan Street and 34th Avenue, including new transit-only lanes, upgraded bus stops, traffic signal upgrades, and pedestrian safety improvements. Transit only lanes would be installed in a new center-median between Arguello and 28th Avenue, and on the side of the street next to the parking lane between 28th Avenue and 34th Avenue.

3

Accessibility

Stewardship

Justification This project would increase pedestrian safety, including perceived safety, service reliability, passenger comfort and attractiveness and reduce travel time along the corridor.







Climate Action







Environmental









Inclusivity







Muni Forward Capital Projects

Capital Need ID CN-T008

Estimated Cost \$305.4M



Investment Type Enhance

Description Muni Forward aims to make getting around San Francisco safer and more reliable by creating a Rapid Network, improving reliability, using state-of-the-art technology to make the system run better, and enhancing safety and access to stops and stations. Muni Forward transit priority projects on the Rapid Network may include adding bus or pedestrian bulbs, transit-only lanes, transit signal priority, and other street design changes to reduce delay for transit and enhance pedestrian safety. The first phase of Muni Forward is already underway, with a 10% service increase in place and over 40 miles of transit priority improvements on the way. During the next phase of Muni Forward transit priority projects, priority will be given to lines 1, 5, 7, 8, 22, J, K, M and N, then to lines that have high existing or projected ridership and Equity Strategy lines, such as the 24, 29, 43, and 44.

Justification The improvements result in greater transit travel time reliability and on-time performance. Improved reliability and on-time performance should also result in decreased operational resource needs. Improved safety and comfort.

























50

Climate Action





Transparency

Bayshore Multimodal Facility

Capital Need ID CN-TO09 **Investment Type** Expand

Estimated Cost \$22.4M

Timeframe FY 2023 FY 2028 FY 2033





Description The project would construct support facilities to improve transfers near the Caltrain Bayshore Station among Caltrain, the T-Third line, the future Geneva Harney BRT, Muni 8 Bayshore and 9 San Bruno lines, SamTrans bus service, and employee/community shuttle buses and vans. This project would also improve pedestrian/bicycle access to and passenger loading near the Caltrain Bayshore Station. Facilities would include: shuttle/auto passenger loading space and shelters, bicycle parking, bicycle sharing facility, street furniture, landscaping, a plaza, wayfinding signs, information displays and possibly a bicycle/pedestrian path. In the initial stage, the facility would be sited near the Sunnydale Avenue extension east of Bayshore Boulevard being constructed by the Schlage Lock development project. In a potential second phase, this facility could be expanded or even partially relocated to a nearby location to improve Caltrain connections with BRT and T-Third service. In this later phase, vertical and horizontal circulation improvements, ticket/information facilities, and an enclosed waiting area could be added. The project would be closely coordinated with the Schlage Lock and Brisbane Baylands development projects as well as other projects in the area.

Justification This project improves connectivity and enhances transit travel options for residents and employees of southeast San Francisco, supporting major planned transit-oriented development and affordable housing. It would address current limited connections between Caltrain, the T-Third light rail line, Muni bus lines and surrounding neighborhoods. It would also support efforts to increase Caltrain service at this station, which will increasingly serve as a major regional transit connection with planned growth and Caltrain electrification. It will also improve the safety and comfort of the transportation system.



Environmental





50

Livability



Climate Action







Service Quality

Accountability



Resiliency

Transparency

- **Primary impact** toward advancing the Value for the Transportation System
- Secondary impact toward advancing the Value for the Transportation System
- **Little to no impact** toward advancing the Value for the Transportation System

Accessible Light Rail Stops (Program)

Capital Need ID CN-TO11

Estimated Cost \$31.0M



Investment Type Enhance

Description Design and construct 20 new accessible light rail stops at 10 locations that have been identified in the Accessible Key Stop Feasibility Study (M679.0), then continue with other feasible, high-priority locations as they are identified. Accessible platform locations on the J Line have been identified as high priority locations (OB platform on San Jose & Nantucket; IB platform on San Jose Ave & San Juan). The program will also replace the wayside lift at San Jose & Geneva with a ramp and platform.

Justification This project will improve passenger access to light rail transit, particularly for people with mobility impairments. It will also improve safety and comfort of the transportation system.









Climate Action









Economic Vitality







Accessible Stop Spot Improvement Program

Capital Need ID CN-TO12

Environmental

Stewardship

Estimated Cost \$2.5M Investment Type Enhance



Description Implement small light rail and bus and stop improvements to improve accessibility for persons with disabilities. Improvements could include: repair/replacement of damaged railings, signage and attenuators at Key Stops; installation of NextMuni/Pushto-Talk at transit shelters; improving crosswalks, and installing or upgrading curb ramps adjacent to transit stops.

Justification This project will improve passengers' access, wayfinding, and safety to and comfort at transit stops, particularly for people with mobility impairments.





Environmental

Stewardship





Climate Action













Transit Stop Boarding Islands and Features (Program)

Capital Need ID CN-TO13

Estimated Cost \$0.5M

Timeframe FY 2023 FY 2028 FY 2033

Investment Type Enhance

Description This includes the costs of installing activated beacons, leaning bars, and NextMuni signs at 80 mini-high platforms as they are reconstructed towards the end of their useful life.

Justification Provide a safe and accessible transit system by keeping assets in a state of good repair. Enhance the customer experience.























Climate Action



Transparency

Raised or protected trackways on Muni Metro light rail surface lines

Capital Need ID CN-TO14 **Investment Type** Enhance

Environmental

Stewardship

Description Create semi-elevated or protected rights of way on most surface segments of Muni Metro lines, similar to existing treatments on Judah Street between 9th and 19th avenues, and the T Third line on Third Street to support ConnectSF Transit Strategy's Muni Metro Modernization. Areas for upgrades would include the J Church on San Jose Avenue; the K Ingleside on Ocean Avenue; the M Oceanview on West Portal Avenue and San Jose Avenue; and the L Taraval on Taraval Street.

Estimated Cost \$305.4M





Justification Existing light rail lines are subject to delay due to mixed traffic operations on the surface portions of their routes. This project would fully separate the routes from traffic, allowing for more reliable transit service on some of Muni's most heavily used lines.















Service Quality





- Primary impact toward advancing the Value for the Transportation System
- Secondary impact toward advancing the Value for the Transportation System
- Little to no impact toward advancing the Value for the Transportation System

3-car trains in the Muni Metro Tunnel and on the N Judah

Capital Need ID CN-TO15

Estimated Cost \$81.4M

Timeframe

FY 2023 FY 2028 FY 2033 FY 2042

Investment Type Enhance

Description Muni will introduce the use of 3-car light rail trains in the Muni Metro Tunnel between West Portal and Embarcadero, and on the N Judah line to support ConnectSF Transit Strategy's Muni Metro Modernization. Work will entail lengthening existing platforms and other engineering improvements to accommodate longer trains.

Justification This will increase capacity by 50% on the most crowded portion of the Muni Metro network, reducing crowding and supporting increased ridership as travel demand grows in the future.

















Environmental

Stewardship





Accountability

Transparency

Muni Metro Subway Enhancements

Capital Need ID CN-TO16 **Investment Type** Enhance **Estimated Cost \$30.5M**



Description This program will implement enhancements to the Muni Metro system that will allow four-car trains to operate from the Embarcadero to West Portal at high frequencies. Program elements will include upgrades to switches, crossovers and other components to increase subway throughput, as well as modifications to subway portals to minimize conflicts that cause delay in the subway. These enhancements will also include surface signaling upgrades that will ensure trains entering the subway are evenly spaced and enter the subway with minimal delay. As a result of these upgrades, Muni will be able to provide greatly increased capacity and reliability throughout the Muni Metro system.

Justification This project will increase capacity in the Muni Metro tunnel and will improve reliability throughout the Muni Metro system by eliminating chokepoints and upgrading infrastructure that allows for improved coordination across the Muni Metro system.





















50 Livability







Environmental Stewardship

Climate Action

Accountability

Transparency

Muni Forward next generation and Five-minute Network

Capital Need ID CN-TO17

Estimated Cost \$509.1M

Timeframe FY 2023 FY 2028 FY 2033

FY 2042

Investment Type Enhance

Description The next generation of Muni Forward transit priority treatments identified as part of the Five-minute Network in the ConnectSF Transit Strategy will build on the success of current improvements to deliver an even higher standard of reliability. Through a range of capital improvements, such as transit-preemption signals and additional dedicated right-of-way, Muni will provide Rapid service that travels between stops with very few if any delays. Improvements will be targeted to the Rapid Network as well as other high-priority lines identified in the Equity Strategy or based on ridership trends.

Justification This project will deliver travel time and reliability benefits above and beyond what has been accomplished to date. Improving these metrics is critical to continuing to attract riders in the future as San Francisco's population grows and other modes of travel increase in availability and affordability.



















Inclusivity

Environmental Stewardship

00

Climate Action

Accountability

Transparency

Transit Signal Priority

Capital Need ID CN-TO18 **Investment Type** Enhance

Description Purchase and deploy Transit Signal Priority (TSP) devices and communications equipment for intersections on the Muni Bus and Rail network. The project includes capital equipment and associated costs, including: vehicle detection loops, conduit, cabinets, controllers and electrical wiring (rail); cabinets, controllers, wireless communication and associated hardware (bus).

Estimated Cost \$29.5M



Justification Transit signal priority has proven to improve travel time and service reliability for Muni riders.



















50

Accountability

Primary impact toward advancing the Value for the Transportation System

Secondary impact toward advancing the Value for the Transportation System **Little to no impact** toward advancing the Value for the Transportation System

Capital Needs Assessment Matrix

	Capital Need Information			Equ	uity		Economic Vitality			Environmental Stewardship				Trust	
# NO	Program	Name	Equity	Accessibility	Safety	Inclusivity	Economic Vitality	Service Quality	Resiliency	Environmental Stewardship	Livability	Climate Action	Trust	Accountability	Transparency
CN-CI01		State of Good Repair of Management Info Systems (MIS), Information Technology (IT), and Network Systems	Progress toward racial and social equity for historically marginalized communities	Improvements to access for people with disabilities	Transit system safety, Security Secondary: Street safety	Improvements to community engagement capabilities	Transit reliability and ridership	Improvements to user experience and universal design for accessibility, Improvements to transit delivery and performance	Reliability and durability of capital assets	Little to No Impact	Promotion of Transit First	Little to No Impact	Little to No Impact	Employee tools and workplace improvements that aid capital project delivery	Improvements to data tracking, performance monitoring, and decision-making
CN-CI03		Disaster Recover/Continuity plan	Little to No Impact	Little to No Impact	Transit system safety, Workplace safety, Security	Little to No Impact	Transit reliability and ridership	Improvements to transit delivery and performance Secondary Impact: Improvements to user experience and universal design for accessibility	Reliability and durability of capital assets	Little to No Impact	Little to No Impact	Little to No Impact	Little to No Impact	Employee tools and workplace improvements that aid capital project delivery	Improvements to data tracking, performance monitoring, and decision-making
CN-CI06		Phase 2 Radio Project – platform consolidation	Progress toward racial and social equity for historically marginalized communities	Improvements to access for people with disabilities	Transit system safety, security	Little to No Impact	Transit reliability and ridership	Improvements to transit delivery and performance Secondary Impact: Improvements to user experience and universal design for accessibility	Reliability and durability of capital assets	Little to No Impact	Promotion of Transit First	Little to No Impact	Little to No Impact	Little to No Impact	Improvements to data tracking, performance monitoring, and decision-making
CN-CI07		Customer Service Platform Project	Progress toward racial and social equity for historically marginalized communities	Improvements to access for people with disabilities	Street safety, Transit system safety	Improvements to public outreach capabilities Secondary Impact: Improvements to community engagement capabilities	Active transportation mode share Secondary: Transit reliability and ridership, Curb productivity and parking occupancy and turnover, Taxi trips	Improvements to user experience and universal design for accessibility Secondary Impact: Improvements to transit delivery and performance	Little to No Impact	Little to No Impact	Promotion of Transit First	Little to No Impact	Little to No Impact	Little to No Impact	Improvements to data tracking, performance monitoring, and decision-making

	Сар	ital Need Information		Equ	uity	1	E	conomic Vitalit	:y	Enviro	nmental Stewa	ardship		Trust	
#	Program	Name	Equity	Accessibility	Safety	Inclusivity	Economic Vitality	Service Quality	Resiliency	Environmental Stewardship	Livability	Climate Action	Trust	Accountability	Transparency
CN-CI08	Comm/IT	Citation and Parking Permits Program	Progress toward racial and social equity for historically marginalized communities	Improvements to access for people with disabilities	Little to No Impact	Improvements to public outreach capabilities Secondary Impact: Improvements to community engagement capabilities	Curb productivity and parking occupancy and turnover Secondary: Taxi trips	Improvements to user experience and universal design for accessibility	Little to No Impact	Little to No Impact	Promotion of Transit First	Little to No Impact	Facilitation of spatial connectivity	Little to No Impact	Improvements to data tracking, performance monitoring, and decision-making
CN-CI09	Comm/IT	Trapeze Program	Progress toward racial and social equity for historically marginalized communities	Improvements to access for people with disabilities	Transit system safety	Little to No Impact	Transit reliability and ridership	Improvements to transit delivery and performance Secondary Impact: Improvements to user experience and universal design for accessibility	Little to No Impact	Little to No Impact	Promotion of Transit First	Little to No Impact	Little to No Impact	Employee tools and workplace improvements that aid capital project delivery	Improvements to data tracking, performance monitoring, and decision-making
CN-CI10	Comm/IT	On-Premise SharePoint Upgrade	Progress toward racial and social equity for historically marginalized communities	Improvements to access for people with disabilities	Little to No Impact	Improvements to public outreach capabilities	Little to No Impact	Improvements to user experience and universal design for accessibility	Little to No Impact	Little to No Impact	Little to No Impact	Little to No Impact	Little to No Impact	Employee tools and workplace improvements that aid capital project delivery	Improvements to data tracking, performance monitoring, and decision-making
CN-CI11	Comm/IT	Digital Street Infrastructure Project	Progress toward racial and social equity for historically marginalized communities	Improvements to access for people with disabilities	· ·	Improvements to public outreach capabilities Secondary Impact: Improvements to community engagement capabilities		Improvements to user experience and universal design for accessibility Secondary Impact: Improvements to transit delivery and performance	Reliability and durability of capital assets	Little to No Impact	Promotion of Transit First	Little to No Impact	Facilitation of spatial connectivity	Employee tools and workplace improvements that aid capital project delivery	Improvements to data tracking, performance monitoring, and decision-making
CN-C112	Comm/IT	Project and Fund Management System Replacement	Little to No Impact	Little to No Impact	Little to No Impact	Little to No Impact	Little to No Impact	Improvements to user experience and universal design for accessibility	Little to No Impact	Little to No Impact	Little to No Impact	Little to No Impact	Little to No Impact	Employee tools and workplace improvements that aid capital project delivery	Improvements to data tracking, performance monitoring, and decision-making

	Capital Need Information			Equ	uity		E	conomic Vitalit	:y	Enviror	ımental Stewa	ardship		Trust	
# NO	Program	Name	Equity	Accessibility	Safety	Inclusivity	Economic Vitality	Service Quality	Resiliency	Environmental Stewardship	Livability	Climate Action	Trust	Accountability	Transparency
CN-CI13	Comm/IT	Network Infrastructure Replacement	Progress toward racial and social equity for historically marginalized communities	Improvements to		Improvements to public outreach capabilities	Transit reliability and ridership	Improvements to user experience and universal design for accessibility Secondary Impact: Improvements to transit delivery and performance	Reliability and durability of capital assets	Little to No Impact	Promotion of Transit First	Little to No Impact	Little to No Impact	Little to No Impact	Improvements to data tracking, performance monitoring, and decision-making
CN-C114	Comm/IT	Video Camera Refresh	Little to No Impact	Impact	Security Secondary: Transit system safety, Workplace safety	Little to No Impact	Transit reliability and ridership	Improvements to user experience and universal design for accessibility, Improvements to transit delivery and performance	Reliability and durability of capital assets	Little to No Impact	Little to No Impact	Little to No Impact	Little to No Impact	Little to No Impact	Improvements to data tracking, performance monitoring, and decision-making
CN-CI15	Comm/IT	Cybersecurity Modernization	Little to No Impact	Little to No Impact	Security Secondary: Transit system safety	Little to No Impact	Little to No Impact	Improvements to transit delivery and performance	Reliability and durability of capital assets	Little to No Impact	Little to No Impact	Little to No Impact	Little to No Impact	Little to No Impact	Improvements to data tracking, performance monitoring, and decision-making
CN-FC01	Facility	SFMTA Facility Condition Assessment Campaign	Progress toward racial and social equity for historically marginalized communities	Improvements to	safety, Workplace	Little to No Impact	Little to No Impact	Improvements to user experience and universal design for accessibility, Improvements to transit delivery and performance	Reliability and durability of capital assets Secondary: Environmental resiliency	Little to No Impact	Little to No Impact	Little to No Impact	Little to No Impact	Employee tools and workplace improvements that aid capital project delivery	Little to No Impact
CN-FC02	Facility	SFMTA Facility Fire Life Safety System Campaign	Little to No Impact	Little to No Impact	Transit system safety, Workplace safety	Little to No Impact	Transit reliability and ridership	Improvements to user experience and universal design for accessibility, Improvements to transit delivery and performance	Reliability and durability of capital assets	Little to No Impact	Little to No Impact	Little to No Impact	Little to No Impact	Little to No Impact	Little to No Impact
CN-FC03	Facility	1201 Mason (Cable Car Barn) Rehabilitation	Little to No Impact	Little to No	Workplace safety Secondary: Transit system safety	Little to No Impact	Transit reliability and ridership	Improvements to transit delivery and performance Secondary Impact: Improvements to user experience and universal design for accessibility	Environmental resiliency, Reliability and durability of capital assets	Reduction of resource consumption, including zero waste, renewable energy, and water conservation	Promotion of Transit First	Little to No Impact	Improvements to the public realm that support social and cultural connectivity, Facilitation of spatial connectivity	Little to No Impact	Little to No Impact

	Capital Need Information Equity			uity		E	conomic Vitalit	:y	Environ	mental Stewa	ardship	Trust			
# NO	Program	Name	Equity	Accessibility	Safety	Inclusivity	Economic Vitality	Service Quality	Resiliency	Environmental Stewardship	Livability	Climate Action	Trust	Accountability	Transparency
CN-FC04	Facility	Operator Convenience Stations Renewal Campaign	Progress toward racial and social equity for historically marginalized communities	Improvements to access for people with disabilities	Workplace safety Secondary: Security	Little to No Impact	Transit reliability and ridership	Improvements to transit delivery and performance Secondary Impact: Improvements to user experience and universal design for accessibility	Reliability and durability of capital assets	Reduction of resource consumption, including zero waste, renewable energy, and water conservation	Promotion of Transit First	Little to No Impact	Facilitation of spatial connectivity	Little to No Impact	Little to No Impact
CN-FC05	Facility	601 25th Street (Muni Metro East) Expansion Project Phase I and Phase II	Progress toward racial and social equity for historically marginalized communities	Improvements to access for people with disabilities	Workplace safety, Security Secondary: Transit system safety	Little to No Impact	Transit reliability and ridership	Improvements to transit delivery and performance Secondary Impact: Improvements to user experience and universal design for accessibility	Environmental resiliency, Reliability and durability of capital assets	Reduction of resource consumption, including zero waste, renewable energy, and water conservation	Promotion of Transit First	Mode shift toward Transit First, Electrification of the transportation system	Facilitation of spatial connectivity	Employee tools and workplace improvements that aid capital project delivery	Little to No Impact
CN-FC06	Facility	Real Property Acquisition for SFMTA Facilities	Progress toward racial and social equity for historically marginalized communities	Improvements to	Workplace safety	Little to No Impact	Little to No Impact	Improvements to user experience and universal design for accessibility, Improvements to transit delivery and performance	Environmental resiliency, Reliability and durability of capital assets	Reduction of resource consumption, including zero waste, renewable energy, and water conservation	Little to No Impact	Little to No Impact	Facilitation of spatial connectivity	Little to No Impact	Little to No Impact
CN-FC07	Facility	SFMTA Real Estate Capital (Joint-Use Development)	Progress toward racial and social equity for historically marginalized communities	Little to No	Workplace safety Secondary: Street safety, Security	Little to No	Transit reliability and ridership Secondary: Active transportation mode share	Improvements to user experience and universal design for accessibility, Improvements to transit delivery and performance	Environmental resiliency, Reliability and durability of capital assets	Reduction of resource consumption, including zero waste, renewable energy, and water conservation	Promotion of Transit First	Mode shift toward Transit First, Electrification of the transportation system	Improvements to the public realm that support social and cultural connectivity, Facilitation of spatial connectivity	Employee tools and workplace improvements that aid capital project delivery	Little to No Impact
CN-FC08	Facility	2301 Stockton (Kirkland) Facility Modernization	Progress toward racial and social equity for historically marginalized communities	Improvements to	Workplace safety Secondary: Street safety, Transit system safety, Security	Improvements to community engagement capabilities, Improvements to public outreach capabilities	Transit reliability and ridership Secondary: Active transportation mode share	Improvements to transit delivery and performance Secondary Impact: Improvements to user experience and universal design for accessibility	Environmental resiliency, Reliability and durability of capital assets	Reduction of resource consumption, including zero waste, renewable energy, and water conservation	Promotion of Transit First	Electrification of the transportation system Secondary Impact: Mode shift toward Transit First	Improvements to the public realm that support social and cultural connectivity, Facilitation of spatial connectivity	Employee tools and workplace improvements that aid capital project delivery	Little to No Impact

	Capi	ital Need Information		Equ	uity		E	conomic Vitali	ty	Environ	mental Stewa	ardship		Trust	
# NO	Program	Name	Equity	Accessibility	Safety	Inclusivity	Economic Vitality	Service Quality	Resiliency	Environmental Stewardship	Livability	Climate Action	Trust	Accountability	Transparency
CN-FC09	Facility	2500 Mariposa (Potrero) Facility Modernization	Progress toward racial and social equity for historically marginalized communities		Workplace safety Secondary: Street safety, Transit system safety, Security	Improvements to community engagement capabilities, Improvements to public outreach capabilities	Transit reliability and ridership Secondary: Active transportation mode share	Improvements to transit delivery and performance Secondary Impact: Improvements to user experience and universal design for accessibility	Environmental resiliency, Reliability and durability of capital assets	Reduction of resource consumption, including zero waste, renewable energy, and water conservation	Promotion of Transit First	Mode shift toward Transit First, Electrification of the transportation system	Improvements to the public realm that support social and cultural connectivity, Facilitation of spatial connectivity	Employee tools and workplace improvements that aid capital project delivery	Little to No Impact
CN-FC10	Facility	949 Presidio (Presidio) Facility Modernization	Progress toward racial and social equity for historically marginalized communities	Improvements to access for people with disabilities	Workplace safety Secondary: Street safety, Transit system safety, Security	Improvements to community engagement capabilities, Improvements to public outreach capabilities	Transit reliability and ridership Secondary: Active transportation mode share	Improvements to transit delivery and performance Secondary Impact: Improvements to user experience and universal design for accessibility	Environmental resiliency, Reliability and durability of capital assets	Reduction of resource consumption, including zero waste, renewable energy, and water conservation	Promotion of Transit First	Mode shift toward Transit First, Electrification of the transportation system	Improvements to the public realm that support social and cultural connectivity, Facilitation of spatial connectivity	Employee tools and workplace improvements that aid capital project delivery	Little to No Impact
CN-FC11	Facility	1940 Harrison Street (Flynn) Facility Modernization	Progress toward racial and social equity for historically marginalized communities	Improvements to access for people with disabilities	Workplace safety Secondary: Transit system safety	Little to No Impact	Transit reliability and ridership	Improvements to transit delivery and performance Secondary Impact: Improvements to user experience and universal design for accessibility	Environmental resiliency, Reliability and durability of capital assets	Reduction of resource consumption, including zero waste, renewable energy, and water conservation	Promotion of Transit First	Mode shift toward Transit First, Electrification of the transportation system	Facilitation of spatial connectivity	Employee tools and workplace improvements that aid capital project delivery	Little to No Impact
CN-FC12	Facility	Rubber Tire Division Wash Rack Replacement (Sustainability - Water)	Progress toward racial and social equity for historically marginalized communities	Improvements to	Workplace safety	Little to No Impact	Transit reliability and ridership	Improvements to transit delivery and performance Secondary Impact: Improvements to user experience and universal design for accessibility	Reliability and durability of capital assets Secondary: Environmental resiliency	Reduction of resource consumption, including zero waste, renewable energy, and water conservation	Promotion of Transit First	Little to No Impact	Little to No Impact	Employee tools and workplace improvements that aid capital project delivery	Little to No Impact

	Сар	ital Need Information		Equ	uity		E	conomic Vitali	ty	Environ	mental Stewa	ardship		Trust	
# 20	Program	Name	Equity	Accessibility	Safety	Inclusivity	Economic Vitality	Service Quality	Resiliency	Environmental Stewardship	Livability	Climate Action	Trust	Accountability	Transparency
CN-FC13	Facility	Enforcement Headquarters Construction at 1200 15th Street	Progress toward racial and social equity for historically marginalized communities	Improvements to	Street safety Secondary: Transit system safety, Security	Improvements to	Curb productivity and parking occupancy and turnover Secondary: Transit reliability and ridership	Improvements to transit delivery and performance	Environmental resiliency, Reliability and durability of capital assets	Reduction of resource consumption, including zero waste, renewable energy, and water conservation	Promotion of Transit First	Mode shift toward Transit First	Improvements to the public realm that support social and cultural connectivity Secondary Impact: Facilitation of spatial connectivity	Little to No Impact	Little to No Impact
CN-FC14	Facility	Subway Station Rehabilitation Campaign	Little to No Impact	Improvements to access for people with disabilities	Transit system safety, Workplace safety	Little to No Impact	Transit reliability and ridership	Improvements to user experience and universal design for accessibility, Improvements to transit delivery and performance	Environmental resiliency, Reliability and durability of capital assets	Reduction of resource consumption, including zero waste, renewable energy, and water conservation	Promotion of Transit First	Mode shift toward Transit First	Improvements to the public realm that support social and cultural connectivity Secondary Impact: Facilitation of spatial connectivity	Little to No Impact	Little to No Impact
CN-FC15	Facility	Solar Panel Installation at Multiple SFMTA Facilities (Sustainability - Power)	Little to No Impact	Little to No Impact	Little to No Impact	Little to No Impact	Little to No Impact	Improvements to user experience and universal design for accessibility	Environmental resiliency Secondary: Reliability and durability of capital assets	Reduction of resource consumption, including zero waste, renewable energy, and water conservation	Little to No Impact	Little to No Impact	Little to No Impact	Little to No Impact	Little to No Impact
CN-FC16	Facility	1095 Indiana (Woods) Facility Modernization	Progress toward racial and social equity for historically marginalized communities	Improvements to	Workplace safety Secondary: Transit system safety, Security	Little to No Impact	Transit reliability and ridership	Improvements to transit delivery and performance Secondary Impact: Improvements to user experience and universal design for accessibility	Environmental resiliency, Reliability and durability of capital assets	Reduction of resource consumption, including zero waste, renewable energy, and water conservation	Promotion of Transit First	Electrification of the transportation system Secondary Impact: Mode shift toward Transit First	Facilitation of spatial connectivity	Employee tools and workplace improvements that aid capital project delivery	Little to No Impact
CN-FC17	Facility	SFMTA Facility Elevator Rehabilitation Program	Progress toward racial and social equity for historically marginalized communities	Improvements to	Transit system safety, Workplace safety	Little to No Impact	Transit reliability and ridership	Improvements to user experience and universal design for accessibility, Improvements to transit delivery and performance	Reliability and durability of capital assets	Little to No Impact	Promotion of Transit First	Mode shift toward Transit First	Facilitation of spatial connectivity	Little to No Impact	Little to No Impact

	Capi	ital Need Information		Eqı			E	conomic Vitalit	: y	Environ	mental Stewa	ardship		Trust	
#	٦	<u>r</u>	Equity	Accessibility	Safety	Inclusivity	Economic Vitality	Service Quality	Resiliency	Environmental Stewardship	Livability	Climate Action	Trust	Accountability	Transparency
CN-FC18	Facility	Muni Metro Station Escalator Rehabilitation Program	Progress toward racial and social equity for historically marginalized communities	Improvements to access for people with disabilities	Street safety, Workplace safety	Little to No Impact	Transit reliability and ridership	Improvements to transit delivery and performance Secondary Impact: Improvements to user experience and universal design for accessibility	Reliability and durability of capital assets	Little to No Impact	Promotion of Transit First	Mode shift toward Transit First	Facilitation of spatial connectivity	Little to No Impact	Little to No Impact
CN-FC19	Facility	Muni Metro Elevator Expansion	Progress toward racial and social equity for historically marginalized communities	Improvements to access for people with disabilities	Street safety, Transit system safety, Workplace safety	Little to No Impact	Transit reliability and ridership	Improvements to user experience and universal design for accessibility, Improvements to transit delivery and performance	Reliability and durability of capital assets	Little to No Impact	Promotion of Transit First	Mode shift toward Transit First	Facilitation of spatial connectivity	Little to No Impact	Little to No Impact
CN-FC20	Facility	Paratransit Facility	Progress toward racial and social equity for historically marginalized communities	Improvements to access for people with disabilities	Street safety, Workplace safety	Little to No Impact	Taxi trips Secondary: Transit reliability and ridership	Improvements to user experience and universal design for accessibility, Improvements to transit delivery and performance	Environmental resiliency, Reliability and durability of capital assets	Reduction of resource consumption, including zero waste, renewable energy, and water conservation	Promotion of Transit First	Mode shift toward Transit First	Improvements to the public realm that support social and cultural connectivity, Facilitation of spatial connectivity	Employee tools and workplace improvements that aid capital project delivery	Little to No Impact
CN-FC21	Facility	1 South Van Ness (SFMTA Headquarters)	Little to No Impact	Little to No Impact	Workplace safety	Little to No Impact	Little to No Impact	Improvements to transit delivery and performance	Reliability and durability of capital assets	Reduction of resource consumption, including zero waste, renewable energy, and water conservation	Little to No Impact	Little to No Impact	Facilitation of spatial connectivity	Employee tools and workplace improvements that aid capital project delivery	Improvements to data tracking, performance monitoring, and decision-making
CN-FC22	Facility	eBus Facilities Conversion	Progress toward racial and social equity for historically marginalized communities	Little to No Impact	Little to No Impact	Little to No Impact	Transit reliability and ridership	Improvements to transit delivery and performance Secondary Impact: Improvements to user experience and universal design for accessibility	Environmental resiliency Secondary: Reliability and durability of capital assets	Reduction of resource consumption, including zero waste, renewable energy, and water conservation	Promotion of Transit First	Electrification of the transportation system	Facilitation of spatial connectivity	Little to No Impact	Little to No Impact

Г	Сар	ital Need Information		Equ	uity		E	conomic Vitali	ty	Enviror	mental Stewa	ardship		Trust	
# 20	Program	Name	Equity	Accessibility	Safety	Inclusivity	Economic Vitality	Service Quality	Resiliency	Environmental Stewardship	Livability	Climate Action	Trust	Accountability	Transparency
CN-FC23	Facility	Interim Trolley Coach Facility	Little to No Impact	Improvements to access for people with disabilities	Workplace safety	Little to No Impact	Transit reliability and ridership	Improvements to transit delivery and performance Secondary Impact: Improvements to user experience and universal design for accessibility	Environmental resiliency Secondary: Reliability and durability of capital assets	Reduction of resource consumption, including zero waste, renewable energy, and water conservation	Promotion of Transit First	Mode shift toward Transit First, Electrification of the transportation system	Improvements to the public realm that support social and cultural connectivity, Facilitation of spatial connectivity	Little to No Impact	Little to No Impact
CN-FC24	Facility	Regulated Mobility Inspection Facility	Little to No Impact	Little to No Impact	Street safety, Transit system safety	Little to No Impact	Active transportation mode share, Taxi trips	Improvements to user experience and universal design for accessibility	Little to No Impact	Little to No Impact	Promotion of Transit First	Mode shift toward Transit First	Facilitation of spatial connectivity	Employee tools and workplace improvements that aid capital project delivery	Little to No Impact
CN-FT01	Fleet	Cable Car Vehicle Rehabilitation (Program)	Progress toward racial and social equity for historically marginalized communities	Little to No Impact	Transit system safety Secondary: Street safety, Workplace safety	Little to No Impact	Transit reliability and ridership	Improvements to user experience and universal design for accessibility, Improvements to transit delivery and performance	Reliability and durability of capital assets Secondary: Environmental resiliency	Little to No Impact	Promotion of Transit First	Mode shift toward Transit First	Improvements to the public realm that support social and cultural connectivity Secondary Impact: Facilitation of spatial connectivity	Little to No Impact	Little to No Impact
CN-FT02	Fleet	Historic Vehicle Rehabilitation (Program)	Progress toward racial and social equity for historically marginalized communities	Improvements to	Transit system safety Secondary: Street safety, Workplace safety	Little to No Impact	Transit reliability and ridership	Improvements to user experience and universal design for accessibility, Improvements to transit delivery and performance	Reliability and durability of capital assets	Little to No Impact	Promotion of Transit First	Mode shift toward Transit First	Improvements to the public realm that support social and cultural connectivity Secondary Impact: Facilitation of spatial connectivity	Little to No Impact	Improvements to data tracking, performance monitoring, and decision-making
CN-FT03	Fleet	Light Rail Vehicle Midlife Overhauls	Progress toward racial and social equity for historically marginalized communities	Improvements to access for people with disabilities		Little to No Impact	Transit reliability and ridership	Improvements to user experience and universal design for accessibility, Improvements to transit delivery and performance	Reliability and durability of capital assets	Little to No Impact	Promotion of Transit First	Mode shift toward Transit First	Facilitation of spatial connectivity	Little to No Impact	Little to No Impact

	Capi	tal Need Information		Equ	uity		E	conomic Vitalit	ту	Enviror	nmental Stewa	ardship		Trust	
# 20	Program	Name	Equity	Accessibility	Safety	Inclusivity	Economic Vitality	Service Quality	Resiliency	Environmental Stewardship	Livability	Climate Action	Trust	Accountability	Transparency
CN-FT04	Fleet	Light Rail Vehicle Replacement (Program)	Progress toward racial and social equity for historically marginalized communities	Improvements to access for people with disabilities	Transit system safety Secondary: Street safety, Workplace safety	Little to No Impact	Transit reliability and ridership	Improvements to user experience and universal design for accessibility, Improvements to transit delivery and performance	Reliability and durability of capital assets	Little to No Impact	Promotion of Transit First	Mode shift toward Transit First	Facilitation of spatial connectivity	Little to No Impact	Improvements to data tracking, performance monitoring, and decision-making
CN-FT05	Fleet	Light Rail Vehicle Fleet Expansion	Progress toward racial and social equity for historically marginalized communities	Improvements to access for people with disabilities	Transit system safety Secondary: Street safety, Workplace safety	Little to No Impact	Transit reliability and ridership	Improvements to user experience and universal design for accessibility, Improvements to transit delivery and performance	Reliability and durability of capital assets	Little to No Impact	Promotion of Transit First	Mode shift toward Transit First Secondary Impact: Electrification of the transportation system	Facilitation of spatial connectivity	Little to No Impact	Improvements to data tracking, performance monitoring, and decision-making
CN-FT06		Motor and Trolley Coach Midlife Overhaul (Program)	Progress toward racial and social equity for historically marginalized communities	Improvements to access for people with disabilities	Transit system safety, Security Secondary: Street safety, Workplace safety		Transit reliability and ridership	Improvements to user experience and universal design for accessibility, Improvements to transit delivery and performance	Reliability and durability of capital assets Secondary: Environmental resiliency	Little to No Impact	Promotion of Transit First	Mode shift toward Transit First	Facilitation of spatial connectivity	Little to No Impact	Improvements to data tracking, performance monitoring, and decision-making
CN-FT07	Fleet	Motor Coach Replacement (Program)	Progress toward racial and social equity for historically marginalized communities	Improvements to access for people	Transit system safety, Security Secondary: Street safety, Workplace safety	Little to No Impact	Transit reliability and ridership	Improvements to user experience and universal design for accessibility, Improvements to transit delivery and performance	Environmental resiliency, Reliability and durability of capital assets	Little to No Impact	Promotion of Transit First	Mode shift toward Transit First, Electrification of the transportation system	Facilitation of spatial connectivity	Little to No Impact	Little to No Impact
CN-FT08	Fleet	Motor Coach Expansion (Program)	Progress toward racial and social equity for historically marginalized communities	Improvements to access for people with disabilities		Little to No Impact	Transit reliability and ridership	Improvements to user experience and universal design for accessibility, Improvements to transit delivery and performance	Environmental resiliency, Reliability and durability of capital assets	Little to No Impact	Promotion of Transit First	Mode shift toward Transit First, Electrification of the transportation system	Facilitation of spatial connectivity	Little to No Impact	Little to No Impact
CN-FT09	Fleet	Trolley Coach Replacement (Program)	Progress toward racial and social equity for historically marginalized communities	Improvements to access for people		Little to No Impact	Transit reliability and ridership	Improvements to user experience and universal design for accessibility, Improvements to transit delivery and performance	Reliability and durability of capital assets Secondary: Environmental resiliency	Little to No Impact	Promotion of Transit First	Mode shift toward Transit First, Electrification of the transportation system	Facilitation of spatial connectivity	Little to No Impact	Improvements to data tracking, performance monitoring, and decision-making

Γ	Capi	ital Need Information		Equ	uity		E	conomic Vitali	ty	Enviror	nmental Stewa	ardship		Trust	
#	Program	Name	Equity	Accessibility	Safety	Inclusivity	Economic Vitality	Service Quality	Resiliency	Environmental Stewardship	Livability	Climate Action	Trust	Accountability	Transparency
CN-FT10	Fleet	Paratransit Fleet Replacement (Program)	Progress toward racial and social equity for historically marginalized communities	Improvements to access for people with disabilities	Transit system safety Secondary: Street safety, Workplace safety		Transit reliability and ridership	Improvements to user experience and universal design for accessibility, Improvements to transit delivery and performance	Reliability and durability of capital assets	Little to No Impact	Promotion of Transit First	Mode shift toward Transit First	Facilitation of spatial connectivity	Little to No Impact	Little to No Impact
CN-FT11	Fleet	Paratransit Fleet Expansion (Program)	Progress toward racial and social equity for historically marginalized communities	Improvements to access for people with disabilities	i irancit cvctem i	Little to No Impact	Transit reliability and ridership	Improvements to user experience and universal design for accessibility, Improvements to transit delivery and performance	Reliability and durability of capital assets	Little to No Impact	Promotion of Transit First	Mode shift toward Transit First	Facilitation of spatial connectivity	Little to No Impact	Little to No Impact
CN-FT12	Fleet	Non-Revenue Vehicle Replacement (Program)	Little to No Impact	The state of the s	Transit system safety Secondary: Street safety, Workplace safety	Little to No Impact	Transit reliability and ridership	Improvements to user experience and universal design for accessibility, Improvements to transit delivery and performance	Environmental resiliency, Reliability and durability of capital assets	Little to No Impact	Promotion of Transit First	Electrification of the transportation system Secondary Impact: Mode shift toward Transit First	Facilitation of spatial connectivity	Employee tools and workplace improvements that aid capital project delivery	Little to No Impact
CN-FT13	Fleet	Replacement of Other On-Board Equipment	Little to No Impact	Little to No Impact	Transit system safety, Workplace safety, Security Secondary: Street safety	Little to No Impact	Transit reliability and ridership	Improvements to user experience and universal design for accessibility, Improvements to transit delivery and performance	Reliability and durability of capital assets	Little to No Impact	Promotion of Transit First	Mode shift toward Transit First	Facilitation of spatial connectivity	Impact	Improvements to data tracking, performance monitoring, and decision-making
CN-PK01	Parking	Electric Vehicle Charging Stations	Progress toward racial and social equity for historically marginalized communities	Improvements to access for people with disabilities	Street safety	Little to No Impact	Active transportation mode share, Curb productivity and parking occupancy and turnover, Taxi trips	Improvements to user experience and universal design for accessibility	Environmental resiliency Secondary: Reliability and durability of capital assets	Little to No Impact	Promotion of Transit First	Electrification of the transportation system	Facilitation of spatial connectivity	Employee tools and workplace improvements that aid capital project delivery	Improvements to data tracking, performance monitoring, and decision-making
CN-PK02	Parking	Implement Parking, Loading, Bicyclist, Pedestrian and Other Mobility Mode Movement and Stopping Detection Technology	Little to No Impact	Improvements to access for people with disabilities	Street safety, Transit system safety Secondary: Workplace safety	Little to No Impact	Active transportation mode share, Curb productivity and parking occupancy and turnover, Taxi trips	Improvements to user experience and universal design for accessibility	Reliability and durability of capital assets	Little to No Impact	Promotion of Transit First	Mode shift toward Transit First	Facilitation of spatial connectivity	Employee tools and workplace improvements that aid capital project delivery	Improvements to data tracking, performance monitoring, and decision-making

	Сар	ital Need Information		Equ	uity		E	conomic Vitalit	:y	Enviror	mental Stewa	ardship		Trust	
# NO	Program	Name	Equity	Accessibility	Safety	Inclusivity	Economic Vitality	Service Quality	Resiliency	Environmental Stewardship	Livability	Climate Action	Trust	Accountability	Transparency
CN-PK03	Parking	Parking Facilities State of Good Repair (Program)	Little to No Impact	Improvements to access for people with disabilities	Security Secondary: Workplace safety	Little to No Impact	Curb productivity and parking occupancy and turnover	Improvements to user experience and universal design for accessibility	Environmental resiliency, Reliability and durability of capital assets	Little to No Impact	Promotion of Transit First	Mode shift toward Transit First	Facilitation of spatial connectivity	Employee tools and workplace improvements that aid capital project delivery	Little to No Impact
CN-PK04	Parking	Parking Meters State of Good Repair (Program)	Progress toward racial and social equity for historically marginalized communities	Improvements to access for people with disabilities		Little to No Impact	Curb productivity and parking occupancy and turnover	Improvements to user experience and universal design for accessibility	Reliability and durability of capital assets	Little to No Impact	Promotion of Transit First	Mode shift toward Transit First	Facilitation of spatial connectivity	Employee tools and workplace improvements that aid capital project delivery	Improvements to data tracking, performance monitoring, and decision-making
CN-PK05	Parking	Parking Access Revenue Control System	Little to No Impact	Little to No Impact	Security	Little to No Impact	Curb productivity and parking occupancy and turnover	Improvements to user experience and universal design for accessibility	Reliability and durability of capital assets	Little to No Impact	Promotion of Transit First	Little to No Impact	Facilitation of spatial connectivity	Little to No Impact	Improvements to data tracking, performance monitoring, and decision-making
CN-PK06	Parking	Parking Facility Structural and Seismic Upgrades	Little to No Impact	Little to No Impact	Workplace safety	Little to No Impact	Curb productivity and parking occupancy and turnover	Improvements to user experience and universal design for accessibility	Environmental resiliency, Reliability and durability of capital assets	Little to No Impact	Promotion of Transit First	Little to No Impact	Facilitation of spatial connectivity	Little to No Impact	Little to No Impact
CN-PK07	Parking	HDTV Monitoring Cameras for Off-Street Metered Parking Lots	Little to No Impact	Little to No Impact	Workplace safety, security	Little to No Impact	Curb productivity and parking occupancy and turnover	Improvements to user experience and universal design for accessibility	Reliability and durability of capital assets	Little to No Impact	Promotion of Transit First	Little to No Impact	Little to No Impact	Little to No Impact	Improvements to data tracking, performance monitoring, and decision-making
CN-SC01	Security	Threat and Vulnerability Assessment (TVA) and Implementation	Little to No Impact	Little to No Impact	Transit system safety, Workplace safety, Security	Little to No Impact	Transit reliability and ridership	Improvements to user experience and universal design for accessibility Secondary Impact: Improvements to transit delivery and performance	Environmental resiliency Secondary: Reliability and durability of capital assets	Reduction of resource consumption, including zero waste, renewable energy, and water conservation	Promotion of Transit First	Mode shift toward Transit First, Electrification of the transportation system	Little to No Impact	Employee tools and workplace improvements that aid capital project delivery	Little to No Impact
CN-SC02	Security	Incident Management Planning and Response	Little to No Impact	Little to No Impact	Transit system safety, Security Secondary: Workplace safety	Improvements to public outreach capabilities	Transit reliability and ridership, Active transportation mode share, Curb productivity and parking occupancy and turnover, Taxi trips	Improvements to user experience and universal design for accessibility Secondary Impact: Improvements to transit delivery and performance	Environmental resiliency Secondary: Reliability and durability of capital assets	Little to No Impact	Promotion of Transit First	Little to No Impact	Little to No Impact	Employee tools and workplace improvements that aid capital project delivery	Improvements to data tracking, performance monitoring, and decision-making

	Сар	ital Need Information		Equ	uity		E	conomic Vitalit	;y	Enviro	nmental Stewa	ardship		Trust	
# NO	Program	Name	Equity	Accessibility	Safety	Inclusivity	Economic Vitality	Service Quality	Resiliency	Environmental Stewardship	Livability	Climate Action	Trust	Accountability	Transparency
CN-SC03	Security	Surveillance, Access Control, and Security System Enhancements	Little to No Impact	Little to No Impact	Transit system safety, Security Secondary: Workplace safety	Little to No Impact	Transit reliability and ridership	Improvements to user experience and universal design for accessibility Secondary Impact: Improvements to transit delivery and performance	Reliability and durability of capital assets	Little to No Impact	Promotion of Transit First	Little to No Impact	Little to No Impact	Employee tools and workplace improvements that aid capital project delivery	Little to No Impact
CN-SC04	Security	Technology In Transportation Emergency Management	Little to No Impact	Little to No Impact	Transit system safety, Security Secondary: Workplace safety	Improvements to public outreach capabilities	Transit reliability and ridership, Active transportation mode share, Curb productivity and parking occupancy and turnover, Taxi trips	Improvements to user experience and universal design for accessibility, Improvements to transit delivery and performance	Environmental resiliency Secondary: Reliability and durability of capital assets	Little to No Impact	Promotion of Transit First	Little to No Impact	Facilitation of spatial connectivity	Employee tools and workplace improvements that aid capital project delivery	Improvements to data tracking, performance monitoring, and decision-making
CN-SC05	Security	Subway Tunnel Intrusion Detection and Deterrence Measures	Little to No Impact	•	Transit system safety, Security Secondary: Street safety, Workplace safety	•	Transit reliability and ridership	Improvements to user experience and universal design for accessibility, Improvements to transit delivery and performance	Reliability and durability of capital assets	Little to No Impact	Promotion of Transit First	Little to No Impact	Facilitation of spatial connectivity	Employee tools and workplace improvements that aid capital project delivery	Improvements to data tracking, performance monitoring, and decision-making
CN-SC06	Security	Market Street Natural Hazard Mitigation	Little to No Impact	Impact	Security Secondary: Transit system safety, Workplace safety	capabilities	Little to No Impact	Improvements to user experience and universal design for accessibility, Improvements to transit delivery and performance	Environmental resiliency Secondary: Reliability and durability of capital assets	Little to No Impact	Promotion of Transit First	Little to No Impact	Facilitation of spatial connectivity	Employee tools and workplace improvements that aid capital project delivery	Little to No Impact
CN-SC07	Security	Subway Flooding Prevention, Preparedness, and Mitigation	Little to No Impact	Impact	Security Secondary: Transit system safety, Workplace safety	Impact	Transit reliability and ridership	Improvements to user experience and universal design for accessibility Secondary Impact: Improvements to transit delivery and performance	Environmental resiliency Secondary: Reliability and durability of capital assets	Little to No Impact	Promotion of Transit First	Mode shift toward Transit First	Facilitation of spatial connectivity	Employee tools and workplace improvements that aid capital project delivery	Little to No Impact

Γ	Сар	oital Need Information		Equ	uity		E	conomic Vitali	ty	Enviro	nmental Stewa	ardship		Trust	
# 20	Program	Name	Equity	Accessibility	Safety	Inclusivity	Economic Vitality	Service Quality	Resiliency	Environmental Stewardship	Livability	Climate Action	Trust	Accountability	Transparency
CN-SC08	Security	Continuity of Operations	Progress toward racial and social equity for historically marginalized communities	Little to No Impact	Security Secondary: Transit system safety, Workplace safety	capabilities	Transit reliability and ridership, Active transportation mode share, Curb productivity and parking occupancy and turnover, Taxi trips	Improvements to user experience and universal design for accessibility Secondary Impact: Improvements to transit delivery and performance	Environmental resiliency Secondary: Reliability and durability of capital assets	Little to No Impact	Promotion of Transit First	Little to No Impact	Facilitation of spatial connectivity	Employee tools and workplace improvements that aid capital project delivery	Improvements to data tracking, performance monitoring, and decision-making
CN-SC09	Security	Traffic Signal Battery Backup System	Progress toward racial and social equity for historically marginalized communities	Little to No Impact	Transit system safety Secondary: Street safety	Little to No Impact	Taxi trips	Improvements to user experience and universal design for accessibility, Improvements to transit delivery and performance	Environmental resiliency Secondary: Reliability and durability of capital assets	Little to No Impact	Promotion of Transit First	Little to No Impact	Facilitation of spatial connectivity	Little to No Impact	Little to No Impact
CN-ST01	Streets	Bicycle and Shared Mobility Parking (Program)	Progress toward racial and social equity for historically marginalized communities	Little to No Impact	Street safety	Little to No Impact	Active transportation mode share Secondary: Curb productivity and parking occupancy and turnover	Improvements to user experience and universal design for accessibility	Reliability and durability of capital assets	Little to No Impact	Promotion of Transit First	Mode shift toward Transit First	Improvements to the public realm that support social and cultural connectivity Secondary Impact: Facilitation of spatial connectivity	Little to No Impact	Little to No Impact
CN-ST02		Protected Bike Lane Network	Progress toward racial and social equity for historically marginalized communities	Improvements to	Street safety Secondary: Transit system safety	Little to No Impact	Active transportation mode share Secondary: Curb productivity and parking occupancy and turnover	Improvements to user experience and universal design for accessibility	Reliability and durability of capital assets	Little to No Impact	Promotion of Transit First	Mode shift toward Transit First	Improvements to the public realm that support social and cultural connectivity, Facilitation of spatial connectivity	Little to No Impact	Little to No Impact
CN-ST03	Streets	Neighborway Network	Progress toward racial and social equity for historically marginalized communities	Improvements to		Little to No Impact	Active transportation mode share	Improvements to user experience and universal design for accessibility	Little to No Impact	Little to No Impact	Promotion of Transit First	Mode shift toward Transit First	Improvements to the public realm that support social and cultural connectivity, Facilitation of spatial connectivity	Little to No Impact	Little to No Impact

	Capi	ital Need Information		Equ	uity		E	conomic Vitali	ty	Enviror	nmental Stewa	ardship		Trust	
# NO	Program	Name	Equity	Accessibility	Safety	Inclusivity	Economic Vitality	Service Quality	Resiliency	Environmental Stewardship	Livability	Climate Action	Trust	Accountability	Transparency
CN-ST04	Streets	Bicycle Network State of Good Repair (Program)	Progress toward racial and social equity for historically marginalized communities	Improvements to		Little to No Impact	Active transportation mode share	Improvements to user experience and universal design for accessibility	Reliability and durability of capital assets	Little to No Impact	Promotion of Transit First	Mode shift toward Transit First	Improvements to the public realm that support social and cultural connectivity, Facilitation of spatial connectivity	Little to No Impact	Little to No Impact
CN-ST05	Streets	Pedestrian Safety	Progress toward racial and social equity for historically marginalized communities	Improvements to	Street safety Secondary: Transit system safety	Little to No Impact	Active transportation mode share Secondary: Curb productivity and parking occupancy and turnover	Improvements to user experience and universal design for accessibility	Reliability and durability of capital assets	Little to No Impact	Promotion of Transit First	Mode shift toward Transit First	Improvements to the public realm that support social and cultural connectivity, Facilitation of spatial connectivity	Little to No Impact	Little to No Impact
CN-ST06	Streets	Pedestrian Walkability and Neighborhood Enhancements	Progress toward racial and social equity for historically marginalized communities	Improvements to access for people with disabilities		Little to No Impact	Active transportation mode share	Improvements to user experience and universal design for accessibility	Reliability and durability of capital assets	Little to No Impact	Promotion of Transit First	Mode shift toward Transit First	Improvements to the public realm that support social and cultural connectivity Secondary Impact: Facilitation of spatial connectivity	Little to No Impact	Little to No Impact
CN-ST07	Streets	Traffic Calming	Progress toward racial and social equity for historically marginalized communities	Improvements to	Street safety Secondary: Transit system safety	Little to No Impact	Active transportation mode share Secondary: Curb productivity and parking occupancy and turnover	Improvements to user experience and universal design for accessibility	Reliability and durability of capital assets	Little to No Impact	Promotion of Transit First	Mode shift toward Transit First	Improvements to the public realm that support social and cultural connectivity Secondary Impact: Facilitation of spatial connectivity	Little to No Impact	Little to No Impact
CN-ST08	Streets	Commuter Shuttle Stop and Infrastructure Improvements	Little to No Impact	Improvements to access for people with disabilities	Street safety Secondary: Transit system safety	Little to No Impact	Active transportation mode share Secondary: Curb productivity and parking occupancy and turnover	Little to No Impact	Reliability and durability of capital assets	Little to No Impact	Promotion of Transit First	Mode shift toward Transit First	Improvements to the public realm that support social and cultural connectivity Secondary Impact: Facilitation of spatial connectivity		Little to No Impact

	Capi	ital Need Information		Equ	ıity		E	conomic Vitalit	ту	Enviror	nmental Stewa	ardship		Trust	
# NO	Program	Name	Equity	Accessibility	Safety	Inclusivity	Economic Vitality	Service Quality	Resiliency	Environmental Stewardship	Livability	Climate Action	Trust	Accountability	Transparency
CN-ST09	Streets	Scooter and Shared Mobility Infrastructure	Progress toward racial and social equity for historically marginalized communities	Improvements to access for people with disabilities	Street safety Secondary: Transit system safety		Active transportation mode share Secondary: Transit reliability and ridership, Curb productivity and parking occupancy and turnover	Little to No Impact	Reliability and durability of capital assets	Little to No Impact	Promotion of Transit First	Mode shift toward Transit First	Improvements to the public realm that support social and cultural connectivity Secondary Impact: Facilitation of spatial connectivity	Employee tools and workplace improvements that aid capital project delivery	Little to No Impact
CN-TA01	Taxi	Accessible Taxi Rebate Program	Progress toward racial and social equity for historically marginalized communities	Improvements to access for people with disabilities	Street safety	Little to No Impact	Taxi trips Secondary: Transit reliability and ridership	Improvements to user experience and universal design for accessibility, Improvements to transit delivery and performance	Little to No Impact	Little to No Impact	Promotion of Transit First	Mode shift toward Transit First, Electrification of the transportation system	Facilitation of spatial connectivity	Little to No Impact	Little to No Impact
CN-TA02	Тахі	Increase Taxi Stands	Progress toward racial and social equity for historically marginalized communities	Improvements to access for people with disabilities	Street safety	Little to No Impact	Taxi trips Secondary: Transit reliability and ridership, Curb productivity and parking occupancy and turnover	Improvements to user experience and universal design for accessibility Secondary Impact: Improvements to transit delivery and performance	Reliability and durability of capital assets	Little to No Impact	Promotion of Transit First	Mode shift toward Transit First	Facilitation of spatial connectivity Secondary Impact: Improvements to the public realm that support social and cultural connectivity	Little to No Impact	Little to No Impact
CN-TA03	Taxi	Taxi Clean Fuel and All Electric Rebate Program	Progress toward racial and social equity for historically marginalized communities	Improvements to access for people with disabilities	Street safety	Little to No Impact	Taxi trips	Little to No Impact	Little to No Impact	Little to No Impact	Promotion of Transit First	Electrification of the transportation system	Facilitation of spatial connectivity	Little to No Impact	Little to No Impact
CN-TA04	Taxi	Taxi and Regulated Mobility Management System	Progress toward racial and social equity for historically marginalized communities	Improvements to access for people with disabilities	Street safety	Little to No	Taxi trips Secondary: Active transportation mode share, Curb productivity and parking occupancy and turnover	Improvements to user experience and universal design for accessibility	Little to No Impact	Little to No Impact	Promotion of Transit First	Little to No Impact	Facilitation of spatial connectivity	Employee tools and workplace improvements that aid capital project delivery	Improvements to data tracking, performance monitoring, and decision-making
CN-TA05	Taxi	Taxi Safety Camera Management System	Progress toward racial and social equity for historically marginalized communities	Improvements to access for people	Transit system safety, Workplace safety, Security Secondary: Street safety	Little to No Impact	Taxi trips	Improvements to user experience and universal design for accessibility	Little to No Impact	Little to No Impact	Promotion of Transit First	Little to No Impact	Facilitation of spatial connectivity	Little to No Impact	Improvements to data tracking, performance monitoring, and decision-making

	Capit	al Need Information		Equ	ıity		E	conomic Vitalit	ТУ	Enviro	nmental Stewa	ardship		Trust	
# CN	Program	Name	Equity	Accessibility	Safety	Inclusivity	Economic Vitality	Service Quality	Resiliency	Environmental Stewardship	Livability	Climate Action	Trust	Accountability	Transparency
CN-TA06	Taxi	Paratransit Dispatch App	Progress toward racial and social equity for historically marginalized communities	Improvements to access for people with disabilities	Street safety, Transit system safety	Improvements to public outreach capabilities	Taxi trips Secondary: Transit reliability and ridership	Improvements to user experience and universal design for accessibility, Improvements to transit delivery and performance	Little to No Impact	Little to No Impact	Promotion of Transit First	Mode shift toward Transit First	Facilitation of spatial connectivity	Little to No Impact	Improvements to data tracking, performance monitoring, and decision-making
CN-SG01	Traffic Signals & Signs	Automated Photo Traffic Enforcement	Progress toward racial and social equity for historically marginalized communities	Little to No Impact	Street safety Secondary: Transit system safety	Little to No Impact	Little to No Impact	Improvements to user experience and universal design for accessibility	Reliability and durability of capital assets	Little to No Impact	Promotion of Transit First	Little to No Impact	Facilitation of spatial connectivity	Little to No Impact	Little to No Impact
CN-SG02		Signal Infrastructure State of Good Repair (Program)	Progress toward racial and social equity for historically marginalized communities	Improvements to access for people with disabilities	Street safety, Transit system safety	Little to No Impact	Transit reliability and ridership, Active transportation mode share	Improvements to user experience and universal design for accessibility	Reliability and durability of capital assets	Little to No Impact	Promotion of Transit First	Mode shift toward Transit First	Facilitation of spatial connectivity	Little to No Impact	Little to No Impact
CN-SG03	1	Sign Infrastructure State of Good Repair (Program)	Progress toward racial and social equity for historically marginalized communities	Improvements to access for people with disabilities	Street safety, Transit system safety	Little to No Impact	Active transportation mode share Secondary: Transit reliability and ridership	Improvements to user experience and universal design for accessibility	Reliability and durability of capital assets	Little to No Impact	Promotion of Transit First	Mode shift toward Transit First	Improvements to the public realm that support social and cultural connectivity, Facilitation of spatial connectivity	Little to No Impact	Little to No Impact
		Traffic Management State of Good Repair (Program)	Progress toward racial and social equity for historically marginalized communities	Improvements to access for people with disabilities	Street safety, Transit system safety	Little to No Impact	Active transportation mode share, Curb productivity and parking occupancy and turnover, Taxi trips Secondary: Transit reliability and ridership	user experience and universal design for accessibility	Reliability and durability of capital assets	Little to No Impact	Promotion of Transit First	Mode shift toward Transit First	Facilitation of spatial connectivity	Little to No Impact	Little to No Impact
	1	New Signals & Signs (Program)	Progress toward racial and social equity for historically marginalized communities	Improvements to access for people with disabilities	Street safety, Transit system safety	Little to No Impact	Active transportation mode share, Taxi trips Secondary: Transit reliability and ridership, Curb productivity and parking occupancy and turnover	Improvements to user experience and universal design for	Reliability and durability of capital assets	Little to No Impact	Promotion of Transit First	Mode shift toward Transit First	Facilitation of spatial connectivity	Little to No Impact	Little to No Impact

	Capital Need Information		Eqi	uity		E	conomic Vitali	ty	Enviror	nmental Stewa	ardship		Trust	
# NO	Program Name	Equity	Accessibility	Safety	Inclusivity	Economic Vitality	Service Quality	Resiliency	Environmental Stewardship	Livability	Climate Action	Trust	Accountability	Transparency
CN-SG06	SFgo (Program) SFgo (Program)	Progress toward racial and social equity for historically marginalized communities	Little to No	Transit system safety Secondary: Street safety, Security	Improvements to public outreach capabilities	transportation	Improvements to user experience and universal design for accessibility, Improvements to transit delivery and performance	Environmental resiliency, Reliability and durability of capital assets	Little to No Impact	Promotion of Transit First	Mode shift toward Transit First	Facilitation of spatial connectivity	Employee tools and workplace improvements that aid capital project delivery	Improvements to data tracking, performance monitoring, and decision-making
CN-SG07	Traffic Signals & Signs Replacement	Progress toward racial and social equity for historically marginalized communities	Improvements to access for people with disabilities		Little to No Impact	Transit reliability and ridership, Tax trips Secondary: Curb productivity and parking occupancy and turnover	and universal	Reliability and durability of capital assets	Little to No Impact	Promotion of Transit First	Mode shift toward Transit First	Facilitation of spatial connectivity	Little to No Impact	Little to No Impact
CN-TF01	Cable Car Infrastructure State of Good Repair (Program) A management of Good Repair (Program)	Little to No Impact	•	Transit system safety Secondary: Street safety, Workplace safety	•	Transit reliability and ridership	Improvements to user experience and universal design for accessibility, Improvements to transit delivery and performance	Reliability and durability of capital assets	Little to No Impact	Promotion of Transit First	Mode shift toward Transit First	Improvements to the public realm that support social and cultural connectivity, Facilitation of spatial connectivity	Little to No Impact	Little to No Impact
	Transit Fixed Guideway auri-f	Progress toward racial and social equity for historically marginalized communities	Improvements to access for people	Transit system safety Secondary: Street safety, Workplace safety	Little to No Impact	Transit reliability and ridership	Improvements to user experience and universal design for accessibility, Improvements to transit delivery and performance	Reliability and durability of capital assets	Little to No Impact	Promotion of Transit First	Mode shift toward Transit First	Facilitation of spatial connectivity Secondary Impact: Improvements to the public realm that support social and cultural connectivity	Little to No Impact	Little to No Impact
CN-TF03	Transit Fixed Guideway K & M-Lines	Progress toward racial and social equity for historically marginalized communities	Improvements to access for people with disabilities		Little to No Impact	Transit reliability and ridership	Improvements to user experience and universal design for accessibility, Improvements to transit delivery and performance	Reliability and durability of capital assets	Little to No Impact	Promotion of Transit First	Mode shift toward Transit First	Facilitation of spatial connectivity Secondary Impact: Improvements to the public realm that support social and cultural connectivity	Little to No Impact	Little to No Impact

	Сар	ital Need Information		Equ	uity		E	conomic Vitalit	ту	Enviror	mental Stewa	ardship		Trust	
# 20	Program	Name	Equity	Accessibility	Safety	Inclusivity	Economic Vitality	Service Quality	Resiliency	Environmental Stewardship	Livability	Climate Action	Trust	Accountability	Transparency
CN-TF04	Transit Fixed Guideway	N-Line Rail Replacement between Arguello/Carl and La Playa	Progress toward racial and social equity for historically marginalized communities	Improvements to access for people	Transit system safety Secondary: Street safety, Workplace safety		Transit reliability and ridership	Improvements to user experience and universal design for accessibility, Improvements to transit delivery and performance	Reliability and durability of capital assets	Little to No Impact	Promotion of Transit First	Mode shift toward Transit First	Facilitation of spatial connectivity Secondary Impact: Improvements to the public realm that support social and cultural connectivity	Little to No Impact	Little to No Impact
CN-TF05	Transit Fixed Guideway	Rail State of Good Repair (Program)	Progress toward racial and social equity for historically marginalized communities	Improvements to access for people with disabilities		Little to No Impact	Transit reliability and ridership	Improvements to user experience and universal design for accessibility, Improvements to transit delivery and performance	Reliability and durability of capital assets	Little to No Impact	Promotion of Transit First	Mode shift toward Transit First	Facilitation of spatial connectivity Secondary Impact: Improvements to the public realm that support social and cultural connectivity	Little to No Impact	Little to No Impact
CN-TF06	Transit Fixed Guideway	Muni Metro Station Enhancements	Progress toward racial and social equity for historically marginalized communities	Improvements to	Workplace safety Secondary: Transit system safety, Security	Improvements to public outreach capabilities	Transit reliability and ridership	Improvements to user experience and universal design for accessibility Secondary Impact: Improvements to transit delivery and performance	Reliability and durability of capital assets	Little to No Impact	Promotion of Transit First	Mode shift toward Transit First	Improvements to the public realm that support social and cultural connectivity, Facilitation of spatial connectivity	Little to No Impact	Little to No Impact
CN-TF07	Transit Fixed Guideway	Subway System State of Good Repair (SOGR)	Progress toward racial and social equity for historically marginalized communities	Improvements to access for people with disabilities	Transit system safety Secondary: Workplace safety	Little to No Impact	Transit reliability and ridership	Improvements to user experience and universal design for accessibility, Improvements to transit delivery and performance	Environmental resiliency, Reliability and durability of capital assets	Little to No Impact	Promotion of Transit First	Mode shift toward Transit First	Improvements to the public realm that support social and cultural connectivity, Facilitation of spatial connectivity	Employee tools and workplace improvements that aid capital project delivery	Little to No Impact
CN-TF08	Transit Fixed Guideway	Automatic Train Control System Wiring Replacement	Progress toward racial and social equity for historically marginalized communities	Improvements to access for people with disabilities	Transit system safety	Little to No Impact	Transit reliability and ridership	Improvements to user experience and universal design for accessibility, Improvements to transit delivery and performance	Reliability and durability of capital assets	Little to No Impact	Promotion of Transit First	Mode shift toward Transit First	Facilitation of spatial connectivity	Employee tools and workplace improvements that aid capital project delivery	Improvements to data tracking, performance monitoring, and decision-making

	Сар	ital Need Information		Equ	ıity		E	conomic Vitalit	у	Enviror	nmental Stewa	ardship		Trust	
# 140	Program	Name	Equity	Accessibility	Safety	Inclusivity	Economic Vitality	Service Quality	Resiliency	Environmental Stewardship	Livability	Climate Action	Trust	Accountability	Transparency
CN-TF09	Transit Fixed Guideway	Train Control System Upgrade	Progress toward racial and social equity for historically marginalized communities	Improvements to access for people with disabilities	Street safety, Transit system safety Secondary: Workplace safety	Improvements to public outreach capabilities	Transit reliability and ridership	Improvements to user experience and universal design for accessibility, Improvements to transit delivery and performance	Reliability and durability of capital assets	Little to No Impact	Promotion of Transit First	Mode shift toward Transit First	Facilitation of spatial connectivity	Impact	Improvements to data tracking, performance monitoring, and decision-making
CN-TF10	Transit Fixed Guideway	Overhead and Traction Power System Rehabilitation (Program)	Progress toward racial and social equity for historically marginalized communities	Improvements to access for people with disabilities		Little to No Impact	Transit reliability and ridership	Improvements to user experience and universal design for accessibility, Improvements to transit delivery and performance	Reliability and durability of capital assets	Little to No Impact	Promotion of Transit First	Electrification of the transportation system Secondary Impact: Mode shift toward Transit First	Facilitation of spatial connectivity	Little to No Impact	Little to No Impact
CN-TF11	Transit Fixed Guideway	Substation State of Good Repair	Progress toward racial and social equity for historically marginalized communities	Improvements to access for people with disabilities		Little to No Impact	Transit reliability and ridership	Improvements to transit delivery and performance Secondary Impact: Improvements to user experience and universal design for accessibility	Reliability and durability of capital assets	Little to No Impact	Promotion of Transit First	Electrification of the transportation system Secondary Impact: Mode shift toward Transit First	Facilitation of spatial connectivity	Employee tools and workplace improvements that aid capital project delivery	Little to No Impact
CN-TF12	Transit Fixed Guideway	Cameron Beach Reconstruction of trackwork including pull in and pull outs, and yard grading	Progress toward racial and social equity for historically marginalized communities	Improvements to access for people with disabilities	Transit system safety Secondary: Workplace safety	Little to No Impact	Transit reliability and ridership	Improvements to transit delivery and performance Secondary Impact: Improvements to user experience and universal design for accessibility	Reliability and durability of capital assets	Little to No Impact	Promotion of Transit First	Little to No Impact	Facilitation of spatial connectivity	Little to No Impact	Little to No Impact
CN-T001	Transit Optimization & Expansion	Rail Expansion	Progress toward racial and social equity for historically marginalized communities	Improvements to access for people with disabilities	·	Little to No Impact	Transit reliability and ridership Secondary: Active transportation mode share	Improvements to user experience and universal design for accessibility, Improvements to transit delivery and performance	Little to No Impact	Little to No Impact	Promotion of Transit First	Mode shift toward Transit First Secondary Impact: Electrification of the transportation system	Improvements to the public realm that support social and cultural connectivity, Facilitation of spatial connectivity	Little to No Impact	Little to No Impact

	Capital Need	I Information		Equ	uity		E	conomic Vitalit	у	Enviror	mental Stewa	ırdship		Trust	
#	Program	Name	Equity	Accessibility	Safety	Inclusivity	Economic Vitality	Service Quality	Resiliency	Environmental Stewardship	Livability	Climate Action	Trust	Accountability	Transparency
CN-T002	Transit Optimization & Expansion Better and the state of	rket Street	Progress toward racial and social equity for historically marginalized communities	Improvements to access for people with disabilities	Street safety, Transit system safety Secondary: Workplace safety	Little to No Impact	Transit reliability and ridership, Active transportation mode share, Taxi trips	Improvements to user experience and universal design for accessibility, Improvements to transit delivery and performance	Reliability and durability of capital assets	Little to No Impact	Promotion of Transit First	Mode shift toward Transit First	Improvements to the public realm that support social and cultural connectivity, Facilitation of spatial connectivity	Little to No Impact	Little to No Impact
CN-T003	Transit Optimization & Expansion A Expansion Historic Str	reet Car Expansion	Progress toward racial and social equity for historically marginalized communities	Improvements to access for people with disabilities	Street safety, Transit system safety	Little to No Impact	Transit reliability and ridership Secondary: Active transportation mode share	Improvements to user experience and universal design for accessibility, Improvements to transit delivery and performance	Little to No Impact	Little to No Impact	Promotion of Transit First	Mode shift toward Transit First Secondary Impact: Electrification of the transportation system	Improvements to the public realm that support social and cultural connectivity, Facilitation of spatial connectivity	Little to No Impact	Little to No Impact
CN-T004	1 1	levard Improvement	Progress toward racial and social equity for historically marginalized communities	Improvements to access for people with disabilities	Street safety, Transit system safety Secondary: Workplace safety	Little to No Impact	transportation mode share, Taxi trips	Improvements to user experience and universal design for accessibility, Improvements to transit delivery and performance	Reliability and durability of capital assets	Little to No Impact	Promotion of Transit First	Mode shift toward Transit First	Improvements to the public realm that support social and cultural connectivity, Facilitation of spatial connectivity	Little to No Impact	Little to No Impact
		vard Capital Projects	Progress toward racial and social equity for historically marginalized communities	Improvements to access for people with disabilities	Street safety, Transit system safety Secondary: Workplace safety	Little to No Impact	Transit reliability and ridership, Active transportation mode share Secondary: Curb productivity and parking occupancy and turnover	Improvements to user experience and universal design for accessibility, Improvements to transit delivery and performance	Reliability and durability of capital assets	Little to No Impact	Promotion of Transit First	Mode shift toward Transit First	Improvements to the public realm that support social and cultural connectivity, Facilitation of spatial connectivity	Little to No Impact	Little to No Impact
		Multimodal Facility	Progress toward racial and social equity for historically marginalized communities	Improvements to access for people	Transit system safety, Workplace safety Secondary: Street safety, Security	•	Transit reliability and ridership, Active transportation mode share, Curb productivity and parking occupancy and turnover, Taxi trips	Improvements to user experience and universal design for accessibility, Improvements to transit delivery and performance	Little to No Impact	Little to No Impact	Promotion of Transit First	Mode shift toward Transit First	Improvements to the public realm that support social and cultural connectivity, Facilitation of spatial connectivity	Little to No Impact	Little to No Impact

	Capit	al Need Information		Equ	uity		E	conomic Vitalit	ту	Enviror	nmental Stewa	ardship		Trust	
# CN	Program	Name	Equity	Accessibility	Safety	Inclusivity	Economic Vitality	Service Quality	Resiliency	Environmental Stewardship	Livability	Climate Action	Trust	Accountability	Transparency
CN-T011		Accessible Light Rail Stops (Program)	Progress toward racial and social equity for historically marginalized communities	Improvements to access for people with disabilities	Street safety, Transit system safety	Little to No Impact	Transit reliability and ridership, Active transportation mode share Secondary: Curb productivity and parking occupancy and turnover	Improvements to user experience and universal design for accessibility, Improvements to transit delivery and performance	Reliability and durability of capital assets	Little to No Impact	Promotion of Transit First	Mode shift toward Transit First	Improvements to the public realm that support social and cultural connectivity, Facilitation of spatial connectivity	Little to No Impact	Little to No Impact
		Accessible Stop Spot Improvement Program	Progress toward racial and social equity for historically marginalized communities	Improvements to access for people with disabilities	Street safety, Transit system safety	Improvements to public outreach capabilities	Transit reliability and ridership, Active transportation mode share Secondary: Curb productivity and parking occupancy and turnover	Improvements to user experience and universal design for accessibility, Improvements to transit delivery and performance	Reliability and durability of capital assets	Little to No Impact	Promotion of Transit First	Mode shift toward Transit First	Improvements to the public realm that support social and cultural connectivity, Facilitation of spatial connectivity	Little to No Impact	Little to No Impact
		Transit Stop Boarding Islands and Features (Program)	Progress toward racial and social equity for historically marginalized communities	Improvements to access for people with disabilities	Street safety, Transit system safety	Improvements to public outreach capabilities	and parking	Improvements to user experience and universal design for accessibility, Improvements to transit delivery and performance	Reliability and durability of capital assets	Little to No Impact	Promotion of Transit First	Mode shift toward Transit First	Improvements to the public realm that support social and cultural connectivity, Facilitation of spatial connectivity	Little to No Impact	Little to No Impact
		Raised or protected trackways on Muni Metro light rail surface lines	Progress toward racial and social equity for historically marginalized communities	Improvements to access for people with disabilities	Street safety, Transit system safety Secondary: Workplace safety	Little to No Impact	Transit reliability and ridership Secondary: Active transportation mode share	Improvements to user experience and universal design for accessibility, Improvements to transit delivery and performance	Reliability and durability of capital assets	Little to No Impact	Promotion of Transit First	Mode shift toward Transit First	Facilitation of spatial connectivity Secondary Impact: Improvements to the public realm that support social and cultural connectivity	Little to No Impact	Little to No Impact
		3-car trains in the Muni Metro Tunnel and on the N Judah	Progress toward racial and social equity for historically marginalized communities	Improvements to access for people with disabilities	Street safety, Transit system safety	Little to No Impact	Transit reliability and ridership	Improvements to user experience and universal design for accessibility, Improvements to transit delivery and performance	Reliability and durability of capital assets	Little to No Impact	Promotion of Transit First	Mode shift toward Transit First	Facilitation of spatial connectivity	Little to No Impact	Little to No Impact

	Capit	tal Need Information		Equ	uity		E	conomic Vitalit	ТУ	Enviror	nmental Stewa	ardship		Trust	
# CN	Program	Name	Equity	Accessibility	Safety	Inclusivity	Economic Vitality	Service Quality	Resiliency	Environmental Stewardship	Livability	Climate Action	Trust	Accountability	Transparency
CN-T016	Transit Optimization & Expansion	Muni Metro Subway Enhancements	Progress toward racial and social equity for historically marginalized communities	Improvements to access for people with disabilities	Transit system safety, Workplace safety	Little to No Impact	Transit reliability and ridership	Improvements to user experience and universal design for accessibility, Improvements to transit delivery and performance	Reliability and durability of capital assets	Little to No Impact	Promotion of Transit First	Mode shift toward Transit First	Facilitation of spatial connectivity Secondary Impact: Improvements to the public realm that support social and cultural connectivity	Little to No Impact	Improvements to data tracking, performance monitoring, and decision-making
		Muni Forward next generation and Five-minute Network	Progress toward racial and social equity for historically marginalized communities	Improvements to access for people with disabilities	Street safety, Transit system safety Secondary: Workplace safety	Little to No Impact	Transit reliability and ridership, Active transportation mode share Secondary: Curb productivity and parking occupancy and turnover	Improvements to user experience and universal design for accessibility, Improvements to transit delivery and performance	Reliability and durability of capital assets	Little to No Impact	Promotion of Transit First	Mode shift toward Transit First	Improvements to the public realm that support social and cultural connectivity, Facilitation of spatial connectivity	Little to No Impact	Little to No Impact
CN-TO18	Transit Optimization & Expansion	Transit Signal Priority	Progress toward racial and social equity for historically marginalized communities	Improvements to access for people with disabilities	Street safety, Transit system safety	Little to No Impact	Transit reliability and ridership Secondary: Active transportation mode share	Improvements to user experience and universal design for accessibility, Improvements to transit delivery and performance	Reliability and durability of capital assets	Little to No Impact	Promotion of Transit First	Mode shift toward Transit First	Facilitation of spatial connectivity	Little to No Impact	Improvements to data tracking, performance monitoring, and decision-making

Appendix

Inputs to the Capital Plan

ConnectSF

ConnectSF is a multi-agency collaboration process to build an effective, equitable and sustainable transportation system for the next 50 years. The ConnectSF Transit Strategy seeks to make the system work better with aggressive maintenance and restoration, deliver a five-minute network for reliable transit service City-wide, increase speed, reliability, and capacity for a modern rail system, and build rail where bus service is not sufficient to meet demand.

• SFMTA Strategic Plan

The SFMTA Strategic Plan establishes a consistent approach for how state, regional, and local policies are implemented in the city's transportation system. It focuses on the new vision and mission for the agency and the goals and objectives needed to achieve this vision. Specifically, the objectives in the Strategic Plan will guide the agency's planning efforts, the prioritization of Capital Programs and projects, and the development of the operating and capital budgets. Metrics in the SFMTA Strategic Plan are consistent with the criteria in the SFMTA Capital Plan.

• 2019 Bike Program Report

The 2019 SFMTA Bike Program Report outlines improvements to safety, comfort, and convenience for those choosing the get around by bike. The document summarizes what the agency plans to implement in the near-to-immediate future and states what is being done to measure and report future progress. It also provides a background on the policies and directives passed since 2013 that influence the agency's work today.

• 2017 SFMTA Facilities Framework

The 2017 SFMTA Facilities Framework identifies deficiencies and associated costs as a basis for budgeting and prioritizing improvements as well as assistance in identifying major space planning opportunities and ways to improve processes for facility planning and management.

• SFMTA State of Good Repair Report

The State of Good Repair Report provides an overview of the agency's rehabilitation and replacement needs and investments. It also outlines the agency's project prioritization, planning, and delivery practices related to maintaining a State of Good Repair and institutionalizing the practice of asset management.

Vision Zero Action Strategy

This Vision Zero Action Strategy lays out the strategic actions for city departments and agencies to reach the city's Vision Zero goal—ending traffic fatalities in San Francisco. The document reaffirms the city's long-term commitment to Vision Zero and expands beyond standard engineering, enforcement, and education actions to be clear about the broader policies and goals needed to achieve Vision Zero.

• Muni Forward Implementation Workbook

The Muni Forward Implementation Workbook lists the full details of every service change and transit priority project currently planned as part of Muni Forward.

• SFMTA Bus Fleet Management Plan

The SFMTA Bus Fleet Management Plan maps out a systematic approach to the ongoing management and planning for rehabilitation and replacement of the SFMTA's rubber tire fleet, as well as discuss the ridership and service growth anticipated in the City.

Relationship to Local and Regional Programs

The SFMTA Capital Plan is used to inform transportation funding priorities for the City and County of San Francisco, including the San Francisco Capital Plan, San Francisco Transportation Plan, and Plan Bay Area.

• The City and County of San Francisco's Capital Plan (FY 2020-2029)

The City and County of San Francisco develops a 10-Year Capital Plan on a biennial basis for all recommended investments to replace, repair, and improve the city's capital infrastructure and to restore healthy levels of investment in the City and County's aging infrastructure. These capital investments represent a practical and fiscally constrained set of improvement projects that address critical Capital Needs in all major City departments. As a City department, SFMTA's needs are included in this citywide Capital Plan.

• San Francisco Transportation Plan 2050 (SFTP)

The San Francisco Transportation Plan, prepared by the San Francisco County Transportation Authority, last adopted by the Transportation Authority Board in 2017, and soon to be updated by the Transportation Authority Board, is the blueprint for San Francisco's transportation system development and investment over the next 30 years. The SFTP brings all transportation modes, operators, and networks together, with a view to improving travel choices for all users. Through detailed analysis, interagency collaboration, and public input, the SFCTA evaluated ways to improve the transportation system with existing and potential new revenues. The SFTP recommends a diverse investment and expansion plan, as well as policy changes, which help generate revenues that fund a significant amount of SFMTA's Capital Needs. It also contains a SF Investment Vision that departs from business as usual and envisions how San Francisco could achieve more with potential bond measures and new sources of local revenue. SFTP will be updated as part of the Connect SF program.

• Plan Bay Area 2050

Last adopted as Plan Bay Area 2040 in 2017 by the Metropolitan Transportation Commission and the Association of Bay Area Governments and soon to be adopted for Plan Bay Area 2050, Plan Bay Area is the long-range integrated transportation and land-use/housing strategy through 2050 for the San Francisco Bay Area. A state-mandated document (to meet the requirement of SB 375 for Metropolitan Planning Organizations, including MTC, to prepare a Sustainable Communities Strategy), it integrates long-range transportation, land-use and housing plans that will support a growing economy, provide more housing and transportation choices and reduce transportation-related pollution in the nine-county San Francisco Bay Area. This roadmap is updated every four years to reflect changing conditions and new planning priorities and helps Bay Area cities and counties plan for transportation needs and adapt to the challenges of future population growth.

As the Congestion Management Agency (CMA) for San Francisco, the SFCTA assists the SFMTA and other local agencies in submitting investment needs to MTC during the Plan Bay Area Call for Projects. Inclusion in the financially constrained project list in Plan Bay Area is mandatory for all projects seeking state or federal funds or a federal action. Three project parameters are used to evaluate projects: project readiness, plan status, and supporting adopted goals. The Capital Plan and CIP are one way that the SFMTA satisfies these parameters. The SFCTA then develops recommendations for project and program priorities within MTC's target budget for the county in consultation with stakeholders. Once approved by the SFCTA Board, the list of recommended investment priorities is submitted to MTC for evaluation in Plan Bay Area. After MTC completes its detailed project evaluation, including environmental review, the final list is adopted by the MTC Commission.

Regional Transportation Measure

The SFMTA and the San Francisco County Transportation Authority are currently developing a potential new regional transportation revenue measure that would help fund regional and local projects across San Francisco and the Bay Area.

projects across san Francisco and the Bay Area.

Capital Need Cost Estimates Scopes

The Capital Plan covers the SFMTA's Capital Needs over the next 20 years based on what we currently know and can reasonably predict. We are providing additional information in the following appendix to show how the cost estimates were arrived at for the Capital Needs presented in the Capital Plan. Except where noted, the cost estimates were derived from the 2017 and 2019 Capital Plans with an escalation rate to 2020 dollars.

Capital Need #	Capital Need Name	Cost Information Methodology				
CN-CI01	State of Good Repair of Management Info Systems (MIS), Information Technology (IT), and Network Systems	Based on a prior assessment of total agency assets and used a Consumer Price Index (CPI) calculator to estimate the total need in 2019.				
CN-CI03	Disaster Recovery/Continuity plan	Based on approximate estimate of current technology costs.				
CN-CI06	Phase 2 Radio Project – platform consolidation	Estimate based on past similar work.				
CN-CI07	Customer Service Platform Project	Estimate based on past similar work.				
CN-CI08	Citation and Parking Permits Program	Estimate based on past similar work.				
CN-CI09	Trapeze Program	Estimate based on past similar work.				
CN-CI10	On-Premise SharePoint Upgrade	Estimate based on past similar work.				
CN-CI11	Digital Street Infrastructure Project	Estimate based on past similar work.				
CN-CI12	Project and Fund Management System Replacement	Estimate based on past similar work.				
CN-CI13	Network Infrastructure Replacement	Phase 1 (Consulting and Design review): \$500,000				
		 Phase 2 (Setup Core switches and validate design): \$1,000,000 				
CN CI14	Vida a Camara Dafrach	Phase 3 (Connect Remote) Fatiments based on most similar work				
CN-CI14 CN-CI15	Video Camera Refresh	Estimate based on past similar work. Estimate based on past similar work.				
CN-FC01	Cybersecurity Modernization SFMTA Facility Condition Assessment Campaign	Costs of the projects based on the information gathered in the Facilities Condition Assessment.				
CN-FC02	SFMTA Facility Fire Life Safety System Campaign	Estimate based on past similar work.				
CN-FC03	1201 Mason (Cable Car Barn) Rehabilitation	Based on needs identified by the agency's State of Good Repair database and staff assessment.				
CN-FC04	Operator Convenience Stations Renewal Campaign	Average cost of each Convenience Station (\$500,000), multiplied by 25 units needed.				
CN-FC05	601 25th Street (Muni Metro East) Expansion Project Phase I and Phase II	Based on estimate included in the 2017 Facilities Framework.				
CN-FC06	Real Property Acquisition for SFMTA Facilities	Based on estimate included in the 2017 Facilities Framework.				
CN-FC07	SFMTA Real Estate Capital (Joint-Use Development)	Estimate based on past similar work.				

	System Replacement	
CN-CI13	Network Infrastructure Replacement	• Phase 1 (Consulting and Design review): \$500,000
		 Phase 2 (Setup Core switches and validate design): \$1,000,000
		Phase 3 (Connect Remote)
CN-CI14	Video Camera Refresh	Estimate based on past similar work.
CN-CI15	Cybersecurity Modernization	Estimate based on past similar work.
CN-FC01	SFMTA Facility Condition Assessment Campaign	Costs of the projects based on the information gathered in the Facilities Condition Assessment.
CN-FC02	SFMTA Facility Fire Life Safety System Campaign	Estimate based on past similar work.
CN-FC03	1201 Mason (Cable Car Barn) Rehabilitation	Based on needs identified by the agency's State of Good Repair database and staff assessment.
CN-FC04	Operator Convenience Stations Renewal Campaign	Average cost of each Convenience Station (\$500,000), multiplied by 25 units needed.
CN-FC05	601 25th Street (Muni Metro East) Expansion Project Phase I and Phase II	Based on estimate included in the 2017 Facilities Framework.
CN-FC06	Real Property Acquisition for SFMTA Facilities	Based on estimate included in the 2017 Facilities Framework.
CN-FC07	SFMTA Real Estate Capital (Joint-Use Development)	Estimate based on past similar work.

Capital Need #	Capital Need Name	Cost Information Methodology
CN-FC08	2301 Stockton (Kirkland) Facility Modernization	Based on estimate included in the addendum to the 2017 Facilities Framework.
CN-FC09	2500 Mariposa (Potrero) Facility Modernization	Based on estimate included in the addendum to the 2017 Facilities Framework.
CN-FC10	949 Presidio (Presidio) Facility Modernization	Based on estimate included in the addendum to the 2017 Facilities Framework.
CN-FC11	1940 Harrison Street (Flynn) Facility Modernization	Based on the information included in the Facilities Condition Assessment plus approximately \$50,000,000 for the battery-electric bus upgrade.
CN-FC12	Rubber Tire Division Wash Rack Replacement (Sustainability - Water)	Based on estimate of similar work; approximate costs are \$10M per facility
CN-FC13	Enforcement Headquarters Construction at 1200 15th Street	Based on estimate included in the addendum to the 2017 Facilities Framework.
CN-FC14	Subway Station Rehabilitation Campaign	Based on needs identified by the agency's State of Good Repair database and staff assessment.
CN-FC15	Solar Panel Installation at Multiple SFMTA Facilities (Sustainability - Power)	Approximately \$20 per square foot for the base installation (No seismic upgrades required as part of additional weight loads on roof), plus and escalation of 5% per year for 20 years.
CN-FC16	1095 Indiana (Woods) Facility Modernization	Based on estimate of similar work and staff assessment of needs.
CN-FC17	SFMTA Facility Elevator Rehabilitation Program	Based on needs identified by the agency's State of Good Repair database and staff assessment.
CN-FC18	Muni Metro Station Escalator Rehabilitation Program	Based on needs identified by the agency's State of Good Repair database and staff assessment.
CN-FC19	Muni Metro Elevator Expansion	Estimate based on past similar work
CN-FC20	Paratransit Facility	Based on estimate from our partner service provider.
CN-FC21	1 South Van Ness (SFMTA Headquarters)	Based on a cost estimate from the San Francisco Department of Public Works to complete the scope of work to a city-owned building.
CN-FC22	eBus Facilities Conversion	The cost estimate based on the current costs of the eBus Pilot Program, plus a contingency:
		• \$100 million for each of the major facilities (Woods, Islais Creek, and Flynn)
		• \$50 million for Kirkland
		 \$350 million for electrical upgrades, trenching, off- site improvements and cost of internal operational changes.
CN-FC23	Interim Trolley Coach Facility	Based on a cost estimate from the San Francisco Department of Public Works to complete the scope of work.

^{*}Costs in this section were derived from the 2019 Capital Plan, estimates were escalated to 2020 dollars.

Capital Need #	Capital Need Name	Cost Information Methodology				
CN-FC24	Regulated Mobility Inspection Facility	Estimate based on past sim	ilar work.			
CN-FT01	Cable Car Vehicle Rehabilitation (Program)	Based on the staff assessments and updated service projections included in the 2018 Fleet Plan.				
CN-FT02	Historic Vehicle Rehabilitation (Program)	Includes expanded scope of Action Plan; based on the supdated service projections Plan.	taff assessment	ts and		
CN-FT03	Light Rail Vehicle Midlife Overhauls	Based on the projected mid cars, using the per-vehicle of		r the Siemens		
CN-FT04	Light Rail Vehicle Replacement (Program)	Based on costs from the LR	V4 procuremer	nt.		
CN-FT05	Light Rail Vehicle Fleet Expansion	Based on costs from the LR	V4 Phase II pro	curement.		
CN-FT06	Motor and Trolley Coach Midlife Overhaul (Program)	Based on the projected mid and motor coaches, using t		•		
CN-FT07	Motor Coach Replacement (Program)	Based on the per vehicle cost of the all battery-electric coaches.				
CN-FT08	Motor Coach Expansion (Program)	Based on costs from prior motor coach procurement.				
CN-FT09	Trolley Coach Replacement (Program)	Based on the per vehicle cost of the all battery-electric coaches.				
CN-FT10	Paratransit Fleet Replacement (Program)	Based on the projected cost of the planned paratransit fleet procurement.				
CN-FT11	Paratransit Fleet Expansion (Program)	Based on the projected cost of the planned paratransit fleet procurement.				
CN-FT12	Non-Revenue Vehicle Replacement (Program)	Based on the per vehicle cost, assuming the mandated transition to zero-emission vehicles.				
CN-FT13	Replacement of Other On-Board Equipment	Estimate based on past similar work.				
CN-PK01	Electric Vehicle Charging Stations	Estimate based on past sim	ilar work.			
CN-PK02	Implement Parking, Loading, Bicyclist, Pedestrian and Other Mobility Mode	Procurement Sensor Unit Date Cost	Number of Sensors	Cost		
	Movement and Stopping Detection	FY 2020 \$ 300	30,000	\$ 9,000,000		
	Technology	FY 2028 \$ 250	40,000	\$ 10,000,000		
		FY 2036 \$ 200	50,000	\$ 10,000,000		
			Total	\$ 29,000,000		
CN-PK03	Parking Facilities State of Good Repair (Program)	Based on a City and County Department of Public Work State of Good Repair analys completed through 2018, t	s estimate, usir sis. Adjusted to	ng SFMTA remove work		

Capital Need #	Capital Need Name	Cost Information Methodology				
CN-PK04	Parking Meters State of Good Repair (Program)	Procurement Year	2021 Unit price	2031 Unit Price	2041 Unit Price	
		Single Space Mechanisms	\$515	\$592	\$681	
		Housing	\$ -	\$ -	\$ -	
		Lock	\$125	\$144	\$165	
		Pay stations	\$6,600	\$7,590	\$8,729	
		Total SS	\$640	\$736	\$846	
		Total MS	\$6,600	\$7,590	\$8,729	
		SS procured	15,000	3,000	-	
		MS procured	2,418	4,080	4,560	
		Subtotal	\$25,558,800	\$33,175,200	\$39,801,960	
		Contingency	\$2,555,880	\$3,317,520	\$3,980,196	
		Sales tax	\$2,389,748	\$3,101,881	\$3,721,483	
		Total cost	\$30,504,428	\$39,594,601	\$47,503,639	
CN-PK05	Parking Access Revenue Control System	Estimate based on past similar work.				
CN-PK06	Parking Facility Structural and Seismic Upgrades	Estimate based on past similar work.				
CN-PK07	HDTV Monitoring Cameras for Off- Street Metered Parking Lots	Estimate based on past similar work.				
CN-SC01	Threat and Vulnerability Assessment (TVA) and Implementation	Cost estimate is based on similar consultant studies conducted by the City and County of San Francisco.				
CN-SC02	Incident Management Planning and	Equipment:		Approximate	cost:	
	Response	Radios (all SFMTA Divisions)		\$250,000		
		Satellite phones		\$10,000		
		СОР		\$125,000		
		Supplies (batteries; power packs, etc.)		\$50,000		
		Project Management \$150,000				
CN-SC03	Surveillance, Access Control, and Security System Enhancements	Estimate based on past similar work.				
CN-SC04	Technology In Transportation Emergency Management		\$20,475,000 0 for ongoing		imates. It then and overhaul	

Capital Need #	Capital Need Name	Cost Information Methodology
CN-SC05	Subway Tunnel Intrusion Detection and Deterrence Measures	Based on preliminary estimates from the Transit Maintenance of Way Team and the SFMTA Video Shop vendors. Estimates assume a useful life of 5 years for hardware and annual renewal of software packages to support the hardware. Cost estimates from vendor proposal for a 2-station pilot study, linearly extrapolated to 9 stations, plus in-house contract and project management and contingency.
CN-SC06	Market Street Natural Hazard Mitigation	Based on estimate of similar work; assumes cost sharing among pertinent departments such as SFMTA, Public Works, Public Utilities Commission, et. al.
CN-SC07	Subway Flooding Prevention, Preparedness, and Mitigation	Estimate of \$950,000 to complete a study, with anticipated project costs of: \$750,000 for preengineering, \$1,000,000 for design, \$3,000,000 for construction, and \$750,000 for project management. Cost estimate to be updated as more information on the extent of vulnerability is determined.
CN-SC08	Continuity of Operations	Based on estimate of similar facility setup costs. Cost estimate to be updated as more information on the location is determined.
CN-SC09	Traffic Signal Battery Backup System	Estimate based on past similar work.
CN-ST01	Bicycle and Shared Mobility Parking (Program)	Bike stations have a unit cost of \$1,000,000/station, bike lockers \$12,063/locker, bike racks \$1,000/rack. 10% contingency added.

Capital Need #	Capital Need Name	Cost Information Methodology
CN-ST02	Protected Bike Lane Network	\$4,000,000 per mile based on recent 7th St and 8th St protected lanes. Includes:
		• 4 transit boarding islands per mile at \$100,000 each
		• 2 signal modifications per mile at \$250,000 each
		• 2 new traffic signals per mile at \$1,000,000 each
		 Signing and striping \$600,000 per mile
		• 20 concrete barriers, islands, and pedestrian refuges per mile at \$30,000 each
		Estimated 180 miles of protected bike lanes

*Costs in this section were derived from the 2019 Capital Plan, estimates were escalated to 2020 dollars.

Capital Need #	Capital Need Name	Cost Information Methodology				
CN-ST03	Neighborway Network	\$1,675,000 per mile based on Wiggle Green Corridor cost estimates. Includes:				
		• 1 new traffic signals per mile as \$1,000,000 each				
		• 1 new RRFB per mile at \$200,000 each				
		• 4 concrete islands, diverters, and/or traffic circles per mile at \$30,000 each				
		• 8 speed humps per mile at \$10,000 each				
		• 4 curb extensions per mile at \$50,000 each				
		Signing and striping at \$75,000 per mile Estimated 135 miles of neighborways				
CN-ST04	Bicycle Network State of Good Repair	\$6,850,000 per year:				
	(Program)	• 300,000 sq. ft of epoxy green paint per year at \$6 per square foot (assumes useful life of 5 years)				
		 50,000 sq. ft of thermoplastic green paint per ye at \$16 per square foot (assumes useful life of 5 years) 				
		• 400k linear feet of thermoplastic striping per year a \$3 per linear foot (assumes useful life of 5 years)				
		• \$3M per year for routine upgrades and spot improvements to maintain facilities consistent with evolving industry best practices.				
		Counter maintenance \$60,000 per year				
CN-ST05	Pedestrian Safety	Estimated at \$480,000,000 in 2013 WalkFirst scenario for a 20-year investment, escalated at 4% annually and apportioned costs over 20 years				
CN-ST06	Pedestrian Walkability and Neighborhood Enhancements	Estimated at \$800,000,000 in 2013 WalkFirst scenario for a 20-year investment, escalated at 4% annually and apportioned costs over 20 years				
CN-ST07	Traffic Calming	This assumes current level of approximately \$3,000,000 annually spent on TC including application-based, schools, pro-active and NTIP programming. It escalates at 4%.				
CN-ST08	Commuter Shuttle Stop and Infrastructure Improvements	Estimate based on past similar work.				
CN-ST09	Scooter and Shared Mobility Infrastructure	Estimate based on past similar work.				

Capital Need #	Capital Need Name	Cost Information Methodology		
CN-TA01	Accessible Taxi Rebate Program	Based on the per unit cost of accessible conversion packages for 100 ramp medallions with a 3-year life cycle.		
CN-TA02	Increase Taxi Stands	Estimate of \$5,000 for the p new stand, and \$2,500 annu- thereafter.	lanning and installation of a ually to maintain each stand	
CN-TA03	Taxi Clean Fuel and All Electric Rebate Program	Based on past utilization of t	the program.	
CN-TA04	Taxi and Regulated Mobility Management System	Based on costs of devices and tracking and management, a and public facing web-based	as well as back-end internal	
CN-TA05	Taxi Safety Camera Management System	Based on estimate of similar devices into agency fleet sof management.	9	
CN-TA06	Paratransit Dispatch App	Based on approximate cost of promotion for the app.	of development, launch, and	
CN-SG01	Automated Photo Traffic Enforcement	Replacement of photo enfor approaches (\$300,000 per in option for an additional 10 a	ntersection), including an	
CN-SG02	Signal Infrastructure State of Good	Type of Signal Work	Cost	
	Repair (Program)	PCS Contract	\$ 80,000,000	
		PCS Contract	\$ 30,000,000	
		Signal Mod Contract	\$ 140,000,000	
		Corridor Contract	\$ 150,000,000	
		Corridor Contract	\$ 75,000,000	
		State of Good Repair Contract	\$ 300,000,000	
		State of Good Repair Contract	\$ 150,000,000	
		Install Conduits & Poles	\$ 80,000,000	
		12" Signal Visibility Upgrades	\$ 12,000,000	
		Sensys	\$ 6,000,000	
		BBS	\$ 30,000,000	
		APS	\$ 6,000,000	
		Controller Cabinets	\$ 5,000,000	

Capital Need #	Capital Need Name	Cost Information	n Method	ology	
CN-SG03	Sign Infrastructure State of Good	Work	Cost Deta	ails	Total Cost
	Repair (Program)	Graffiti Program	2000 sigr at \$200/s over 20 y	sign	\$ 8,000,000
		New Signs	2000 sigr at \$200/s over 20 y	sign	\$ 8,000,000
CN-SG04	Traffic Management State of Good Repair (Program)	Estimate of 12 cor \$30,000 per corri		year for	20 years, at
CN-SG05	New Signals & Signs (Program)		Estimate of installing a mix of 10 new signals and/or flashing beacons every other year and 1,500 new signs		
CN-SG06	SFgo (Program)	SFgo Infrastructu	ıre	Cost	
		Fiber Category To	otal	\$ 57	,900,000
		Network Catego	ry Total	\$ 74	,000,000
		TSP Category Tot	:al	\$ 74	,000,000
		VMS Category Total		\$ 13,000,000	
		CCTV Category Total		\$ 4,000,000	
		Other Category 1	otal	\$ 8	,900,000
CN-SG07	Transit Only Red Lane Replacement	Based on needs identified by the agency's State of Good Repair database and staff assessment.			
CN-TF01	Cable Car Infrastructure State of Good Repair (Program)	Estimate based on past similar work.			
CN-TF02	J-Line	Estimate based or	n past simil	ar work.	
CN-TF03	K & M-Lines	Based on the 2013 increase to 2019.	7 2-Year Pl	an with a	a 5% per year
CN-TF04	N-Line Rail Replacement between Arguello/Carl and La Playa	Based on the 2017 2-Year Plan with a 5% per year increase to 2019.			a 5% per year
CN-TF05	Rail State of Good Repair (Program)	Estimate based or	n past simil	ar work.	
CN-TF06	Muni Metro Station Enhancements	Based on estimate Way Team.	from the	SFMTA I	Maintenance of
CN-TF07	Subway System State of Good Repair (SOGR)	Estimate based or Subway contract p		ar work,	using Central
CN-TF08	Automatic Train Control System Wiring Replacement	Based on past ATCS Wiring Replacement project updated to include additional years in operation not accounted for plus soft costs.			
CN-TF09	Train Control System Upgrade	Estimate based on past similar work updated to reflect increased planning, design, and construction cost for facilities, supporting technology, and system integration.			
CN-TF10	Overhead and Traction Power System Rehabilitation (Program)	Based on the 201 increase to 2019.	7 2-Year Pl	an with a	a 5% per year

^{*}Costs in this section were derived from the 2019 Capital Plan, estimates were escalated to 2020 dollars.

Capital Need #	Capital Need Name	Cost Information Methodology
CN-TF11	Substation State of Good Repair	Based on the 2017 2-Year Plan with a 5% per year increase to 2019.
CN-TF12	Cameron Beach Reconstruction of trackwork including pull in and pull outs, and yard grading	Based on the 2017 2-Year Plan with a 5% per year increase to 2019.
CN-TO01	Rail Expansion	Estimate based on past similar work, including contingency. Full estimate is not available for the 2021 Capital Plan. Estimate will be updated after publication of the ConnectSF Transit Strategy.
CN-TO02	Better Market Street	Cost of the SFMTA elements of the scope of work: \$ 730,000,000 (Cost of whole project including elements from the Public Utilities Commission and the Department of Public Works: \$1,300,000,000).
CN-TO03	Historic Street Car Expansion	The F-Line extension would cost approximately \$80,000,000, and the E-Line track loop would cost approximately \$10,000,000, plus 6% escalation to 2019.
CN-TO04	Geary Boulevard Improvement Project	Estimate based on past similar work, including contingency.
CN-TO08	Muni Forward Capital Projects	Estimate based on past similar work, including contingency, for over 40 miles of improvements.
CN-TO09	Bayshore Multimodal Facility	Estimate based on past similar work, including contingency.
CN-TO11	Accessible Light Rail Stops (Program)	Estimate based on past similar work; 20 accessible light rail stops at approximately \$1,500,000 per stop, plus escalation.
CN-TO12	Accessible Stop Spot Improvement Program	Estimate based on past similar work.
CN-TO13	Transit Stop Boarding Islands and Features (Program)	Estimate based on past similar work.
CN-TO14	Raised or protected trackways on Muni Metro light rail surface lines	Estimate based on past similar work.
CN-TO15	3-car trains in the Muni Metro Tunnel and on the N Judah	Estimate based on past similar work.
CN-TO16	Muni Metro Subway Enhancements	Cost is based on recent experience with Muni Forward projects of a similar scale
CN-TO17	Muni Forward next generation and Five-minute Network	Estimate based on past similar work.
CN-TO18	Transit Signal Priority	Estimate based on past similar work.

^{*}Costs in this section were derived from the 2019 Capital Plan, estimates were escalated to 2020 dollars.

SFMTA Leadership

Board of Directors

Gwyneth Borden, Chair Amanda Eaken, Vice Chair Steve Hemminger, Director Fiona Hinze, Director Sharon Lai, Director Manny Yekutiel, Director

SFMTA Executive Team Jeffrey Tumlin, Director of Transportation

Jeffrey Tumlin, Director of Transportation
Kate Breen, Director of Government Affairs
Nadeem Tahir, Director of Central Subway
Siew-Chin Yeong, Director of Capital Programs and Construction
Deanna Desedas, Acting Director of Communications and Marketing
Jonathan Rewers, Acting Chief Financial Officer
Kimberly Ackerman, Chief People Officer
Tom Maguire, Director of Streets
Melvyn Henry, Director of System Safety
Kate Toran, Director of Taxis, Access, and Mobility
Julie Kirschbaum, Director of Transit



